ProLabs

SFPP-10G-DW45-ZR-I-C

Juniper Networks[®] SFPP-10G-DW45-ZR Compatible TAA 10GBase-DWDM 100GHz SFP+ Transceiver (SMF, 1541.35nm, 80km, LC, DOM, -40 to 85C)

Features:

- SFF-8432 and SFF-8472 Compliance
- Duplex LC Connector
- Temperature-stabilized EML transmitter and APD receiver
- Single-mode Fiber
- Industrial Temperature -40 to 85 Celsius
- Hot Pluggable
- Metal with Lower EMI
- Excellent ESD Protection
- RoHS Compliant and Lead Free



Applications:

- 10x Gigabit Ethernet over DWDM
- 8x/10x Fibre Channel
- Access, Metro and Enterprise

Product Description

This Juniper Networks[®] SFPP-10G-DW45-ZR-I compatible SFP+ transceiver provides 10GBase-DWDM throughput up to 80km over single-mode fiber (SMF) using a wavelength of 1541.35nm via an LC connector. It is guaranteed to be 100% compatible with the equivalent Juniper Networks[®] transceiver. This easy to install, hot swappable transceiver has been programmed, uniquely serialized and data-traffic and application tested to ensure that it will initialize and perform identically. Digital optical monitoring (DOM) support is also present to allow access to real-time operating parameters. This transceiver is Trade Agreements Act (TAA) compliant. We stand behind the quality of our products and proudly offer a limited lifetime warranty.

ProLabs's transceivers are RoHS compliant and lead-free.

TAA refers to the Trade Agreements Act (19 U.S.C. & 2501-2581), which is intended to foster fair and open international trade. TAA requires that the U.S. Government may acquire only "U.S. – made or designated country end products."



Rev. 061522

Regulatory Compliance

- ESD to the Electrical PINs: compatible with MIL-STD-883E Method 3015.4
- ESD to the LC Receptacle: compatible with IEC 61000-4-3
- EMI/EMC compatible with FCC Part 15 Subpart B Rules, EN55022:2010
- Laser Eye Safety compatible with FDA 21CFR, EN60950-1& EN (IEC) 60825-1,2
- RoHS compliant with EU RoHS 2.0 directive 2015/863/EU

Wavelength Guide (100GHz ITU-T Channel)

61 196.1 1528.77 60 196.0 1529.55 59 195.9 1530.33 58 195.8 1531.12 57 195.7 1531.90 56 195.6 1532.68 55 195.5 1533.47 54 195.4 1534.25 53 195.3 1535.82 51 195.1 1536.61 50 195.0 1537.40 64 194.9 1538.19 65 194.7 1539.77 66 194.5 1541.35 64 194.8 1538.98 67 194.7 1539.77 66 194.5 1541.35 64 194.4 1542.94 65 194.5 1541.35 64 194.3 1542.94 62 194.2 1543.73 64 194.0 1545.32 65 193.6 1546.92 77 19	ITU Channel #	Frequency (THZ)	Center Wavelength (nm)
59 195.9 1530.33 58 195.8 1531.12 57 195.7 1531.90 56 195.6 1532.68 55 195.5 1533.47 54 195.4 1534.25 53 195.2 1535.82 51 195.1 1536.61 50 195.0 1537.40 48 194.9 1538.19 48 194.9 1538.19 48 194.7 1539.77 46 194.6 1540.56 47 194.7 1539.77 46 194.4 1542.14 43 194.4 1542.14 43 194.2 1543.73 44 194.1 1545.32 39 193.9 1546.12 38 193.8 1546.92 37 193.7 1547.72 36 193.6 1548.51 35 193.4 1550.12 33 19	61	196.1	1528.77
58 195.8 1531.12 57 195.7 1531.90 56 195.6 1532.68 55 195.5 1533.47 54 1534.25 53 53 195.4 1534.25 53 195.2 1535.64 52 195.0 1537.40 49 194.9 1538.19 48 194.9 1538.98 47 194.7 1539.77 46 194.6 1540.56 47 194.7 1539.77 46 194.6 1540.56 47 194.7 1539.77 46 194.6 1540.56 47 194.4 1542.14 48 194.3 1542.94 42 194.2 1543.73 41 194.4 1542.14 43 194.9 1545.32 39 193.9 1546.12 38 193.8 1546.92 37 193.7	60	196.0	1529.55
57 195.7 1531.90 56 195.6 1532.68 55 195.5 1533.47 54 195.4 1536.425 53 195.3 1535.04 52 195.2 1535.82 51 195.1 1536.61 50 195.0 1537.40 49 194.9 1538.19 48 194.8 1533.98 47 194.7 1539.77 46 194.6 1540.56 45 194.5 1541.35 44 194.4 1542.14 43 194.3 1542.94 42 194.2 1543.73 41 194.1 1545.32 39 195.4 1545.32 39 195.6 1543.5 40 194.0 1545.32 39 195.6 1545.32 39 195.6 1545.32 36 193.6 1546.12 38 15	59	195.9	1530.33
56 195.6 1532.68 55 195.5 1533.47 54 195.4 1534.25 53 195.3 1535.04 52 195.2 1535.82 51 195.0 1537.40 49 1538.19 148 48 194.9 1538.19 48 194.7 1539.77 46 194.6 1540.56 45 194.5 1541.35 44 194.4 1542.14 43 194.3 1542.94 44 194.4 1542.94 42 194.2 1543.73 44 194.1 1542.94 42 194.2 1543.73 41 194.0 1545.32 39 193.9 1546.12 38 193.8 1546.92 37 193.7 1547.72 36 193.6 1549.32 34 193.4 1550.12 33 193.	58	195.8	1531.12
55 195.5 1533.47 54 195.4 1534.25 53 195.3 1535.04 52 195.2 1535.82 51 195.1 1536.61 50 195.0 1537.40 49 194.9 1538.19 48 194.8 1538.98 47 194.7 1539.77 46 194.6 1540.56 45 194.5 1541.35 44 194.4 1542.14 43 194.4 1542.14 44 194.4 1542.14 43 194.2 1543.73 44 194.1 1542.14 45 194.2 1543.73 46 194.0 1545.32 39 193.9 1546.12 38 193.8 1546.92 37 193.7 1547.72 36 193.6 1548.51 35 193.6 1549.32 34 19	57	195.7	1531.90
54 195.4 1534.25 53 195.3 1535.04 52 195.2 1535.82 51 195.1 1536.61 50 195.0 1537.40 49 194.9 1538.19 48 194.8 1538.98 47 194.7 1539.77 46 194.6 1540.35 44 194.4 1542.14 43 194.3 1542.14 44 194.4 1542.14 43 194.2 1543.73 41 194.2 1543.73 42 194.2 1543.51 40 194.0 1545.32 39 193.9 1546.12 38 193.8 1546.92 37 193.7 1547.72 36 193.6 1548.51 35 193.4 1550.12 33 193.3 1550.92 34 193.4 1550.12 35 19	56	195.6	1532.68
53 195.3 1535.04 52 195.2 1535.82 51 195.1 1536.61 50 195.0 1537.40 49 194.9 1538.19 48 194.8 1539.77 46 194.7 1539.77 46 194.6 1540.56 45 194.5 1541.35 44 194.4 1542.14 43 194.3 1542.94 42 194.2 1543.73 41 194.1 1544.53 40 194.0 1545.32 39 193.9 1546.12 38 193.8 1546.92 37 193.7 1547.72 36 193.6 1548.51 35 193.5 1549.32 34 193.4 1550.12 35 193.3 1550.92 34 193.4 1550.12 35 193.2 1551.72 31 19	55	195.5	1533.47
52195.21535.8251195.11536.6150195.01537.4049194.91538.1948194.81538.9847194.71539.7746194.61540.5645194.51541.3544194.41542.1443194.21543.7344194.21543.7345194.51543.7346194.31542.9447194.11544.5348194.31545.3239193.91546.1238193.81546.9237193.71547.7236193.61548.5135193.51549.3234193.41550.1233193.31550.9232193.11552.5230193.01553.33	54	195.4	1534.25
51195.11536.6150195.01537.4049194.91538.1948194.81538.9847194.71539.7746194.61540.5645194.51541.3544194.41542.1443194.21543.7341194.11544.5340194.01545.3239193.91546.1238193.61547.7236193.61548.5137193.71547.7236193.41550.1232193.21551.7231193.01553.33	53	195.3	1535.04
50195.01537.4049194.91538.1948194.81538.9847194.71539.7746194.61540.5645194.51541.3544194.41542.1443194.21542.9442194.11544.5340194.01545.3239193.91546.1238193.81546.9237193.71547.7236193.61548.5133193.41550.1234193.21551.7231193.01552.5230193.01553.33	52	195.2	1535.82
49194.91538.1948194.81538.9847194.71539.7746194.61540.5645194.51541.3544194.41542.1443194.21543.7341194.11544.5340194.01545.3239193.91546.1236193.61548.5135193.41549.234193.31550.9232193.01551.7230193.01553.33	51	195.1	1536.61
48194.81538.9847194.71539.7746194.61540.5645194.51541.3544194.41542.1443194.31542.9442194.21543.7341194.11544.5340193.91546.1238193.81546.9237193.71547.7236193.61548.5135193.41550.1234193.31550.9232193.11551.7231193.01553.33	50	195.0	1537.40
47194.71539.7746194.61540.5645194.51541.3544194.41542.1443194.31542.9442194.11543.7341194.01545.3239193.91546.1238193.81546.9237193.71547.7236193.51549.3237193.51549.3234193.41550.1233193.31550.9232193.11552.5230193.01553.33	49	194.9	1538.19
46194.61540.5645194.51541.3544194.41542.1443194.31542.9442194.21543.7341194.11544.5340194.01545.3239193.91546.1238193.81546.9237193.71547.7236193.61548.5135193.41550.1234193.41550.9232193.11552.5230193.01553.33	48	194.8	1538.98
45194.51541.3544194.41542.1443194.31542.9442194.21543.7341194.11544.5340194.01545.3239193.91546.1238193.81546.9237193.71547.7236193.61548.5135193.41550.1234193.31550.9232193.11552.5230193.01553.33	47	194.7	1539.77
44194.41542.1443194.31542.9442194.21543.7341194.11544.5340194.01545.3239193.91546.1238193.81546.9237193.71547.7236193.61548.5135193.41550.1234193.31550.9232193.11552.5230193.01553.33	46	194.6	1540.56
43194.31542.9442194.21543.7341194.11544.5340194.01545.3239193.91546.1238193.81546.9237193.71547.7236193.61548.5135193.41550.1234193.31550.9232193.11551.7230193.01553.33	45	194.5	1541.35
42194.21543.7341194.11544.5340194.01545.3239193.91546.1238193.81546.9237193.71547.7236193.61548.5135193.41550.1234193.31550.9232193.11552.5230193.01553.33	44	194.4	1542.14
41194.11544.5340194.01545.3239193.91546.1238193.81546.9237193.71547.7236193.61548.5135193.51549.3234193.41550.1233193.21551.7231193.11552.5230193.01553.33	43	194.3	1542.94
40194.01545.3239193.91546.1238193.81546.9237193.71547.7236193.61548.5135193.51549.3234193.41550.1233193.21550.9232193.11552.5230193.01553.33	42	194.2	1543.73
39193.91546.1238193.81546.9237193.71547.7236193.61548.5135193.51549.3234193.41550.1232193.21551.7231193.11552.5230193.01553.33	41	194.1	1544.53
38193.81546.9237193.71547.7236193.61548.5135193.51549.3234193.41550.1233193.21550.9232193.21551.7231193.11552.5230193.01553.33	40	194.0	1545.32
37193.71547.7236193.61548.5135193.51549.3234193.41550.1233193.31550.9232193.21551.7231193.11552.5230193.01553.33	39	193.9	1546.12
36193.61548.5135193.51549.3234193.41550.1233193.31550.9232193.21551.7231193.11552.5230193.01553.33	38	193.8	1546.92
35193.51549.3234193.41550.1233193.31550.9232193.21551.7231193.11552.5230193.01553.33	37	193.7	1547.72
34193.41550.1233193.31550.9232193.21551.7231193.11552.5230193.01553.33	36	193.6	1548.51
33 193.3 1550.92 32 193.2 1551.72 31 193.1 1552.52 30 193.0 1553.33	35	193.5	1549.32
32 193.2 1551.72 31 193.1 1552.52 30 193.0 1553.33	34	193.4	1550.12
31 193.1 1552.52 30 193.0 1553.33	33	193.3	1550.92
30 193.0 1553.33	32	193.2	1551.72
	31	193.1	1552.52
29 192.9 1554.13	30	193.0	1553.33
	29	192.9	1554.13

28	192.8	1554.94
27	192.7	1555.75
26	192.6	1556.55
25	192.5	1557.36
24	192.4	1558.17
23	192.3	1558.98
22	192.2	1559.79
21	192.1	1560.61
20	192.0	1561.42
19	191.9	1562.23
18	191.8	1563.05
17	191.7	1563.86

Absolute Maximum Ratings

Parameter	Symbol	Min.	Тур.	Max.	Unit	Notes
Maximum Supply Voltage	Vcc	0.5		4.0	V	
Storage Temperature	Tstg	-40		+85	°C	1
Operating Case Temperature	Тс	-40		+85	°C	
Data Rate	BR	1.2	10.3125	11.3	Gbps	2
Bit Error Rate	BER			10-12		
Supply Current	lcc		450	500	mA	3

Notes:

- 1. Ambient temperature.
- 2. IEEE 802.3ae.
- 3. For electrical power interface.

Electrical Characteristics Vcc=3.4 to 3.46V, Tc

Parameter	Symbol	Min.	Тур.	Max.	Unit	Notes		
Input Voltage	Vcc	3.14	3.3	3.46	V			
Power Consumption	P _D			1.5	W			
Transmitter	Transmitter							
Differential Input Impedance	ZIN		100		Ω			
Differential Data Input Swing	VIN,pp	300		850	mV			
Transmit Enable voltage	V _D	2		Vcc	V			
Transmit Enable voltage	V _{EN}	VeeT		VeeT + 0.8	V			

Receiver						
Differential Data Output Swing	VOUT_pp	300		850	mV	
Data Output Rise/Fall Time (20%-80%)	Tr/Tf	28			ps	
LOS Asserted	LOSA	2		Host_Vcc	V	
LOS De-Asserted	LOSD	VeeR		VeeR+ 0.5	V	

Notes:

1. For electrical power interface.

Optical Characteristics

Parameter	Symbol	Min	Тур.	Max	Unit	Notes	
Transmitter							
Optical Power	PTX	0		4	dBm	1	
Optical Wavelength	λ	λ-0.1	λ	λ+0.1	nm	2	
Extinction Ratio	ER	9			dB		
Spectral Width (-20dB)	Δλ			0.6	nm		
Side Mode Suppression Ratio	SMSR	30			dB		
Relative Intensity Noise	RIN			-128	dB/Hz		
Transmitter Dispersion Penalty	TDP			3.2	dB		
Launch Power of OFF Transmitter	Poff			-30	dBm	1	
Receiver							
Optical Center Wavelength	λc	1260		1620	nm		
Average Receive Power	P _{RX}	-24		-7	dBm		
Receiver Sensitivity @ 10.3 GBps	PX_SEN			-24	dBm	3	
Receiver Reflectance	TR _{RX}			-27	dB		
LOS Assert	LOSA	-35			dB		
LOS De-assert	LOSD			-27	dB		
LOS Hysteresis	LOSH	0.5			dB		

Notes:

- 1. Average.
- 2. λ = specified ITU Grid wavelength.
- 3. Measured with PRBS 2^{31} -1 test mode, BER<10⁻¹².

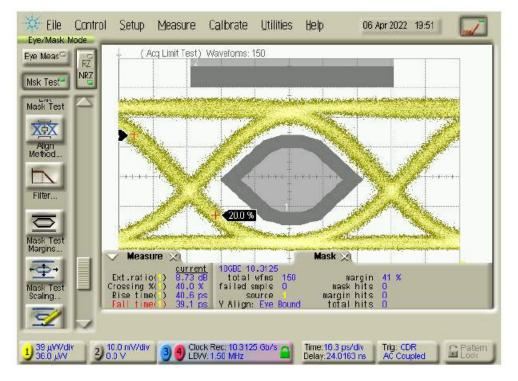
Pin Descriptions

Pin	Symbol	Name/Descriptions	Ref.
1	VeeT	Transmitter Ground (Common with Receiver Ground).	1
2	TX_Fault	Transmitter Fault.	
3	TX_Disable	Transmitter Disable. Laser output disabled on "high" or "open."	2
4	SDA	2-Wire Serial Interface Data.	3
5	SCL	2-Wire Serial Interface Clock.	3
6	MOD_ABS	Module Absent. Grounded within the module.	3
7	RSO	Rate Select 0. Not used.	
8	LOS	Loss of Signal indication. "Logic 0" indicates normal operation.	4
9	RS1	Rate Select 1. Not used.	1
10	VeeR	Receiver Ground (Common with Transmitter Ground).	1
11	VeeR	Receiver Ground (Common with Transmitter Ground).	1
12	RD-	Receiver Inverted Data out. AC Coupled.	
13	RD+	Receiver Non-inverted DATA out. AC Coupled.	
14	VeeR	Receiver Ground (Common with Transmitter Ground).	1
15	VccR	Receiver Power Supply.	
16	VccT	Transmitter Power Supply.	
17	VeeT	Transmitter Ground (Common with Receiver Ground).	1
18	TD+	Transmitter Non-Inverted Data In. AC Coupled.	
19	TD-	Transmitter Inverted Data In. AC Coupled.	
20	VeeT	Transmitter Ground (Common with Receiver Ground).	1

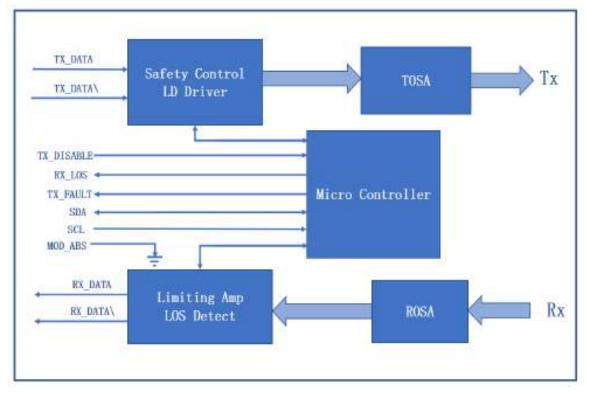
Notes:

- 1. Circuit ground is isolated form chassis ground.
- 2. Disable TDIS>2Vor open. Enable TDIS<0.8V.
- 3. Should be pulled up with $4.7k\Omega$ -10K Ω on host board to a voltage between 2V and 3.46V.
- 4. LOS is open collector output.

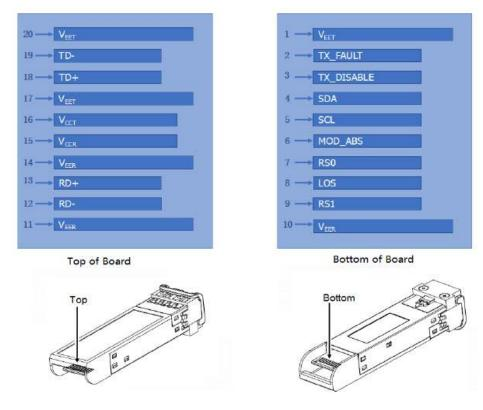
Typical eye Diagram



Block Diagram



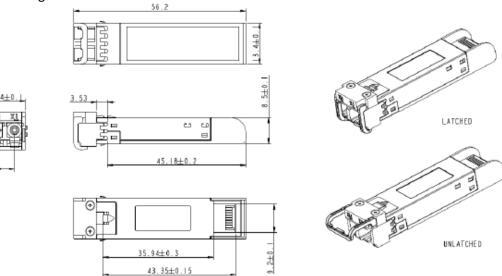
Electrical Pad Layout



Mechanical Specifications

Module Weight: 16.5g Dust Cap Weight: 0.95g

6.2



All Dimensions are ±0.2mm unless otherwise specified

About ProLabs

Our experience comes as standard; for over 15 years ProLabs has delivered optical connectivity solutions that give our customers freedom and choice through our ability to provide seamless interoperability. At the heart of our company is the ability to provide state-of-the-art optical transport and connectivity solutions that are compatible with over 90 optical switching and transport platforms.

Complete Portfolio of Network Solutions

ProLabs is focused on innovations in optical transport and connectivity. The combination of our knowledge of optics and networking equipment enables ProLabs to be your single source for optical transport and connectivity solutions from 100Mb to 400G while providing innovative solutions that increase network efficiency. We provide the optical connectivity expertise that is compatible with and enhances your switching and transport equipment.

Trusted Partner

Customer service is our number one value. ProLabs has invested in people, labs and manufacturing capacity to ensure that you get immediate answers to your questions and compatible product when needed. With Engineering and Manufacturing offices in the U.K. and U.S. augmented by field offices throughout the U.S., U.K. and Asia, ProLabs is able to be our customers best advocate 24 hours a day.

Contact Information ProLabs US Email: sales@prolabs.com Telephone: 952-852-0252

ProLabs UK

Email: salessupport@prolabs.com Telephone: +44 1285 719 600