


SEIKO EPSON CORPORATION



Specifications (characteristics)

Item	Symbol	Specifications	Conditions / Remarks
Output frequency range	fo 80.000 MHz to 200.000 MHz		Please contact us about available frequencies.
Supply voltage Vcc		3.3 V ±0.165 V	
Storage temperature T_		-55 °C to +125 °C	Storage as single product.
Operating temperature T_us		G: -40 to +85°C, J: -20 to +70°C, K: 0 to +70°C	
Frequency tolerance $f_{tol} = \pm 50 \times 10^{-6}$ Max.		Includes frequency aging (20 years)	
Current consumption Icc 60 mA Max.		50Ω	
Absolute pull range *1	APR	H: ±100 × 10 ⁻⁶ Min., G: ±50 × 10 ⁻⁶ Min.	Vc= 1.65 V ± 1.50 V
Input resistance	Rin	100 kΩ Min.	DC level
Frequency change polarity	—	Positive slope	Vc= 0.15 to 3.15 V
Symmetry	SYM	45 % to 55 %	Vcc= 1.3V, Vc= 1/2Vcc
Output voltage	Vон	Vcc-1.1 V Min.	
Oulput voltage	Vol	Vcc-1.5 V Max.	
Output load condition (ECL)	ad condition (ECL) L_ECL 50Ω Terminated to Vcc-2.0V		Terminated to Vcc-2.0V
	VIH	70 % Vcc Min.	
Input voltage	VIL	30 % Vcc Max.	
Rise time / Fall time	tr / tr	1.0 ns Max. between 20% and 80% of (V _{OH} -	
Start-up time	ime t_str 10 ms Max. Time at minimum supply voltage to be		Time at minimum supply voltage to be 0 s
Frequency aging	quency aging f_aging This is included frequency tolerance +25 °C, Vcc=3.3 V, 20 years		+25 °C, Vcc=3.3 V, 20 years

*1 Absolute pull range = Frequency control range - Frequency tolerance

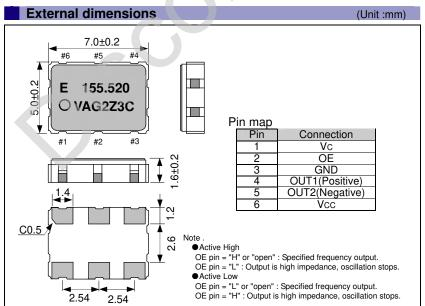
Please keep Vc pin open or ground while powering up Vcc.

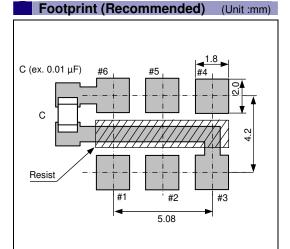
Product Name (Standard form) <u>VG-4512 CA</u> - <u>155.520000</u> - <u>G G C T</u> ① ② ③ ④⑤⑦

①Model ②Package type ③Frequency(MHz) ④Operating temperature ⑤Absolute pull range ⑥Supply voltage (C: 3.3V Typ.) ⑦OE function

④Operating temperature		⑤Absolute pull range	
G	-40 to +85°C	Н	±100 × 10 ⁻⁶ Min.
J	-20 to +70°C	G	±50 × 10 ⁻⁶ Min.
Κ	0 to +70°C		

]	⑦OE function				
	Т	Active High			
	L	Active Low			





To maintain stable operation, provide a $0.01 \mu F$ to $0.1 \mu F$ by-pass capacitor at a location as near as possible to the power source terminal of the crystal product (between Vcc - GND).

PROMOTION OF ENVIRONMENTAL MANAGEMENT SYSTEM CONFORMING TO INTERNATIONAL STANDARDS

At Seiko Epson, all environmental initiatives operate under the Plan-Do-Check-Action (PDCA) cycle designed to achieve continuous improvements. The environmental management system (EMS) operates under the ISO 14001 environmental management standard.

All of our major manufacturing and non-manufacturing sites, in Japan and overseas, completed the acquisition of ISO 14001 certification.

WORKING FOR HIGH QUALITY

In order provide high quality and reliable products and services than meet customer needs,

Seiko Epson made early efforts towards obtaining ISO9000 series certification and has acquired ISO9001 for all business establishments in Japan and abroad. We have also acquired ISO/TS 16949 certification that is requested strongly by major automotive manufacturers as standard.

Explanation of the mark that are using it for the catalog

ISO 14000 is an international standard for environmental management that was established by the International Standards Organization in 1996 against the background of growing concern regarding global warming, destruction of the ozone layer, and global deforestation.

ISO/TS16949 is the international standard that added the sector-specific supplemental requirements for automotive industry based on ISO9001.

Pb	► Pb free.
RoHS	 Complies with EU RoHS directive. *About the products without the Pb-free mark. Contains Pb in products exempted by EU RoHS directive. (Contains Pb in sealing glass, high melting temperature type solder or other.)
For Automotive	► Designed for automotive applications such as Car Multimedia, Body Electronics, Remote Keyless Entry etc.
Automotive Nafety	► Designed for automotive applications related to driving safety (Engine Control Unit, Air Bag, ESC etc).

Notice

- This material is subject to change without notice.
- Any part of this material may not be reproduced or duplicated in any form or any means without the written permission of Seiko Epson.
 The information about applied circuitry, software, usage, etc. written in this material is intended for reference only. Seiko Epson does not assume any liability for the occurrence of infringing on any patent or copyright of a third party. This material does not authorize the licensing for any patent or intellectual copyrights.
- When exporting the products or technology described in this material, you should comply with the applicable export control laws and regulations and follow the procedures required by such laws and regulations.
- You are requested not to use the products (and any technical information furnished, if any) for the development and/or manufacture of
 weapon of mass destruction or for other military purposes. You are also requested that you would not make the products available to
 any third party who may use the products for such prohibited purposes.
- These products are intended for general use in electronic equipment. When using them in specific applications that require extremely high reliability, such as the applications stated below, you must obtain permission from Seiko Epson in advance.
 / Space equipment (artificial satellites, rockets, etc.) / Transportation vehicles and related (automobiles, aircraft, trains, vessels, etc.) / Medical instruments to sustain life / Submarine transmitters / Power stations and related / Fire work equipment
 - vessels, etc.) / Medical instruments to sustain life / Submarine transmitters / Power stations and related / Fire work equipmen and security equipment / traffic control equipment / and others requiring equivalent reliability.
- All brands or product names mentioned herein are trademarks and/or registered trademarks of their respective.