



Surface Mount Attenuator 10 Watts, 30dB



Features:

- RoHS Compliant
- 10 Watts
- Low Cost
- DC 6.0GHz
- AIN Ceramic
- Non-Nichrome Resistive Element
- Low VSWR
- 100% Tested

Outline Drawing:

Description:

The XRA10AA30SES is a high performance Aluminum Nitride (AIN) chip attenuator intended as a cost competitive alternative to Beryllium Oxide (BeO). It is designed particularly for LTE and 5G wireless communication frequency bands. The high power handling makes the part ideal for inter-stage matching, directional couplers, and for use in isolators. The attenuator is also RoHS compliant!

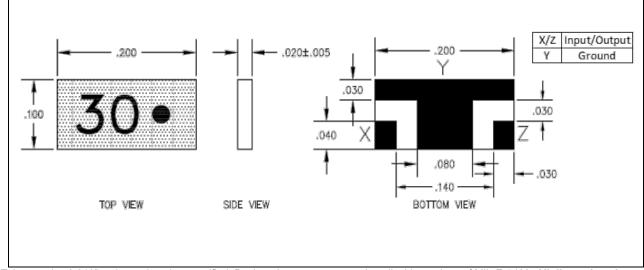
General Specifications:

Resistive Element	Thick film	
Substrate	AIN Ceramic	
Terminal Finish	Matte Tin over Nickel Barrier	
Operating Temperature	-55 to +150°C (see de rating chart)	

Electrical Specifications:

Attenuation Value:	30dB ± 1 .5 dB	DC – 5.0 GHz	
	30dB ± 2.0 dB	5.0 – 6.0 GHz	
Power:	10 Watts		
Frequency Range:	DC – 6.0GHz		
Input Return Loss:	20dB DC - 5.0GHz		
	18dB 5.0 – 6.0GHz		

Specification based on unit properly installed using suggested mounting instructions and a 50 ohm nominal impedance. **Specifications subject to change.**



Tolerance is ± 0.010 ", unless otherwise specified. Designed to meet or exceed applicable portions of MIL-E-5400. All dimensions in inches.



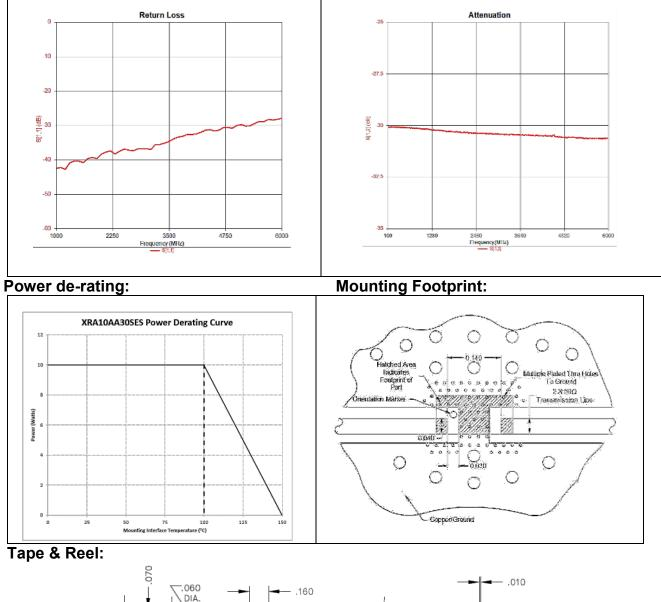
FOLLOW US f in **a** D O #TTM #TTMTECH #INSPIRINGINNOVATION

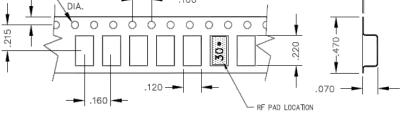
Inspiring Innovation





Typical Performance:





USER DIRECTION OF FEED \longrightarrow

Contact us: rf&s_support@ttm.com

WWW.TTM.COM



Inspiring Innovation