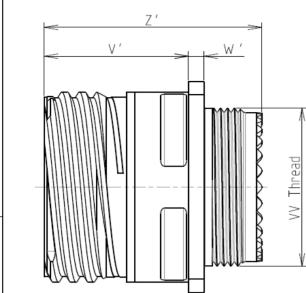
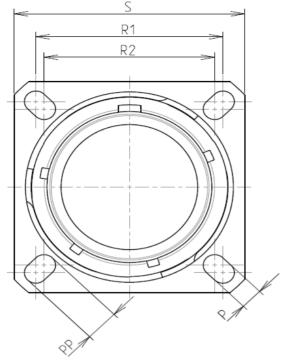

т	<u>م</u>	г	п	0







## CHARACTERISTICS

4

ω

 $\sim$ 

\_

I G	т (т		0	Φ	A
Z'	S R1 R2 C C C C C C C C C C C C C C C C C C			SE EXAMPLE	4
CHARACTERISTICS -Standard : Based on MIL-DTL-38999 Series III	Keying Shown as example Connector dimension Dim Nominal	]			
-Shell Material : Composite -Shell Plating : Nickel -Insulator : Thermoplastic -Contacts : Copper Alloy	P         3.25±0.2           PP         4.93±0.2           R1         23.01           R2         20.62           S         28.6±0.3           V'         19.5+1.4/-0		due to a use of the Products the Specifications issued by eithe	r any non-conformity or damage s which does not comply with er of the Parties or by a third party ndation, technical notice.)	y
-Seals & Grommet : Silicon Elastomer -Contact Plating : Gold over copper Alloy 0.8μm minimum -Durability : 500 Mating cycles	W'         2.1/3.65           Z'         32 Max           VV THREAD         M18x1-6g			Untry Jurisdiction & Contr FR Not Listed	2
-Delivered with Souriau contacts and Accessories -Temperature Range <u>-</u> -65°C to +200°C			PN: 8D013	3M08HD	
-Salt Spray : 2000 hours		A 15-10-2016 ISS DATE Designed By:	5 First Release Latest modification - by Date:	CUSTOMER	MOD N°
		TITLE		site Receptacle 8D serie	
BASIC SERIES:     8D     0     -     13     M       SHELL TYPE     : Square Flange Receptacle	08 H D	SCALE - NA	General lines Tolerances ±		
CONTACT TYPE : Standard Crimp Contact SHELL SIZE : 13	ORIEN CONTACT TYPE : PIN (150	ITATION : D O0 Matings)	WWW.SOURIAL	J.COM it must	ument is the property of SOURIAU not be reproduced or cated without permission
PLATING : M = Nickel	CONTACT LAY	DUT : 13-08		AU DRG N° M08HD-C	SHEET 1/2
H G	F	D	C	В	A

	<u>_</u>	۵	н Г	m		0
		Contact Layout				Panel Cutout
4	-×	$ \begin{pmatrix} & & & & \\ & & & & \\ & & & \\ & & & & \\ & & & & \\ & & & & \\ & & & & \\ & & & & \\ & & & & \\ & & & & \\ & & & & \\ & & & & \\ & & & & \\ & & & & \\ & & & & \\ & & & & \\ & & & & \\ & & & & \\ & & & &$			٨	SQUARE FLANGE RECEPTACLE (TYPE 0) REAR MOUNTING
	Com posi II A B CC D D E F G G H	Uion D         X-axis (mm)         Y-axis (mm)           A         +.065 (1.65)         +.157 (3.99)           B         +.170 (4.32)         +.000 (0.00)           C         +.120 (3.05)        120 (3.05)           D         .000 (0.00)        170 (4.32)           E        120 (3.05)        120 (3.05)           F        170 (4.32)         +.000 (0.00)           S        065 (1.65)         +.157 (3.99)			<u>~</u>	
ى ك		nter of Size Service Contact Supersedes Intacts contacts rating location 8 8 20 I All MS20051-8				Dim ØA ØAA R1 ØT
						SOURIAU shall not be liable for any due to a use of the Products whi the Specifications issued by either of (professional recommendati
22						PN: 8D013N
					A 15-10-20 ISS DATE Designed By:	16 First Release
_					TITLE SCALE NA	General linear Tolerances:
					SOURIA	U WWW.SOURIAU.C
			-	- 1	FORMAT A3	SOURIAU 8D013M0
	Н	G	F	E	D	C

