
series_l, type_s2




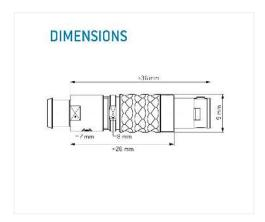
General information

Part number	S20L0C-P07LCC0-560S
Termination	solder
Size	0
Locking principle	push
Coding	0_key
Cable Diameter	cable_mini_56
Cable outlet	bend_relief









Contact insert description

Number of contacts	7
Contact type	sockets
Contact diameter	05mm
Insulator material	peek
Wire cross section	28_awg
Termination	solder
Termination diameter	04mm

reverse_gender_on_request

Technical information

Max. creepage and air clearance distance	07 __ mm	08 _{mm}
Nominal current single contact	04 <u>.</u> a	iec_60512_5_2
Nominal current insert	2,6 A	vde_0298_4
Test voltage	09_kv_ac	sae_13441
safety_text		

Mechanical and environmental data

Degree of protection*	ip50
Operating temperature	40_120_c
Mating cycles	5000

 $mated_unmated$

Material and surface treatments

Housing	m_chrome
Contact	cu_alloy_gold

\$20L0C-P07LCC0-560S series <u>I</u>, type <u>s</u>2 230727 1/2

safety_text_2 ul_text illustrative_text

\$20L0C-P07LCC0-560S series_I, type_s2 2/2