

#### SIAMEZE


TE Internal #: 1601046-1

Magnet Wire Terminals, Wire-to-Wire, Lead Wire Size 22 – 18 AWG, Lead Wire Size .3 – .8 mm², .16 – 1.02 mm Magnet Wire, SIAMEZE

View on TE.com >



Terminals & Splices > Magnet Wire Terminals



Magnet Wire Terminal Type: Wire-to-Wire

Compatible Insulation Diameter (Max): 2.9 mm [ .115 in ]

Compatible Insulation Diameter Range: 2.9 mm [ .115 in ]

Lead Wire Size: .3 – .8 mm²

### **Features**

### **Product Type Features**

Compatible With Discrete Wire Type	Magnet Wire & Lead Wire
Contact Features	
Magnet Wire Terminal Type	Wire-to-Wire
Terminal Plating Material	Unplated
Terminal Orientation	Straight
Termination Features	
Termination Method to Wire & Cable	Insulation Displacement (IDC)
Mechanical Attachment	
Mating Retention Type	Barbs
Dimensions	
Terminal Height	3.17 mm[.125 in]
Compatible Insulation Diameter (Max)	2.9 mm[.115 in]
Compatible Insulation Diameter Range	2.9 mm[.115 in]
Lead Wire Size	$.38 \text{ mm}^2$
Magnet Wire Size	.16 – 1.02 mm



Stock Thickness (Magnet Wire Side)	.51 mm[.02 in]
Product Length	7.62 mm[.3 in]
Usage Conditions	
Insulation Option	Uninsulated
Operating Temperature Range	-40 - 175 °C[-40 - 347 °F]
Operation/Application	
Compatible With Wire Base Material	Copper
Packaging Features	
Packaging Quantity	50000
Packaging Method	Reel
Other	
Terminals & Splices Comment	Lead wire may be stranded, solid or bonded with 105° C PVC insulation. Contact TE when using lead wires with other types of insulation., Magnet wire 30 AWG or smaller also requires a wrap post per P/N 1601447, Recommended Pocket P /N 1601433, Recommended Pocket P/N 1601440

## **Product Compliance**

For compliance documentation, visit the product page on TE.com>

EU RoHS Directive 2011/65/EU	Compliant
EU ELV Directive 2000/53/EC	Compliant
China RoHS 2 Directive MIIT Order No 32, 2016	No Restricted Materials Above Threshold
EU REACH Regulation (EC) No. 1907/2006	Current ECHA Candidate List: JUNE 2023 (235) Candidate List Declared Against: JAN 2023 (233) Does not contain REACH SVHC
Halogen Content	Low Halogen - Br, Cl, F, I < 900 ppm per homogenous material. Also BFR/CFR/PVC Free
Solder Process Capability	Not applicable for solder process capability

Product Compliance Disclaimer

This information is provided based on reasonable inquiry of our suppliers and represents our current actual knowledge based on the information they provided. This information is subject to change. The part numbers that TE has identified as EU RoHS compliant have a maximum concentration of 0.1% by weight in homogenous materials for lead, hexavalent



chromium, mercury, PBB, PBDE, DBP, BBP, DEHP, DIBP, and 0.01% for cadmium, or qualify for an exemption to these limits as defined in the Annexes of Directive 2011/65/EU (RoHS2). Finished electrical and electronic equipment products will be CE marked as required by Directive 2011/65/EU. Components may not be CE marked. Additionally, the part numbers that TE has identified as EU ELV compliant have a maximum concentration of 0.1% by weight in homogenous materials for lead, hexavalent chromium, and mercury, and 0.01% for cadmium, or qualify for an exemption to these limits as defined in the Annexes of Directive 2000/53/EC (ELV). Regarding the REACH Regulation, the information TE provides on SVHC in articles for this part number is based on the latest European Chemicals Agency (ECHA) 'Guidance on requirements for substances in articles' posted at this URL: https://echa.europa.eu/guidance-documents/guidance-on-reach

# Compatible Parts







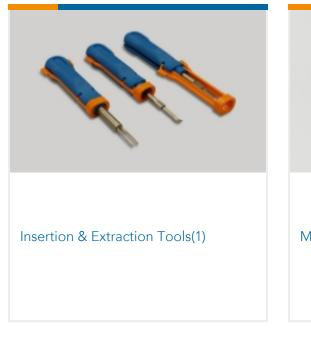








# Also in the Series | SIAMEZE



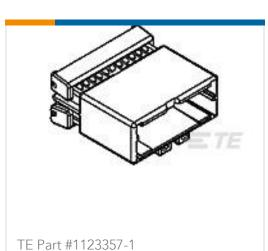


Customers Also Bought





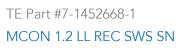




040-3 MLC CAP HSG ASSY 20P









TE Part #1-2232892-9 9P MONOPLUG 2.5



TE Part #2324201-8 HSG,REC,FREE HANGING,GWT, DUALROW,EP2.5





250 PL MKII REC. 18-14AWG PTBR

TE Part #2331088-2 250 PL MII HSG. REC. 13MM2P BLACK

### **Documents**

### **Product Drawings**

131-101-000=WIRE2WIRE,STD,SMZ

English

131-101-000=WIRE2WIRE,STD,SMZ

English

#### **CAD Files**

**Customer View Model** 

ENG\_CVM\_CVM\_1601046-1\_H.2d\_dxf.zip

English

3D PDF

3D

**Customer View Model** 

ENG\_CVM\_CVM\_1601046-1\_H.3d\_igs.zip

English

**Customer View Model** 

ENG\_CVM\_CVM\_1601046-1\_H.3d\_stp.zip

English

By downloading the CAD file I accept and agree to the **Terms and Conditions** of use.



Datasheets & Catalog Pages

Magnet Wire Terminals & Splices

English

1-1773702-7 \_IDC\_Magnet\_Wire

English

**Product Specifications** 

**Application Specification** 

English

Product Environmental Compliance

TE Material Declaration

English

**Agency Approvals** 

**UL Report** 

English