
Green Crosshair Laser Module Fan Angle 60° Uniform Line

VLM-520-58-60°Series



The newly developed crosshairs lens come with various fan angles and they produce high quality uniform crosshairs laser lines in a robust stainless housing. These crosshairs laser modules provide target aid in alignment and position task. Ideal for machine vision, patient alignment, CNC milling, chassis alignment, quality control, textile industry and printing industry. They are available at 10cm, 20cm, 40cm and 90 cm focus length, red & green wavelength and Class 1M and Class 2M laser class to cover within 1 meter range marking task. For customized focus length, wavelength and laser power output, please contact us.

FEATURES:

- Built with high precision glass crosshair lens and glass laser collimating lens.
- Fan Angle: 60°
- Focus range: 10cm, 20cm, 40cm, 90cm, customized focus length are available by request.
- Customized focus within 1 meter available please direct contact us.
- Two laser power output level: LPO Class 1M laser product

LPT - Class 2M laser product

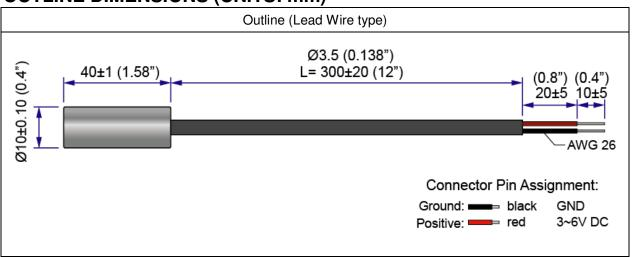
- Dimensions: Ø10 x 40 mm (Ø0.39" x 1.575")
- Wavelength: 515~530 nm
- 3~6 VDC operation.
- Connection type : Lead wire
- Laser crosshairs demonstration: https://www.youtube.com/watch?v=eSyVa9-9kYM

APPLICATIONS: ideal for

- Machine vision.
- Patient alignment.
- CNC milling.
- Chassis alignment.
- Quality control.
- Textile industry.
- Printing industry.

VLM-520-58-60°Series

OUTLINE DIMENSIONS (UNITS: mm)



SPECIFICATIONS

	Part Number	VLM-520-58 LPO-D60-			0- VLM-520-58 LPT-D60-				
	r art Number	F10	F20	F40	F90	F10	F20	F40	F90
1	Focus length	10 cm	20 cm	40 cm	90 cm	10 cm	20 cm	40 cm	90 cm
2	Fan angle / Laser line length		60° / L	.ength	of Lase	er Line	as TA l	BLE A	
3	Laser line width				AS TA	BLE B			
4	Recommended working range				AS TA	BLE B			
5	Dimensions		Ø1	10 x 40	mm (Ø	ð0.39"	x 1.57	5")	
6	Weight				17:	±1g			
7	Operating voltage (Vop)				3~6	VDC			
8	Operating current (lop)	Le	ess thar	ո 80m <i>A</i>	١	Le	ss than	180m	A
9	Optical power*	Le	ss thar	10mV	V	Le	ss thar	1 30m V	V
10	Laser power output**	Les	s than	0.39m	W	Le	ess tha	n 1mW	1
11	Laser class		Class	1M			Class	2M	
12	Wavelength (λp)				515~5	30nm			
13	Collimating lens / Line generating lens			Asp	herical	glass	lens		
14	Output aperture				8n	nm			
15	Beam shape				Cross	shairs			
16	Laser line accuracy			4	0"(±1m	m@5N	Л)		
17	Operating temp. range***			-	-20°C -	~+60°C			
18	Storage temp. range			-	-20°C ^	~+85°C			
19	Housing material			(Stainle	ss stee	el		
20	Potential of housing				Insul	ated			

USA

VLM-520-58-60°Series

21	Electrostatic discharge (ESD)	30KV
22	Moisture sensitivity level (MSL)	Level 1 - acc to JEDEC J-STD-020E.
23	Wire type	2464 2-WIRE CABLE 26 AWG
24	Cable length	330±30mm
25	Mean time to failure (MTTF) 25°C	Above 10000 hrs
26	International Protection Marking	IP67
27	Application	Precision fine crosshairs for Machine vision,
21	Application	CNC and Medical
28	Suggestion work distance	0~1.2 meters / 0~4 feet

- * Optical power is total power output measured at the aperture of the laser.
- ** According to FDA 1040.10 & IEC 60825-1 regulations, laser power output is measured by 7mm aperture stop from a 10 cm distance of the laser.
- *** Operation temperature means within this temperature range, the laser spot/line will not be affected to change the spot size/line width. It can still work over this range, but the laser spot size or laser line width will be larger.

SAFETY LABEL

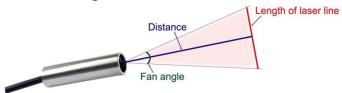
LPO:

LPT:

CLASS I LASER PRODUCT



TABLE A: Laser Line Length Table:



Length of laser line:

Distance	10 cm	20 cm	40 cm	100 cm
Fan angle	(4 inch)	(8 inch)	(16 inch)	(40 inch)
10°	1.75cm	3.5 cm	7 cm	17.5 cm
	(0.6")	(1.4")	(2.8")	(6")
15°	2.6 cm	5.2 cm	10.5 cm	26.3 cm
	(1")	(2")	(4")	(10")
20°	3.5 cm	7 cm	14 cm	35 cm
	(1.4")	(2.8")	(5.6")	(14")
30°	5.3 cm	10.7 cm	21 cm	53.5 cm
	(2")	(4")	(8")	(20")
60°	11.5 cm	23 cm	46 cm	115.5 cm
	(4½")	(9")	(18")	(45")
110°	28.6 cm	57.1 cm	114.2 cm	285.6 cm
	(11¼")	(23")	(46")	(112½")

VLM-520-58-60°Series




TABLE B: Recommended working range:

Focus at 10 cm:

Working range: 0 - 19cm(0-7.5")

Best at: 5.5 - 15cm(2.2"- 6")

Laser Line Width <1mm
Laser Line Width <2mm

Laser	Recommended Working Range(cm)							
Fan Angle		5	10	15	20	25		
10°		5-	9 -	15 -	19			
15°	0-	4	1 - 15		-21.5			
20°	0-		6 -	17	-21			
30°	0-	4	- 15		-21			
60°	0-		5.5 - 1	.5 -:	19			
110°	0-		4 - 16.	5		-25		

Focus at 40 cm:

Working range: 2 - 80cm(0.8"- 31.5")

Best at: 17 - 62cm(6.7"- 24.4")

Laser Line Width <1mm
Laser Line Width <2mm

Laser	Recommended Working Range(cm)							
Fan Angle	15	30 45	60	75				
10°	6-	21 - 63	1	-81				
15°	2-	17 - 58		-77				
20°	3-	13 - 53	-7	71				
30°	3-	18 - 58		-75.5				
60°	2-	17 - 62		-80				
110°	0-	12 - 55		-74				

Focus at 20 cm:

Working range: 0 - 33.5cm(0- 13.2")

Best at: 11 - 26cm(4.3"- 10.2")

Laser Line Width <1mm
Laser Line Width <2mm

Laser		Recommended Working Range(cm)						
Fan Angle		10	20	30	40	50		
10°	5-	8 -	24	-33				
15°	5-	1	4 - 24	-33				
20°	5-	9 -	23	-33				
30°	0-	12	2 - 25	-32				
60°	0-	11	- 26	-33.5				
110°	6	5.5- 12	- 22 -2	28				

Focus at 90 cm:

Working range: 22.5 - 120cm(9"- 47.2")

Best at: 61 - 98cm(24"- 38.6")

Laser Line Width <1mm

				Laser Lii	ne Width <
Laser Fan Angle		mmende		-	
ran Angle	40	60	80	100	120
10°	36-		55 -	119	-125
15°	34-	(53 - 94		-124
20°	32-	55	- 92		-120
30°	25-		66 -	108	-126.5
60°	22.5-	(51 - 98		-120
110°	26-	5	5 - 10	4	-130

Laser Line Width <1mm Laser Line Width <2mm

Headquarter

QUARTON INC.

Tel: 886-2-2648-5656 Fax: 886-2-2648-5522 contact@quarton.com www.quarton.com USA

QUARTON USA INC.

Cell: 210-837-3485 contact@quarton.com www.quarton.com

Optional Accessories

Quarton offers mounts, power supply boards, battery pack and USB cable switch to help you running as quickly as possible. For more information, please visit www.quarton.com, <a href="https://


QLM-1125 - Laser Module Mount/Holder for diameter 6mm to 12.5mm, it's an ideal choose for mounted onto optical tables.

Feature:

- 4 directions adjustable.
- Can be mounted onto the optical table with screws (Screws not included).
- Engraved scale for precision adjustable.



LMPS-MP1 - Multi-function Laser Module Power Supply Board. Four input: USB, micro USB, DC Power Jack(5.5 x 2.1), and terminal block. Two channel output: 7 VDC 500mA and 5 VDC 1A. Three switches-toggle switch, remote switch and TTL signal.




Feature:

- Allow four kinds of power input: USB, micro USB, DC Power Jack(5.5x2.1) and terminal block.
- Two Channel output: 7 VDC 500mA and 5 VDC 1A.
- Built-in three switches: toggle switch, terminal block remote switch and TTL signal switch by on-board connect point.
- 7 VDC output work for all Quarton Laser Modules with 7-12 V operation Voltage (Vop).
- 5 VDC output work for all Quarton Laser Modules with 3-6 V operation Voltage (Vop).
- Three LED indicators: Input power indicator, 7V output indicator and 5V output indicator.

USA

Optional Accessories



LMPS-MP2 - DC converter, In: 9-36V, Out: 5V 1A.



LMPS-mUSB1 - Laser Module Power Supply Board, Input: micro USB, Output: 5 VDC 500mA.

Feature:

- Micro USB connector power input.
- Output 5 VDC 500mA with alligator clips.
- For all Quarton Laser Modules that require 3-6V operation Voltage.



LMPS-DC1 - Laser Module Power Supply Board, Input: DC Power Jack(5.5 x 2.1), Output: 5 VDC 500mA.

Feature:

- DC Power Jack(5.5 x 2.1) power input.
- Output 5 VDC 500mA with alligator clips.
- For all Quarton Laser Modules that require 3-6V operation voltage.

Optional Accessories



CLM-BP4N3 - Battery pack (4* AA batteries)

*** AA Batteries are **NOT** included in package.

Feature:

USB Output Voltage: 5 VDC.

Color: Black.



CLM-USBSW - USB Cable Switch.

Feature:

Length: 28cm.

Color: Black.



CLM-UM3M - USB to micro USB Cable.

Feature:

Length: 3 meters.

Color: Black.