TE Internal #: 1612963-4

DC Jack Connectors, Board-to-Board, 10 Position, .079 in [2 mm]

Centerline, Receptacle, 30 VDC, Vertical, Printed Circuit Board,

Power & Signal

View on TE.com >



Connectors > PCB Connectors > Battery Connectors & Holders > DC Jack Connectors











Connector System: Board-to-Board

Number of Positions: 10

Centerline (Pitch): 2 mm [ .079 in ]

Connector & Housing Type: Receptacle

Operating Voltage: 30 VDC

### **Features**

#### **Product Type Features**

Product Type Features	
Connector System	Board-to-Board
Connector & Housing Type	Receptacle
Connector & Contact Terminates To	Printed Circuit Board
Configuration Features	
Number of Positions	10
PCB Mount Orientation	Vertical
Electrical Characteristics	
Operating Voltage	30 VDC
Contact Features	
Contact Current Rating (Max)	6 A, 8 A
Mechanical Attachment	
PCB Mount Retention	Without

**Board Mount** 

Connector Mounting Type



Centerline (Pitch)	2 mm[.079 in]
Usage Conditions	
Operating Temperature Range	-20 - 80 °C[-4 - 176 °F]
Operation/Application	
Circuit Application	Power & Signal
Packaging Features	
Packaging Method	Box & Tray

## **Product Compliance**

For compliance documentation, visit the product page on TE.com>

EU RoHS Directive 2011/65/EU	Compliant
EU ELV Directive 2000/53/EC	Compliant
China RoHS 2 Directive MIIT Order No 32, 2016	No Restricted Materials Above Threshold
EU REACH Regulation (EC) No. 1907/2006	Current ECHA Candidate List: JUNE 2023 (235) Candidate List Declared Against: JUNE 2023 (235) Does not contain REACH SVHC
Halogen Content	Not Low Halogen - contains Br or Cl > 900 ppm.
Solder Process Capability	Wave solder capable to 265°C

#### Product Compliance Disclaimer

This information is provided based on reasonable inquiry of our suppliers and represents our current actual knowledge based on the information they provided. This information is subject to change. The part numbers that TE has identified as EU RoHS compliant have a maximum concentration of 0.1% by weight in homogenous materials for lead, hexavalent chromium, mercury, PBB, PBDE, DBP, BBP, DEHP, DIBP, and 0.01% for cadmium, or qualify for an exemption to these limits as defined in the Annexes of Directive 2011/65/EU (RoHS2). Finished electrical and electronic equipment products will be CE marked as required by Directive 2011/65/EU. Components may not be CE marked. Additionally, the part numbers that TE has identified as EU ELV compliant have a maximum concentration of 0.1% by weight in homogenous materials for lead, hexavalent chromium, and mercury, and 0.01% for cadmium, or qualify for an exemption to these limits as defined in the Annexes of Directive 2000/53/EC (ELV). Regarding the REACH Regulation, the information TE provides on SVHC in articles for this part number is based on the latest European Chemicals Agency (ECHA) 'Guidance on requirements for substances in articles' posted at this URL: https://echa.europa.eu/guidance-documents/guidance-on-reach

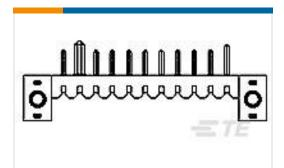
# **Compatible Parts**







2MM PITCH BATTERY REC. ASSY 10



TE Part # 1939524-1
PACKING PLUG ASSY 2MM PITCH
BATT CONN RV





TE Part # 1717840-1
2MM PITCH BATTERY PLUG
ASSEMBLY 2 LONG P



TE Part # 1717840-2 2MM BATTERY PLUG ASSY 2 LONG PIN W/NUT



TE Part # 1827501-1 2mm PITCH BATTERY PLUG ASSY 10POS.



TE Part # 1827622-2 2mm pitch Battery Rec. Assy 10Pos.



# Customers Also Bought




TE Part #2-2176231-7 3522 120R 1% 3W



TE Part #2199230-3 M.2 0.5PITCH 4.2H KEY B 15U" AU




TE Part #5499345-9 AMP-LATCH UNIVERSAL HEADERS



TE Part #640445-3 03P MTA156 HDR ASSY FL/STR SN



TE Part #640445-8 08P MTA156 HDR ASSY FL/STR SN



TE Part #640445-2 02P MTA156 HDR ASSY FL/STR SN









#### **Documents**

### **Product Drawings**

2MM PITCH BATTERY REC. ASSY 10P, L=5

English

#### **CAD Files**

**Customer View Model** 

ENG\_CVM\_CVM\_1612963-4\_C.2d\_dxf.zip

English

3D PDF

3D

**Customer View Model** 

ENG\_CVM\_CVM\_1612963-4\_C.3d\_igs.zip

English

**Customer View Model** 

ENG\_CVM\_CVM\_1612963-4\_C.3d\_stp.zip

English

By downloading the CAD file I accept and agree to the **Terms and Conditions** of use.

## Datasheets & Catalog Pages

POWER\_CONNECTORS\_CATALOG\_SEC09\_LAPTOPS\_PORTABLES

English

2\_PIECE\_POWER\_CONNECTORS\_qrg\_4-1773458-1

English

## **Product Specifications**

**Product Specification** 

English

**Product Specification** 

Japanese