3VA5111-6GC41-0AA0

Data sheet



circuit breaker 3VA5 UL frame 125 breaking capacity class H 65kA @ 480V 4-pole, line protection TM230, FTAM, In=110A overload protection Ir=110A fixed short-circuit protection Ii=5...10 x In N conductor protection 100% without connection

Model	
product brand name	SENTRON
product designation	Molded-case circuit breaker
product designation / according to UL file	HEAS
Product version	System protection
design of the load switch / acc. to UL 489 / Heating, Air Conditioning, and Refrigeration circuit breaker (HACR Type)	Yes
design of the overcurrent release	TM230
protection function of the overcurrent release	LI
number of poles	4
General technical data	
Tension assignée d'isolement Ui	800 V
Max. rated operational voltage Ue with AC 50/60Hz	690 V
Max. rated operational voltage Ue with DC	600 V
power loss [W] / maximum	25.4 W
Active power loss / for rated value of the current / at AC / in hot operating state / per pole	8.47 W
mechanical service life (switching cycles) / typical	15 000
Electrical endurance (switching cycles) / at AC-1 / at 380/415 V 50/60 Hz	8 000
Electrical endurance (switching cycles) / at AC-1 / at 690 V 50/60 Hz	4 000
electrical endurance (switching cycles) / at 480 V	8 000
electrical endurance (switching cycles) / at 600 V	4 000
Neutral conductors / upgradeable/retrofittable	No
ground-fault monitoring version	Without
product function	
 communication function 	No
 other measurement function 	No
Current	
marking / acc. to UL 489 / 100%-rated breaker	No
Max. rated operational current of the frame size	125 A
Courant permanent assigné lu	110 A
operational current	
• at 40 °C	110 A
● at 45 °C	107.8 A
• at 50 °C	105.8 A
● at 55 °C	103.8 A

at 60 °C at 70 °C 98.2 A Switching capacity according to IEC 60947 switching capacity class of the circuit breaker breaking capacity maximum short-circuit current (Icu) at 240 V at 415 V at 6990 V breaking capacity operating short-circuit current (Ics) at 240 V at 415 V breaking capacity operating short-circuit current (Ics) at 240 V at 415 V breaking capacity operating short-circuit current (Ics) at 240 V at 415 V breaking capacity operating short-circuit current (Ics) at 240 V breaking capacity current making capacity (Icm) at 240 V breaking capacity current making capacity (Icm) at 240 V breaking capacity current breaking capacity according to UL 489 breaking capacity according to UL 489 breaking capacity current at 240 V breaking capacity current at 240 V breaking capacity current at 240 V breaking capacity current breaking capacity current at 240 V breaking capacity current breaking capacity current at 240 V breaking capacity current breaking capacity capacity capacity current breaking capacity current breaking capacity capacity cap	
at 70 °C Switching capacity according to IEC 60947 switching capacity class of the circuit breaker breaking capacity maximum short-circuit current (Icu) at 240 V at 415 V at 690 V breaking capacity operating short-circuit current (Ics) at 240 V at 415 V at 690 V breaking capacity operating short-circuit current (Ics) at 240 V at 690 V 5 kA 5 kA short-circuit current making capacity (Icm) at 240 V at 690 V 5 kA short-circuit current making capacity (Icm) at 240 V at 690 V 5 kA 5 kA 5 ror switching power values in DC networks, see the 3VA molded case circuit breaker device manual; link to be found under Service & Suppoint the last chapter Switching capacity current at 240 V at 480 V at 65 kA Adjustable response value current / Ig min. Adjustable response value current / Ii min. 550 A Adjustable response value current / Ii min. design of the N-conductor protection Ground fault protection / tripping switchable / I2t=ON/OFF No	
Switching capacity according to IEC 60947 switching capacity class of the circuit breaker breaking capacity maximum short-circuit current (Icu) • at 240 V • at 415 V • at 690 V breaking capacity operating short-circuit current (Ics) • at 240 V • at 415 V • at 690 V 10 kA breaking capacity operating short-circuit current (Ics) • at 240 V • at 415 V • at 690 V 5 kA short-circuit current making capacity (Icm) • at 240 V • at 690 V 5 kA short-circuit current making capacity (Icm) • at 240 V • at 690 V 17 kA design of short-circuit protection For switching power values in DC networks, see the 3VA molded cast circuit breaker device manual; link to be found under Service & Supposite the last chapter Switching capacity according to UL 489 breaking capacity current • at 240 V • at 480 V • at 480 V • at 600 Y/347 V 25 kA Adjustable parameters Adjustable response value current / Ig min. Adjustable response value current / Ig min. Adjustable response value current / Ii max. design of the N-conductor protection Ground fault protection / tripping switchable / I2t=ON/OFF No	
switching capacity class of the circuit breaker breaking capacity maximum short-circuit current (Icu) • at 240 V • at 415 V • at 690 V breaking capacity operating short-circuit current (Ics) • at 240 V • at 415 V • at 690 V 150 kA to kA to kA at 690 V at 415 V • at 690 V short-circuit current making capacity (Icm) • at 240 V • at 415 V • at 690 V short-circuit current making capacity (Icm) • at 240 V • at 415 V • at 690 V design of short-circuit protection For switching power values in DC networks, see the 3VA molded cast circuit breaker device manual; link to be found under Service & Supposite the last chapter Switching capacity according to UL 489 breaking capacity current • at 240 V • at 480 V • at 690 Y/347 V Adjustable parameters Adjustable response value current / Ig min. Adjustable response value current / Ij min.	
breaking capacity maximum short-circuit current (Icu) • at 240 V • at 415 V • at 690 V breaking capacity operating short-circuit current (Ics) • at 240 V • at 690 V breaking capacity operating short-circuit current (Ics) • at 240 V • at 150 kA • at 415 V • at 690 V short-circuit current making capacity (Icm) • at 240 V • at 415 V • at 690 V short-circuit current making capacity (Icm) • at 240 V • at 415 V • at 690 V design of short-circuit protection For switching power values in DC networks, see the 3VA molded cass circuit breaker device manual; link to be found under Service & Supposite the last chapter Switching capacity according to UL 489 breaking capacity current • at 240 V • at 480 V • at 480 V • at 600 Y/347 V Adjustable parameters Adjustable response value current / Ig min. Adjustable response value current / Ig min. Adjustable response value current / Ig min. Adjustable response value current / I min.	
at 240 V at 415 V teaking capacity operating short-circuit current (lcs) at 240 V at 415 V teaking capacity operating short-circuit current (lcs) at 240 V at 415 V teaking capacity operating short-circuit current (lcs) at 240 V teat 415 V teat 690 V teat 415 V te	
at 415 V at 690 V breaking capacity operating short-circuit current (Ics) at 240 V at 415 V at 690 V short-circuit current making capacity (Icm) at 240 V at 690 V short-circuit current making capacity (Icm) at 240 V at 415 V at 690 V short-circuit current making capacity (Icm) at 240 V at 690 V for switching power values in DC networks, see the 3VA molded case circuit breaker device manual; link to be found under Service & Supposite the last chapter Switching capacity according to UL 489 breaking capacity current at 240 V at 480 V at 480 V at 480 V at 480 V at 65 kA at 600 Y/347 V Adjustable parameters Adjustable response value current / Ig min. Adjustable response value current / Ig min. Adjustable response value current / Ii min.	
at 690 V breaking capacity operating short-circuit current (Ics) at 240 V at 415 V at 690 V short-circuit current making capacity (Icm) at 240 V at 690 V short-circuit current making capacity (Icm) at 240 V at 690 V short-circuit protection at 415 V at 690 V for switching power values in DC networks, see the 3VA molded case circuit breaker device manual; link to be found under Service & Supposite the last chapter Switching capacity according to UL 489 breaking capacity current at 240 V at 480 V at 480 V at 600 Y/347 V Adjustable parameters Adjustable response value current / Ig min. Adjustable response value current / Ig min. Adjustable response value current / Ii max.	
breaking capacity operating short-circuit current (Ics) • at 240 V • at 415 V • at 690 V short-circuit current making capacity (Icm) • at 240 V • at 690 V short-circuit current making capacity (Icm) • at 240 V • at 690 V 17 kA design of short-circuit protection For switching power values in DC networks, see the 3VA molded case circuit breaker device manual; link to be found under Service & Supposite the last chapter Switching capacity according to UL 489 breaking capacity current • at 240 V • at 480 V • at 600 Y/347 V Adjustable parameters Adjustable response value current / Ig min. Adjustable response value current / Ig min. Adjustable response value current / Ii min. No Ground fault protection / tripping switchable / IZt=ON/OFF	
at 240 V at 415 V at 690 V short-circuit current making capacity (Icm) at 240 V at 415 V at 690 V short-circuit current making capacity (Icm) at 240 V at 415 V at 690 V for switching power values in DC networks, see the 3VA molded case circuit breaker device manual; link to be found under Service & Supposite the last chapter Switching capacity according to UL 489 breaking capacity current at 240 V at 480 V at 480 V at 680 Y/347 V Adjustable parameters Adjustable response value current / Ig min. Adjustable response value current / Ig min. Adjustable response value current / Ii min. Adjustable response value current / Ii min.	
at 415 V at 690 V short-circuit current making capacity (Icm) at 240 V at 415 V at 690 V start 415 V at 690 V at 415 V at 690 V to at 415 V at 690 V design of short-circuit protection Switching capacity according to UL 489 breaking capacity current at 240 V at 480 V at 480 V at 480 V at 690 Y/347 V Adjustable parameters Adjustable response value current / Ig min. Adjustable response value current / Ig min. Adjustable response value current / Ii max. 1 100 A design of the N-conductor protection Ground fault protection / tripping switchable / I2t=ON/OFF No	
at 690 V short-circuit current making capacity (lcm) at 240 V at 415 V at 690 V 17 kA design of short-circuit protection For switching power values in DC networks, see the 3VA molded case circuit breaker device manual; link to be found under Service & Supposite the last chapter Switching capacity according to UL 489 breaking capacity current at 240 V at 480 V at 600 Y/347 V Adjustable parameters Adjustable parameters Adjustable response value current / lg min. Adjustable response value current / li min. No Book A	
short-circuit current making capacity (Icm) • at 240 V • at 415 V • at 690 V design of short-circuit protection Switching capacity according to UL 489 breaking capacity current • at 240 V • at 480 V • at 480 V • at 600 Y/347 V Adjustable parameters Adjustable response value current / Ig min. Adjustable response value current / I imin. Adjustable response value current / I imax.	
 at 240 V at 415 V at 690 V design of short-circuit protection For switching power values in DC networks, see the 3VA molded case circuit breaker device manual; link to be found under Service & Supposin the last chapter Switching capacity according to UL 489 breaking capacity current at 240 V at 480 V at 600 Y/347 V Adjustable parameters Adjustable response value current / Ig min. Adjustable response value current / Ig min. Adjustable response value current / Ii min. Adjustable response value current / Ii min. Adjustable response value current / Ii min. 550 A Adjustable response value current / Ii max. 1 100 A design of the N-conductor protection Ground fault protection / tripping switchable / I2t=ON/OFF No	
at 415 V at 690 V design of short-circuit protection For switching power values in DC networks, see the 3VA molded case circuit breaker device manual; link to be found under Service & Supposite the last chapter Switching capacity according to UL 489 breaking capacity current at 240 V at 480 V at 480 V at 65 kA at 600 Y/347 V Adjustable parameters Adjustable response value current / Ig min. Adjustable response value current / Ig min. Adjustable response value current / Ii max. Adjustable respons	
● at 690 V design of short-circuit protection For switching power values in DC networks, see the 3VA molded case circuit breaker device manual; link to be found under Service & Supposin the last chapter Switching capacity according to UL 489 breaking capacity current ● at 240 V ● at 480 V ● at 600 Y/347 V Adjustable parameters Adjustable response value current / lg min. Adjustable response value current / lg min. Adjustable response value current / li max. 1 100 A design of the N-conductor protection Ground fault protection / tripping switchable / l2t=ON/OFF No	
For switching power values in DC networks, see the 3VA molded case circuit breaker device manual; link to be found under Service & Supposite the last chapter Switching capacity according to UL 489 breaking capacity current • at 240 V • at 480 V • at 600 Y/347 V Adjustable parameters Adjustable response value current / lg min. Adjustable response value current / lg min. Adjustable response value current / li min. Adjustable response value current / li min. Adjustable response value current / li max. design of the N-conductor protection Ground fault protection / tripping switchable / I2t=ON/OFF No	
circuit breaker device manual; link to be found under Service & Supposin the last chapter Switching capacity according to UL 489 breaking capacity current • at 240 V • at 480 V • at 600 Y/347 V Adjustable parameters Adjustable response value current / Ig min. Adjustable response value current / Ig min. Adjustable response value current / Ii min. Adjustable response value current / Ii max. Adjustable response value current / Ii max. 1 100 A design of the N-conductor protection Ground fault protection / tripping switchable / I2t=ON/OFF No	
breaking capacity current • at 240 V • at 480 V • at 600 Y/347 V Adjustable parameters Adjustable response value current / lg min. Adjustable response value current / lg min. 110 A Adjustable response value current / li min. 550 A Adjustable response value current / li min. 550 A Adjustable response value current / li max. 1 100 A design of the N-conductor protection Ground fault protection / tripping switchable / I2t=ON/OFF No	
breaking capacity current • at 240 V • at 480 V • at 600 Y/347 V 25 kA Adjustable parameters Adjustable response value current / lg min. Adjustable response value current / lg min. 110 A Adjustable response value current / li min. 550 A Adjustable response value current / li max. 110 A Compared to the N-conductor protection 100% Ground fault protection / tripping switchable / I2t=ON/OFF	
 at 240 V at 480 V at 600 Y/347 V 25 kA Adjustable parameters Adjustable response value current / lg min. 110 A Adjustable response value current / lg min. 110 A Adjustable response value current / li min. 550 A Adjustable response value current / li max. 1 100 A Adjustable response value current / li max. 1 100 A Ground fault protection / tripping switchable / I2t=ON/OFF No	
● at 600 Y/347 V Adjustable parameters Adjustable response value current / Ig min. Adjustable response value current / Ig min. Adjustable response value current / Ii min. Adjustable response value current / Ii min. 550 A Adjustable response value current / Ii max. 1 100 A design of the N-conductor protection Ground fault protection / tripping switchable / I2t=ON/OFF No	
Adjustable parameters Adjustable response value current / lg min. Adjustable response value current / lg min. Adjustable response value current / li min. 550 A Adjustable response value current / li max. 1 100 A design of the N-conductor protection Ground fault protection / tripping switchable / l2t=ON/OFF No	
Adjustable response value current / Ig min. Adjustable response value current / Ig min. Adjustable response value current / Ii min. 550 A Adjustable response value current / Ii max. 1 100 A design of the N-conductor protection Ground fault protection / tripping switchable / I2t=ON/OFF No	
Adjustable response value current / lg min. Adjustable response value current / lg min. Adjustable response value current / li min. 550 A Adjustable response value current / li max. 1 100 A design of the N-conductor protection Ground fault protection / tripping switchable / l2t=ON/OFF No	
Adjustable response value current / Ig min. Adjustable response value current / Ii min. 550 A Adjustable response value current / Ii max. 1 100 A design of the N-conductor protection Ground fault protection / tripping switchable / I2t=ON/OFF No	
Adjustable response value current / li min. Adjustable response value current / li max. 1 100 A design of the N-conductor protection Ground fault protection / tripping switchable / I2t=ON/OFF No	
Adjustable response value current / li max. 1 100 A design of the N-conductor protection 100% Ground fault protection / tripping switchable / I2t=ON/OFF No	
design of the N-conductor protection 100% Ground fault protection / tripping switchable / I2t=ON/OFF No	
Ground fault protection / tripping switchable / I2t=ON/OFF No	
Mechanical Design	
height [in] 5.5 in	
Height 140 mm	
width [in] 4 in	
Width 101.6 mm	
depth [in] 3 in	
depth 76.5 mm	
Connections	
arrangement of electrical connectors / for main current circuit Without connection Without connection	
type of electrical connection / for main current circuit Without	
Auxiliary circuit	
number of CO contacts / for auxiliary contacts 0	
Accessories	
product extension / optional / motor drive Yes	
Environmental conditions	
protection class IP / on the front IP40	
ambient temperature	
• during operation / minimum -25 °C	
• during operation / maximum 70 °C	
• during storage / minimum -40 °C	
during storage / maximum 80 °C	
Certificates	
reference code / acc. to IEC 81346-2 Q	
certificate of suitability / as approval for NAVAL (no combat vessels) / supplement SB	

General Product Approval











Miscellaneous

General Product Approval

EMC

Declaration of Conformity

Test Certificates

Shipping Approval







Special Test Certificate **Miscellaneous**



Shipping Approval

other



Miscellaneous

Further information

Information- and Downloadcenter (Catalogs, Brochures,...)

http://www.siemens.com/lowvoltage/catalogs

Industry Mall (Online ordering system)

https://mall.industry.siemens.com/mall/en/en/Catalog/product?mlfb=3VA5111-6GC41-0AA0

Service&Support (Manuals, Certificates, Characteristics, FAQs,...)

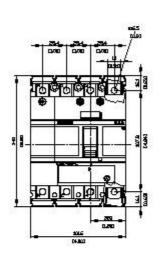
https://support.industry.siemens.com/cs/ww/en/ps/3VA5111-6GC41-0AA0

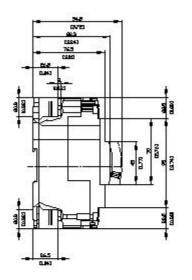
Image database (product images, 2D dimension drawings, 3D models, device circuit diagrams, ...)

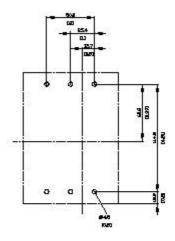
http://www.automation.siemens.com/bilddb/cax_en.aspx?mlfb=3VA5111-6GC41-0AA0

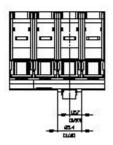
Tender specifications

http://www.siemens.com/specifications









last modified: 12/20/2020 🖸