

BAT42WS~BAT43WS

30 Volt

SURFACE MOUNT SCHOTTKY BARRIER

VOLTAGE

JRRENT 0.2 Ampere

FEATURES

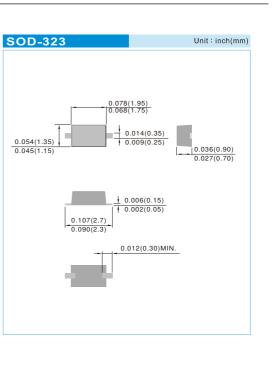
- · Low turn-on voltage
- · Fast switching
- PN Junction Guard Ring for Transient and ESD Protection.
- Lead free in compliance with EU RoHS 2011/65/EU directive
- Green molding compound as per IEC61249 Std. . (Halogen Free)

MECHANICAL DATA

- Case: SOD-323, Plastic
- Terminals: Solderable per MIL-STD-750, Method 2026
- Polarity: Color band denotes cathode end
- Approx. Weight: 0.00014 ounces, 0.004 grams



Cathode Anode



MAXIMUM RATINGS AND ELECTRICAL CHARACTERISTICS

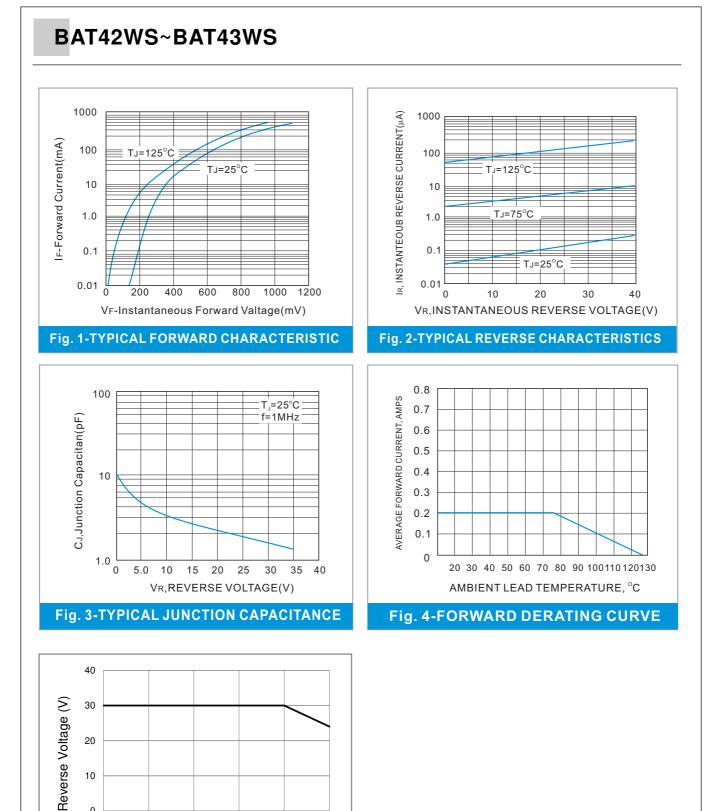
Ratings at 25°C ambient temperature unless otherwise specified. For capacitive load, derate current by 20%.

Parameter	Symbol	BAT42WS	BAT43WS	Units
Marking Code		L2	L3	
Maximum Recurrent Peak Reverse Voltage	VRRM		V	
Maximum RMS Voltage	VRMS		V	
Maximum DC Blocking Voltage	VDC		V	
Maximum Average Forward Current	I F(AV)	(А	
Peak Forward Surge Current, 1ms single half sine-wave superimposed on rated load	I FSM		А	
Maximum Instantaneous Forward Voltage	VF	0.4 /10mA 1 / 200mA	0.33 / 2mA 1 / 200mA	V
Maximum DC Reverse Current at Rated DC Blocking Voltage	I R	0.5		μΑ
Maximum Thermal Resistance	Reja	6	°C / W	
Operating Junction and Storage Temperature Range	Тј,Тѕтс	-55 to +125		°C

Note : 1.CJ at VR=1, f=1MHz

2. Mounted on FR-4 boad with recommded pad layout





75

100

125

0 0

May 13,2016-REV.07

25

50

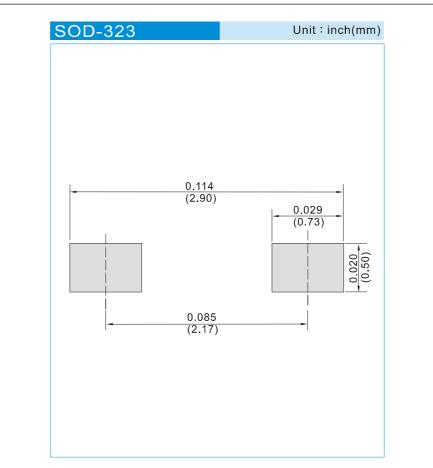
T_J, Junction Temperature (°C)

Fig.5 Operating Temperature Derating Curve



BAT42WS~BAT43WS

MOUNTING PAD LAYOUT



ORDER INFORMATION

Packing information

T/R - 12K per 13" plastic Reel

T/R - 5K per 7" plastic Reel



BAT42WS~BAT43WS									
Part No_packing code_Version BAT42WS_R1_00001 BAT42WS_R2_00001									
For example : RB500V-40_R2_00001 Part No. Version code means HF Packing size code means 13" Packing type means T/R									
Packing Code XX				Version Code XXXXX					
Packing type	1 st Code	Packing size code	2 nd Code	HF or RoHS	1 st Code	2 nd ~5 th Code			
Tape and Ammunition Box (T/B)	A	N/A	0	HF	0	serial number			
Tape and Reel (T/R)	R	7"	1	RoHS	1	serial number			
Bulk Packing (B/P)	В	13"	2						
Tube Packing (T/P)	т	26mm	X						
Tape and Reel (Right Oriented) (TRR)	S	52mm	Y						
Tape and Reel (Left Oriented) (TRL)	L	PANASERT T/B CATHODE UP (PBCU)	U						
FORMING	F	PANASERT T/B CATHODE DOWN (PBCD)	D						

- 61





Disclaimer

- Reproducing and modifying information of the document is prohibited without permission from Panjit International Inc..
- Panjit International Inc. reserves the rights to make changes of the content herein the document anytime without notification. Please refer to our website for the latest document.
- Panjit International Inc. disclaims any and all liability arising out of the application or use of any product including damages incidentally and consequentially occurred.
- Panjit International Inc. does not assume any and all implied warranties, including warranties of fitness for particular purpose, non-infringement and merchantability.
- Applications shown on the herein document are examples of standard use and operation. Customers are responsible in comprehending the suitable use in particular applications. Panjit International Inc. makes no representation or warranty that such applications will be suitable for the specified use without further testing or modification.
- The products shown herein are not designed and authorized for equipments requiring high level of reliability or relating to human life and for any applications concerning life-saving or life-sustaining, such as medical instruments, transportation equipment, aerospace machinery et cetera. Customers using or selling these products for use in such applications do so at their own risk and agree to fully indemnify Panjit International Inc. for any damages resulting from such improper use or sale.
- Since Panjit uses lot number as the tracking base, please provide the lot number for tracking when complaining.