
Grizzly

Embedded Server Unit



Overview

The Grizzly is a rugged embedded server unit (ESU) featuring an Intel 8, 12, or 16-core processor, full -40°C to +85°C operation, two 10 Gigabit Ethernet SFP+ ports, four Gigabit Ethernet ports, up to 128 GB of ECC memory and Intelligent Platform Management Interface (IPMI 2.0) functionality. Typical power consumption is as low as 27.6 W. This combination makes it ideal for edge server, network appliance and IoT applications requiring multi-core processing and high data bandwidth within the constraints of a tight power budget. Additionally, two Mini PCIe sockets and a PCIe x4 M.2 site provide for on-board I/O expansion and high speed / high-capacity on-board storage. The Grizzly also contains additional interfaces including USB, serial and digital I/O, and SATA.

The capability of the Grizzly makes it ideal for situations where data gathering, processing, and storage need to be kept local for security or latency reasons, or to provide local cloud capability. A processor with up to 16 cores coupled with up to 128 GB of ECC memory supports the use of hypervisors for running of virtual machines. The 10 Gigabit SFP+ ports permit very high speed connectivity. Networks can be created using plug-in copper, short-reach fiber, or long-reach fiber transceivers.

Highlights

- Embedded server
 Intel® 8, 12, or 16-core server-class processor and IPMI 2.0 capability
- -40° to +85°C Operation
 Designed for challenging environments
- Up to 128 GB of ECC memory
 Industry leading capacity and error correcting RAM
- 10 Gigabit Ethernet (SFP+)
 Supports two high speed copper or fiber connections
- Compact size.
 Only 110 x 155 mm (4.4 x 6.1")
- On-board data storage
 M.2 expansion site supports up to 2 TB of storage



Overview ...continued

The Grizzly is based on the COM Express Extended form-factor, but it is delivered as an assembled and tested, productionready embedded computer. For hostile environments, the Grizzly is designed and tested for full industrial temperature operation (-40° to +85°C) and meets MIL-STD-202H specifications for shock and vibration.

VersaLogic's 10+ year product life support ensures long-term availability. This avoids expensive upgrades, redesigns, and migrations that come from shorter lifecycle products. ■

Features

- Intel Server-Class Processor
 - 8, 12, or 16-core processor.
- PAM Up to 128 GB socketed ECC memory (Four SO-DIMMs).
- 10 Gigabit Ethernet Dual SFP+ cages supporting 10 GbE copper or fiber modules.
- 2 Ethernet Dual 1 GbE ports with Power Over Ethernet (2a). Dual 1 GbE ports (2b).
- 3 Serial I/O
 Two Host USB 3.0 (3a), Dual RS-232 (including console access) (3b).
- 4 Digital I/O
 Fourteen 3.3V digital I/O lines.
- Storage
 M.2 expansion site. Add Terabytes of on-board data storage (5a).
 Two 6 Gb/s SATA ports. Supports rotating or solid-state SATA drives (5b).
- Two Mini PCle sockets
 One full-size + one half-size. Supports Wi-Fi
 modems, GPS receivers, flash data storage with
 auto-detect mSATA flash storage support, and
 other mini PCle modules.
- On-board Power Conditioning 10V to 30V input for standard 12V, 24V, and 28V power sources.

- Industrial Temperature
 - -40° to +85°C operation for harsh environments.
- Intelligent Platform Management Interface (IPMI 2.0)


Out-of-band monitoring and configuration independent of the operating system.

Standard Mounting

COM Express Extended mounting holes. Only 110 x 155 mm (4.33 x 6.1").

MIL-STD-202H

Qualified for high shock and vibration operation.



Modify Grizzly to Your Exact Requirements

COTS modifications are available in quantities as low as 100 pieces.

- Conformal Coating
- Custom Cabling
- Connector & I/O Changes
- Custom Testing
- Custom Labeling
- BGA Underfill
- BIOS Modifications
- Software and Drivers
- Revision Locks
- Custom Screening
- Storage device installation
- Software pre-load
- Etc.

Grizzly

Specifications

General							
Board Size	COMe Extended Compliant: 110 x 155 mm (4.33 x 6.1").						v 6 1")
Board Size	49.7 mm (1.96") tall with Heat Plate.						
Weight	Model Weight						
	VL-ESU-5070EAP-32X 812 grams (2)				(28.	6oz.)	
	VL-ESU-5070EBP-64X 813 grams (28.7 c				7 oz.)		
	VL-ESU-5070ECP-00 699 grams (24.7 oz				7 oz.)		
	VL-ESU-5070ECP-32X 812 grams (28.6 oz.)				6 oz.)		
	VL-ESU-5070ECP-64X 813 grams (28.7 oz.)				7 oz.)		
	VL-ESU-5070ECP-128X 845 grams (29.8 oz.)						8 oz.)
Processor	Intel C3958 (16-core), C3808 (12-core) or C3708 (8-core						
	server-class processor. 12 or 16 MB cache. Supports						
	Intel 64-bit instructions, AES New Instructions, Secure Key, Execute Disable Bit, Secure Boot, Virtualization						
	Technology, and Integrated QuickAssist Technology.						
RTC Battery	Connector for optional external 3.0V RTC backup battery.						
Power Requirements	Model			Idle	Typic		Max.
(+12V) †	VL-ESU-50	70FAP-32	X	24.0 W	27.6	_	31.2 W
	VL-ESU-50			25.2 W	31.2	_	37.2 W
	VL-ESU-50			23.8 W	34.7	W	45.6 W
	VL-ESU-5070ECP-64X			23.8 W	34.9		45.9 W
	VL-ESU-50			26.2 W	37.6	_	49.0 W
Input Voltage	10V to 30V						
par ronago	Accepts sta						
Board Management	Board Mana	agement C	ontro	ller (BMC)			
	IPMI 2.0 coi						
	Out-of-band		necti	vity via SFI	P+ 10 C	Gigal	oit
	Ethernet po		OWAr	and recet	control		
	- Monitor an				COILLO		
					ut-of-b	ounc	1
	Monitor major voltage rails and log out-of-bound conditions						
	- High reliab		dog				
	- System event log						
Regulatory	Serial over LAN provides terminal access to BIOS and OS RoHS (EU 2015/863), Conflict Minerals compliant.						
Compliance	nono (20 2019/000), Connict Minerals compliant.						'''
Farriage and sector	<u> </u>						
Environmental							
		Heat plate (included), heat sink with fan, heat pipe					
Cooling Options			heat	sink with fa	an, hea	at pip	oe .
Cooling Options Operating	Heat plate (adapter pla		heat	sink with fa	an, hea		eat Pipe
				sink with fa		Н	
Operating	adapter pla	te.	late		nk	He A	eat Pipe
Operating	Model All models Ranges sho	Heat Power to +40° to	<i>late</i> 85°C ne 90	Fan Si -40° to +7 % CPU util	nk 70°C	He A -40°	eat Pipe Idapter
Operating	Model All models Ranges sho	Heat Page 40° to +40° to +30° to +40°	late 85°C ne 90 nform	Fan Si -40° to +7 % CPU util action, refe	nk 70°C	He A -40°	eat Pipe Idapter
Operating	Model All models Ranges sho For detailed VL-ESU-50	Heat Plant -40° to +100 to +10	late 85°C ne 90 nform	Fan Si -40° to +7 % CPU util nation, refe lanual.	nk 70°C	He A -40°	eat Pipe Idapter
Operating Temperature ◊	Model All models Ranges sho	te. Heat Pour 40° to +1 bwn assum thermal if thermal if thermal if the kerner was be kerner to the second to the	late 85°C ne 90 nform	Fan Si -40° to +7 % CPU util nation, refe lanual.	nk 70°C	He A -40°	eat Pipe Idapter
Operating Temperature ◊ Airflow Requirements	Model All models Ranges sho For detailed VL-ESU-50 Heat plate r	Heat Pl -40° to +1 own assund thermal i 70 Referenust be keep	late 85°C ne 90 nform	Fan Si -40° to +7 % CPU util nation, refe lanual.	nk 70°C	He A -40°	eat Pipe Idapter
Operating Temperature ◊ Airflow Requirements Storage Temperature	Model All models Ranges sho For detailer VL-ESU-50 Heat plate r 0.5 linear m -40° to +85°	Heat Pl -40° to +1 own assund thermal i 70 Referenust be keep	late 85°C ne 90 nform nce M	Fan Si -40° to +7 % CPU util action, refe fanual. low 80°C.	nk 70°C lization r to the	He A -40°	eat Pipe Idapter
Operating Temperature ◊ Airflow Requirements	adapter pla Model All models Ranges sho For detailer VL-ESU-50 Heat plate r 0.5 linear m -40° to +85° Operating*	Heat Pl -40° to +1 own assund thermal i 70 Referenust be keep	late 85°C ne 90 nform nce M ept be	Fan Si -40° to +7 % CPU util ation, refe fanual. low 80°C.	nk 70°C lization r to the	He A -40°	eat Pipe Idapter
Operating Temperature ◊ Airflow Requirements Storage Temperature Altitude*	adapter pla Model All models Ranges shr For detailec VL-ESU-50 Heat plate r 0.5 linear m -40° to +85° Operating* Storage	Heat P -40° to + own assund 1 thermal i 70 Refere must be ke	late 85°C ne 90 nform nce M ept be	Fan Si -40° to +7 % CPU util tation, refe flanual. low 80°C.	nk 70°C lization r to the	He A -40°	eat Pipe Idapter
Operating Temperature ◊ Airflow Requirements Storage Temperature Altitude* Thermal Shock	adapter plain Model All models Ranges shower of detailectory VL-ESU-50 Heat plate run -40° to +85° Operating* Storage 5°C/min. ov	Heat P -40° to +- wwn assum I thermal i 70 Refere must be ke //s.	late B5°C ne 90 nform nce M ept be To 4, To 12	Fan Si -40° to +7 % CPU util lation, refe fanual. low 80°C.	nk 70°C lization r to the	He A -40°	eat Pipe dapter to +85°C
Operating Temperature ◊ Airflow Requirements Storage Temperature Altitude* Thermal Shock Humidity	adapter plain Model All models Ranges shower of detailectory VL-ESU-50 Heat plate run -40° to +85° Operating* Storage 5°C/min. ov Mil-STD-20	Heat P -40° to +- wwn assum I thermal i 70 Refere must be ke //s. PC er operati 2H metho	To 4, To 12 ng terd d 103	Fan Si -40° to +7 % CPU util lation, refe fanual. low 80°C. 570m (15,1 2,000m (40 mperature - Humidit	nk 70°C lization r to the	He A A -40°	eat Pipe dapter to +85°C
Operating Temperature ◊ Airflow Requirements Storage Temperature Altitude* Thermal Shock Humidity Vibration, Sinusoidal	adapter plain Model All models Ranges shower of detailectory VL-ESU-50 Heat plate run -40° to +85° Operating* Storage 5°C/min. ov	Heat P -40° to +- wwn assum I thermal i 70 Refere must be ke //s. PC er operati 2H metho	To 4,	Fan Si -40° to +7 % CPU util lation, refe fanual. low 80°C. 570m (15,1 2,000m (40 mperature - Humidit	nk 70°C lization r to the	He A A -40°	eat Pipe dapter to +85°C
Operating Temperature ◊ Airflow Requirements Storage Temperature Altitude* Thermal Shock Humidity	adapter pla Model All models Ranges sho For detailec VL-ESU-50 Heat plate r 0.5 linear m -40° to +85' Operating* Storage 5°C/min. ov Mil-STD-20 MIL-STD-20	Heat P40° to +- own assund the thermal in the mal in the mal in the must be keen in the model of the model	To 4, To 12 To 4 MIL	Fan Si -40° to +7 % CPU util lation, refe fanual. low 80°C. 570m (15,1 2,000m (40 mperature - Humidit -STD-202-2	nk 70°C lization r to the	Hee AAAAAAAAAAAAAAAAAAAAAAAAAAAAAAAAAAA	eat Pipe dapter to +85°C
Operating Temperature ◊ Airflow Requirements Storage Temperature Altitude* Thermal Shock Humidity Vibration, Sinusoidal Sweep ¤ Vibration, Random ¤	adapter pla Model All models Ranges sho For detailec VL-ESU-50 Heat plate r 0.5 linear m -40° to +85' Operating* Storage 5°C/min. ov Mil-STD-20 MIL-STD-20 5.35g rms	Heat P40° to +40° to +	To 4, To 12 To 4 MIL	Fan Si -40° to +7 % CPU util attion, refe lanual. low 80°C. 570m (15,1 2,000m (40 nperature - Humidit -STD-202-	nk 70°C lization r to the 0000 ft.) 0,000 ft y stead 204, Co	He A A -40° 1.	eat Pipe dapter to +85°C
Operating Temperature ◊ Airflow Requirements Storage Temperature Altitude* Thermal Shock Humidity Vibration, Sinusoidal Sweep ¤	adapter pla Model All models Ranges sho For detailec VL-ESU-50 Heat plate r 0.5 linear m -40° to +85' Operating* Storage 5°C/min. ov Mil-STD-20 MIL-STD-20	Heat P40° to +: -40° to +: -40	To 4, To 12 To 4 MIL	Fan Si -40° to +7 % CPU util attion, refe lanual. low 80°C. 570m (15,1 2,000m (40 nperature - Humidit -STD-202-	nk 70°C lization r to the 0000 ft.) 0,000 ft y stead 204, Co	He A A -40° 1.	eat Pipe dapter to +85°C
Operating Temperature ◊ Airflow Requirements Storage Temperature Altitude* Thermal Shock Humidity Vibration, Sinusoidal Sweep ¤ Vibration, Random ¤ Mechanical Shock ¤	adapter pla Model All models Ranges sho For detailer VL-ESU-50 Heat plate r 0.5 linear m -40° to +85' Operating* Storage 5°C/min. ov Mil-STD-20 MIL-STD-20 MIL-STD-20 MIL-STD-20 MIL-STD-20 MIL-STD-20 MIL-STD-20	Heat P40° to +: -40° to +: -40	To 4, To 12 To 4 MIL	Fan Si -40° to +7 % CPU util attion, refe lanual. low 80°C. 570m (15,1 2,000m (40 nperature - Humidit -STD-202-	nk 70°C lization r to the 0000 ft.) 0,000 ft y stead 204, Co	He A A -40° 1.	eat Pipe dapter to +85°C
Operating Temperature ◊ Airflow Requirements Storage Temperature Altitude* Thermal Shock Humidity Vibration, Sinusoidal Sweep ¤ Vibration, Random ¤	adapter pla Model All models Ranges sho For detailer VL-ESU-50 Heat plate r 0.5 linear m -40° to +85' Operating* Storage 5°C/min. ov Mil-STD-20 MIL-STD-20 MIL-STD-20 MIL-STD-20 MIL-STD-20 MIL-STD-20 MIL-STD-20	Heat P -40° to + wwn assum I thermal i 70 Refere must be ke //s. PC er operati 2H metho 12H metho 1	To 4, To 12 To 4 d MII	Fan Si -40° to +7 % CPU utiliation, refe fanual. low 80°C. 570m (15,1 2,000m (40 mperature - Humidit -STD-202STD-202	0000 ft.) 0000 ft.) 0000 ft.) 0000 ft.)	He A A -40° 1.	eat Pipe dapter to +85°C

Memory					
System RAM	Four SO-DIMM sockets. Up to 128 GB DDR4 (1.2V) ECC SDRAM.				
Memory Speed	Up to 2133 MHz				
Mass Storage					
Rotating Drives / Flash /	Two SATA (Revision 3.0) ports (with data and power). Latching connectors. Bootable.				
Solid-State Drives	mSATA module (SATA signaling). Bootable.				
	One M.2 module (either M-key or B & M-key 2280 socket). PCIe Gen 3 x4 NVMe SSD compatible. Bootable.				
Material Intentaria					
Network Interface					
Ethernet‡	Two SFP+ cages compatible with copper or fiber (SR and LR) 10 GbE modules. Backward compatible with 1 GbE modules. Four autodetect 10BaseT/100BaseTX/1000BaseT ports, two with Power Over Ethernet. On-board status LEDs and external LED header. IEEE 1588/802.1AS precision time synchronization supported.				
Network Boot	Supported on 10 GbE and 1 GbE ports.				
Device I/O					
USB‡§	Two USB 3.0 host ports with Type A connectors.				
Serial ‡	Two BS-232.				
Digital I/O	Fourteen TTL I/O lines (3.3V). Independently				
Digital I/O	configurable.				
Other I/O					
Mini PCIe/Sockets	One full-, one half-length Mini PCIe socket. Supports Wi-Fi modems, GPS receivers, non-volatile flash data storage (auto-detect mSATA support), and other plug-in modules.				
Software					

† Represents operation at +25°C with +12V supply running Windows Server 2019. Typical power computed as the mean value of Idle and Maximum power specifications. One SFP+ optical network adaptor installed. One M.2 NVME 256 GB solid state drive installed. MPEe-V5E Mini PCle VGA video adaptor installed. USB keyboard and mouse connected. Maximum power is measured with 95% CPU utilization

support on-board I/O devices.

VersaLogic Application Programming Interface to

Compatible with most x86 standard and server operating systems including Windows, Linux, and VMWare.

- ♦ Derate -1.1°C per 305m (1,000 ft.) above 2,300m (7,500 ft.)
- * Extended altitude specifications available upon request
- ‡ TVS protected port (enhanced ESD protection)

VersaAPI

Operating Systems

- $\$ Power pins on this port are overload protected
- ¬ MIL-STD-202 shock and vibration levels are used to illustrate the extreme ruggedness of this
 product in general. Testing at higher levels and/or different types of shock or vibration methods can be
 accommodated per the specific requirements of the application. Contact VersaLogic Sales for further
 information.

Specifications are subject to change without notification. Intel is a trademark of Intel Corp. PCI Express is a registered trademark of PCI-SIG. SATA and mSATA are trademarks of the Serial ATA International Organization. All other trademarks are the property of their respective owners.





Product Data Sheet Embedded Server Unit

Ordering Information


Call VersaLogic Sales at (503) 747-2261 for more information!

Model	Processor	Cores	Speed	Cache	Installed Memory	Max Memory**	Operating Temp.	Cooling
VL-ESU-5070EAP-32X	C3708	8	1.7 GHz	16 MB	32 GB ECC	96 GB ECC	-40° to +85°C	Heat Plate
VL-ESU-5070EBP-64X	C3808	12	2.0 GHz	12 MB	64 GB ECC	128 GB ECC	-40° to +85°C	Heat Plate
VL-ESU-5070ECP-00	C3958	16	2.0 GHz	16 MB	None	64 GB ECC	-40° to +85°C	Heat Plate
VL-ESU-5070ECP-32X	C3958	16	2.0 GHz	16 MB	32 GB ECC	96 GB ECC	-40° to +85°C	Heat Plate
VL-ESU-5070ECP-64X	C3958	16	2.0 GHz	16 MB	64 GB ECC	128 GB ECC	-40° to +85°C	Heat Plate
VL-ESU-5070ECP-128X	C3958	16	2.0 GHz	16 MB	128 GB ECC	128 GB ECC	-40° to +85°C	Heat Plate

^{**} Maximum total memory possible after additional customer installed memory.

Accessories

Part Number	Description
Cable Kit	
VL-CKR-GRIZZLY	ESU-5070 Grizzly Eval. Cable kit. Includes VL-CBR-0812, 0203, 2005, 0206, 0702, 0407, and 1014
VL-CBR-0812	Power cable, 10 to 30V, high-power. 8 Pin Molex Nano-fit to fork terminals. 12"
VL-CBR-0203	6" 2-pin Latching Battery Module
VL-CBR-2005	20-pin DIO Cable Assy, Cbl and Pdl Bd, RoHS
VL-CBR-0206	POE Power Cable, 2.00mm Pitch MicroClasp to wires. 12"
VL-CBR-0702	SATA Cable, 19.75", latching
VL-CBR-0407	SATA Power Cable , 19.75"
VL-CBR-1014	12" 1 mm 10-pin Pico-Clasp to two DB-9 Cable
Cables	
VL-CBR-0503	USB 2.0 Male A to Male Micro-B Cable, 0.5 m
Thermal Options	
VL-HDW-421	Heat Sink with Fan (for development use)
VL-HDW-422	Heat Pipe Adapter Kit
Memory	
VL-MM10-8EDN	8 GB SODIMM DDR4-2133, ET, ECC
VL-MM10-16EDN	16 GB SODIMM DDR4-2133, ET, ECC
VL-MM10-32EDN	32 GB SODIMM DDR4-2133, ET, ECC
VL-MM10-8EBN	8 GB SODIMM DDR4-2133, ET
VL-MM10-16EBN	16 GB SODIMM DDR4-2133, ET
VL-MM10-32EBN	32 GB SODIMM DDR4-2133, ET
Storage	
VL-F30-240EBN	240 GB NVMe Solid State Drive, M.2 2280, M Key PCIe, ET
Hardware	
VL-HDW-111	Half- to Full-Size MiniPCle Adapter kit. Metal adapter and 2x screws.



Expansion Modules

Part Number	Description	Form Factor
Network		
VL-MPEe-E3E	Gigabit Ethernet Adapter (PCIe signaling)	Mini PCle
VL-MPEe-E4E	Gigabit Ethernet Over Fiber Optic media (PCle signaling)	Mini PCIe
VL-MPEe-E5E	Dual Gigabit Ethernet Adapter (PCIe signaling)	Mini PCle
VL-MPEe-E6E	Gigabit Ethernet (PCIe signaling)	Mini PCIe
VL-MPEe-E6E-P	Gigabit Ethernet with POE+ (PCIe signaling)	Mini PCle
VL-MPEe-FW1E	1394 Firewire Module (PCIe signaling)	Mini PCle
VL-MPEu-C1E	Dual Channel CAN Bus Module (USB signaling)	Mini PCIe
Serial I/O		
VL-MPEe-U2E	Quad serial plus twelve GPIOs	Mini PCle
Analog & Digital	1/0	
VL-MPEe-A1E	Analog Input Module, x8 channels, 12-bit resolution (PCIe signaling)	Mini PCIe
VL-MPEe-A2E	Analog Input Module, x8 channels, 16-bit resolution (PCIe signaling)	Mini PCIe
GPS		1
VL-MPEu-G2E	GPS Receiver, industrial temperature (USB signaling)	Mini PCle
VL-MPEu-G3E	Advanced GPS Receiver, industrial temperature (USB signaling)	Mini PCIe
Solid-State Stora	ge (flash memory)	
VL-MPEs-F1Exx	4/16/32 GB mSATA drive, industrial temperature (SATA signaling)	Mini PCIe
Adapters		
VL-MPEs-S3E	SATA Adapter, industrial temperature (SATA signaling)	Mini PCIe
VL-MPEe-V5E	VGA/LVDS Interface (PCIe signaling)	Mini PCle

Take the Risk out of Embedded Computing

Whether it's selecting the optimum solution for your application, providing expert support during development, or on-time delivery of defect-free products, VersaLogic is here to make sure your project goes smoothly from initial concept through the extended life of your program. Contact VersaLogic today to learn more.





Copyright © 2021 VersaLogic Corporation. All rights reserved. 06/22/21

