

- **Shrink Temperature** 194°F (90°C)
- **Versatile And Economical Termination Solution**
- Wide Selection Of Sizes **And Colors**
- **Resists Common Automotive Chemicals**
- **Easily Installs Over Connectors And Splices**

					-		
Nominal	Part #	Unshrunk	Shrunk	Put-Ups		Available	Lbs/
Size	#	Diameter /mm	Diameter /mm	Bulk Spool	Shop Spool	Colors	100′
1/16"	H3N0.06	1.5	0.5	500′	25′	11	0.18
1/8"	H3N0.13	3.2	1.0	500′	25′	11 & YG	0.37
3/16"	H3N0.19	4.5	1.5	500′	25′	11 & YG	0.55
1/4"	H3N0.25	6.0	2.0	250′	25′	11 & YG	0.74
3/8"	H3N0.38	9.0	3.0	200′	25′	11 & YG	1.01
1/2"	H3N0.50	12.0	4.0	200′	25′	11 & YG	1.28
3/4"	H3N0.75	18.8	6.0	200′	25′	11 & YG	1.87
1″	H3N1.00	24.0	8.0	100′	25′	11 & YG	2.86
1 1/2"	H3N1.50	38.0	13.0	100′	25′	11	4.51
2"	H3N2.00	50.0	17.0	100′	25′	11	6.33
3″	H3N3.00	75.0	25.4	100′	20′	BK	10.33

Put-Ups —



Grade H<sub>3</sub>N

Material Polyolefin

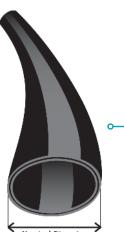
## **Economical 3:1 Heatshrink Tubing** Shrinks To 1/3 its original diameter!

Shrinkflex® heatshrink tubing is the ideal way to create a tight, professional finish on any wire, hose or cable management project. Once shrunk, the tubing will hold its reduced state even in elevated temperatures. The wide range of available colors and diameters makes a perfect solution for any termination application.

The high shrink ratio of 3:1 ensures that it will slip over large connectors or plugs and still provide a tight, professional seal.

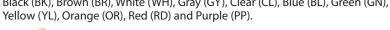
> Match the color of braided sleeving with our 3:1 Shrinkflex tubing and create a unified finished look.

**Colors Available:** 11= call for availability of colors.



Nominal Diameter

Black (BK), Brown (BR), White (WH), Gray (GY), Clear (CL), Blue (BL), Green (GN),



- Yellow Green(YG) is available in select sizes as a Ground ID



1 (833) SLEEVING • (973) 300-9242 • fax: (973) 300-9409 104 Demarest Road • Sparta, NJ 07871

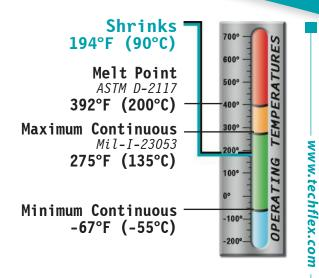




Moisture Absorption % ASTM D-570 \_\_\_ Flammability Rating \_\_\_\_\_ UL 224, VW-1



Corrosion ASTM DTL-23053 No Corrosion Fluid Resistance (73°F/23°C 24 hrs.) 1,000





Measure the Shrinkflex® tubing to length and cut with a scissor. The thickness of your bundle, as well as the desired final

appearance, will determine the length of the tubing you cut. Generally, a piece 1 1/2" - 2" long will accommodate almost any need. Single wires, or smaller bundles, require shorter pieces.



Slip the Shrinkflex® tubing over the bundle and position it so that both the sleeved and unsleeved portions are suf-

ficiently covered. Notice the small pieces of tubing installed on single wires as part of a color coding system. If your project requires multiple operations, always work up from the smallest to the largest bundle.



Gently apply heat to Shrinkflex® tubing from a heat gun, hair dryer or torch with an appropriate attachment. Keep the

heat source far enough away so that hot metal or direct flame does not come in contact with the tubing, wires or sleeving. Move the heat around the bundle to prevent damaging the sleeving and to ensure that all areas of the tubing have been shrunk. Once cooled, your installation is complete.

## PHYSICAL **PROPERTIES**

De server en de d'Outtie e	C =:======
Recommended Cutting	
Stock Colors	12
Tensile Strength PSI ASTM D-638	1,500
Elongation % ASTM D-638	200
Specific GravityASTM D-792	1.35
Low Temperature flex (-67°F/-55°C) MIL-DTL-23053	_No Cracking
Heat Shock (482°F/250°C) <i>MIL-DTL-23053</i>	_No Cracking
Heat Resistance (347°F/175°C, 168 Hrs.) <i>ASTM D-638</i>	100
Secant Modulus PSI ASTM D-882	25,000
Longitudinal Change % MIL-DTL-23053	+5, -15
Dielectric Strength (volts/mil) ASTM D-876	500
Volume Resistivity (ohm-cm)	1.0 x 10 <sup>14</sup>