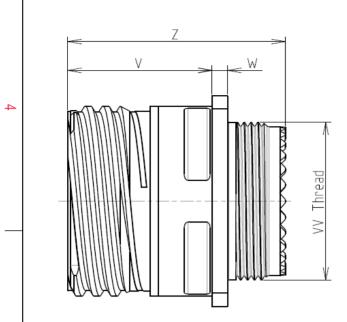
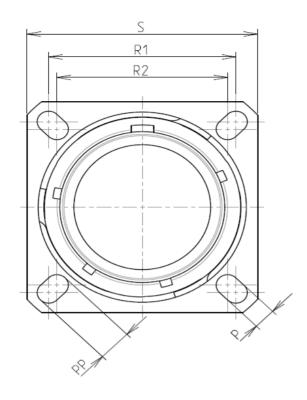
| Ŧ | ្រា | н т | m | 0 |
|---|-----|------------|---|---|
| | | | | |







LAYOUT SHOWN AS

Keying Shown as example

CHARACTERISTICS

ယ

 \sim

-Mass

BASIC SERIES:

SHELL SIZE : 09

SHELL TYPE : Square Flange Receptacle

PLATING : X = Without Plating

Н

CONTACT TYPE : Standard Crimp Contact

-Standard : Based on MIL-DTL-38999 Series III

| | -Shell Material | : Composite | |
|--|--------------------|--|--|
| | -Shell Plating | : Without Plating | |
| | -Insulator | : Thermoplastic | |
| | -Contacts | : Copper Alloy | |
| | -Seals & Grommet | : Silicon Elastomer | |
| | -Contact Plating | : Gold over copper Alloy $0.8 \mu m$ minimum | |
| | -Durability | : 500 Mating cycles | |
| -Delivered with Souriau contacts and Accessories | | | |
| | -Temperature Range | -65℃ to +175℃ | |
| | -Salt Spray | : 2000 hours | |

: 7.8 g ± 10%

8D 0

G

09

Х

98

Ρ

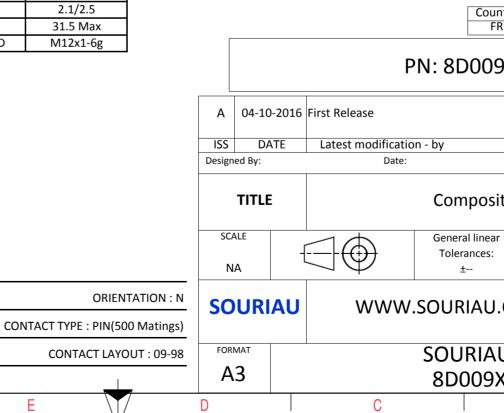
F

Ν

| Connector dimension | | |
|---------------------|---------------|--|
| Dim | Nominal | |
| Р | 3.25±0.2 | |
| PP | 5.49±0.2 | |
| R1 | 18.26 | |
| R2 | 15.09 | |
| S | 23.8±0.3 | |
| V | 20.83+0/-1.25 | |
| W | 2.1/2.5 | |
| Z | 31.5 Max | |
| VV THREAD | M12x1-6g | |

Е

SOURIAU shall not be liable for due to a use of the Products the Specifications issued by either (professional recomment



| | Φ | | | A | | | |
|---|--|----------|--------------------------|-----------------|----------|---|--|
| | | | | | | 4 | |
| AS EXA | AMPLE | | | | | 3 | |
| s which er of t ndatic untry FR | non-conformit ch does not co che Parties or t on, technical n Jurisc 98PN | mply wit | th d party Control | List | | 2 | |
| | | | | | MOD N | • | |
| | | CUST | OMER D | RAWING | | | |
| site | Receptacle 8D series | | | | | | |
| ar : | NPRDS / PROJECT 859 | | | | | | |
| | | TI | | ent is the pror | perty of | 1 | |
| J.CC | This document is the property of SOURIAU it must not be reproduced or communicated without permission | | | | | | |
| U I | DRG N° | 1 | | | SHEET | | |
| X9 | 8PN-C | | | | 1/2 | | |
| | В | | | А | | | |
| | | | | | | | |

| ſ | Ŧ | ۵ | г П | m | Ū | 0 | |
|----------|---|---|-----|---|--------------------------|---|------------------------------|
| | | Contact Layout | | | | P | anel Cutou |
| 4 | -X | | | | Å | SOUARE FLANGE RECEPTACLE (TYPE 0) REAR MOUNTING | |
| | Conta positio ID A B C C Shell Arrangement Numb size no. 9 -98 3 | X_avis (mm) Y-axis (mm) +.065 (1.65) +.038 (0.97) +.000 (0.00) 075 (1.91) 065 (1.65) +.038 (0.97) er of Size contacts rating location Supersedes | | | | ØA | ØT_ |
| ω | | | | | | Dim ØA ØAA R1 ØT | |
| | _ | | | | | | |
| | | | | | | SOURIAU shall not be lia due to a use of the Pr the Specifications issued b (professional reco | roducts wh by either of |
| N | | | | | | PN: 8 | Countr FR D009) |
| | | | | | | 016 First Release | |
| | | | | | ISS DATE Designed By: | Latest modification - by Date: | |
| | | | | | TITLE | | mposite |
| <u> </u> | | | | | SCALE NA | | eral linear erances: ± |
| | | | | | SOURIA | U WWW.SOU | RIAU.C |
| | | | | | FORMAT A3 | | JRIAU 009X9 |
| | Н | G | F | E | D | C | |

