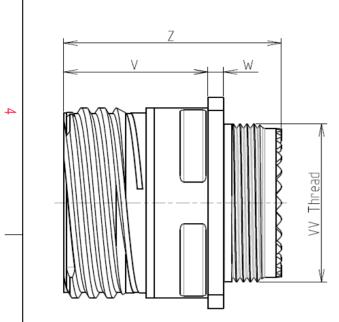
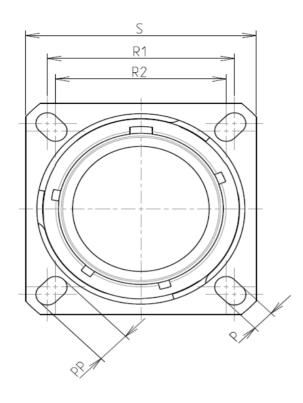
Ŧ	G	нт — — — — — — — — — — — — — — — — — — —	m	0







LAYOUT SHOWN AS

Keying Shown as example

## CHARACTERISTICS

BASIC SERIES:

SHELL SIZE : 11

PLATING : S = Nickel

Н

SHELL TYPE : Square Flange Receptacle

CONTACT TYPE : Standard Crimp Contact

ယ

-Standard : Based on MIL-DTL-38999 Series III

<					
	-Shell Material	: Stainless Steel			
	-Shell Plating	: Nickel			
	-Insulator	: Thermoplastic			
	-Contacts	: Copper Alloy			
	-Seals & Grommet	: Silicon Elastomer			
N	-Contact Plating	: Gold over copper Alloy 0.8μm minimum			
	-Durability	: 500 Mating cycles	VV		
	-Delivered without Souriau contacts				
	-Temperature Range	65°C to +200°C			
	-Salt Spray	: 500 hours			
_	-Mass	: 30.81 g ± 10%			

8D 0

G

11

S

04

S

F

D L

P PP R1 R2	3.25±0.2 4.93±0.2 20.62
R1	
	20.62
R2	
	18.26
S	26.2±0.3
V	20.83+0/-1.25
W	2.1/2.5
Z	31.5 Max
VV THREAD	M15x1-6g

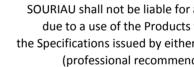
Delivered W/O Contacts


CONTACT LAYOUT : 11-04

CONTACT TYPE : SOCKET(500 Matings)

Е

ORIENTATION : D





	Φ		Þ		_
	R				4
SS EXA	AMPLE				3
whice er of t idatic untry R	non-conformit ch does not co the Parties or b on, technical no Jurisd	mply with by a third part			2
					-
		CUSTOMER		MOD N°	
Stee	el Recepta				
ar			PROJECT 59		1
J.CC	.COM This document is the property of SOURIAU it must not be reproduced or communicated without permission				
	DRG N° 1SDL-C			SHEET 1/2	
	B		A		J

r	Ŧ	۵	н <b>г</b>	m		0	
		Contact Layout					Panel Cutou
4	-×	$ \begin{array}{c}                                     $			ħ	SQUARE FLANGE RECEPTACLE (TYPE 0) REAR MOUNTING	
	Shell Arrangement Numb size no. cont 11 -4 4	V-axis (mm)         Y-axis (mm)           + 0.65 (1.65)         .065 (1.65)           + 0.65 (1.65)        065 (1.65)           - 0.65 (1.65)        065 (1.65)           - 0.65 (1.65)         +.065 (1.65)           - 0.65 (1.65)         +.065 (1.65)           - 0.65 (1.65)         +.065 (1.65)           - 0.65 (1.65)         +.065 (1.65)           - 0.65 (1.65)         +.065 (1.65)           - 0.65 (1.65)         +.065 (1.65)			¥ ~	Ø ØA	ØI_
ω			-			Dim ØA ØA/ R1 ØT	A
	-					SOURIAU shall not be I due to a use of the I the Specifications issued (professional ree	Products whi by either of
N							Country FR
					ISS DATE	116 First Release	3D011S
					Designed By: TITLE SCALE	Stai	nless Ste
-					NA SOURIA		blerances: ±
					FORMAT A3	SO	URIAU D011S0
L	Н	G	F	E	D	C	

