

# SMD Inductors(Coils) For Power Line(Wound, Magnetic Shielded)

**Conformity to RoHS Directive** 

# VLF Series VLF10040

### **FEATURES**

• Mount area: 9.7×10.0mm Low profile: 4.0mm max. height

• Compare to SLF10145(TDK conventional product) type

Low loss and large current capability design

DC resistance: 0.92×SLF10145 Rated DC current: 1.3×SLF10145

• Generic use for portable DC to DC converter line

 High magnetic shield construction should actualize high resolution for EMC protection.

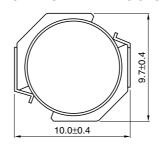
• Available for automatic mounting in tape and real package.

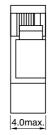
 The products do not contain lead and support lead-free soldering.

# **APPLICATIONS**

Note book computers, amusement equipment, DVD players, VRMs, plasma displays, etc.

### **SHAPES AND DIMENSIONS**

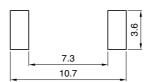






Dimensions in mm

### RECOMMENDED PC BOARD PATTERN



Dimensions in mm

# **ELECTRICAL CHARACTERISTICS**

Part No.	Inductance (µH)	Inductance tolerance(%)	Test frequency (kHz)	DC resistance(mΩ)		Rated current(A)*	
				max.	typ.	Based on inductance change max.	Based on temperature rise typ.
VLF10040T-1R0N9R7	1.0	±30	100	5.2	4.3	11.9	9.7
VLF10040T-1R5N8R9	1.5	±30	100	6.2	5.1	9.9	8.9
VLF10040T-2R2N7R1	2.2	±30	100	9.5	7.9	8.2	7.1
VLF10040T-3R3N6R2	3.3	±30	100	12.6	10.5	6.7	6.2
VLF10040T-4R7N5R4	4.7	±30	100	15.3	12.7	5.4	5.6
VLF10040T-6R8N4R5	6.8	±30	100	23.8	19.8	4.6	4.5
VLF10040T-100M3R8	10	±20	100	33	28	3.8	3.8
VLF10040T-150M3R1	15	±20	100	42	36	3.1	3.3
VLF10040T-220M2R5	22	±20	100	58	50	2.5	2.8
VLF10040T-330M2R1	33	±20	100	93	80	2.1	2.2
VLF10040T-470M1R7	47	±20	100	124	108	1.7	1.9
VLF10040T-680M1R4	68	±20	100	178	155	1.4	1.6
VLF10040T-101M1R2	100	±20	100	248	216	1.2	1.3
VLF10040T-151MR99	150	±20	100	394	343	0.99	1.1
VLF10040T-221MR81	220	±20	100	537	467	0.81	0.9
VLF10040AT-331MR67	330	±20	100	870	757	0.67	0.7

<sup>\*</sup> Rated current: Value obtained when current flows and the temperature has risen to 40°C or when DC current flows and the nominal value of inductance has fallen by 30%, whichever is smaller.

• Operating temperature range: -40 to +105°C (Including self-temperature rise)

<sup>•</sup> Conformity to RoHS Directive: This means that, in conformity with EU Directive 2002/95/EC, lead, cadmium, mercury, hexavalent chromium, and specific bromine-based flame retardants, PBB and PBDE, have not been used, except for exempted applications.