Surface Mount WiMAX Antenna (2800MHz)

AMCA31-2R800G-S1F-T



RoHS / RoHS II Compliant

• Wireless application - WiMAX (2.800GHz)

• Alternative to larger PCB solution

• User Equipments (UE), e.g. dongles, modems.

APPLICATIONS:

Sunspot analysis



3.2 x 1.6 x 1.2mm

Moisture Sensitivity Level (MSL) - MSL = 1

FEATURES:

- 2800MHz, Bandwidth ≥150MHz
- Suitable for RoHS compliant reflow
- Gain 0.5dBi (Peak) / -1dBi (Average)
- VSWR <2:1
- Small size $-3.2 \times 1.6 \times 1.2 \text{mm}$ (0.125 x 0.62 x 0.047 inch)
- Non Ground Mounting type.
- Power Handling 3W Max
- Matched to 50 Ohm.

STANDARD SPECIFICATIONS

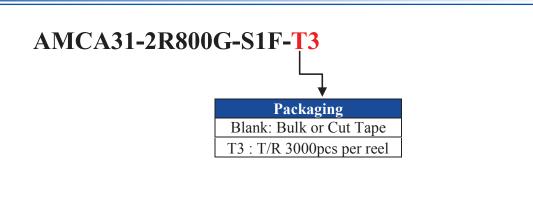
Maximum Ratings

Item	Value
Operating Temperature Range	-40°C to + 85°C
Storage Temperature Range	-10°C \sim +40 and RH °C 70% (Max.)

Electrical Characteristics

Item	Spec
Frequency	2800MHz
Bandwidth	≥100 MHz
Peak Gain	0.5 dBi typ.
Average Gain	-1 dBi typ
VSWR	<2:1
Impedance	50 Ohm
Power Capability	3W max

PART IDENTIFICATION:






Surface Mount WLAN Antenna (2800MHz)

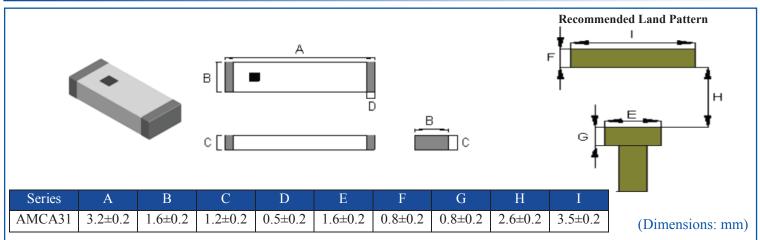
AMCA31-2R800G-S1F-T



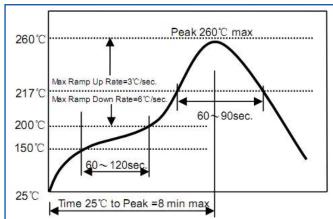


3.2 x 1.6 x 1.2mm

OUTLINE DIMENSIONS:



REFLOW PROFILE:

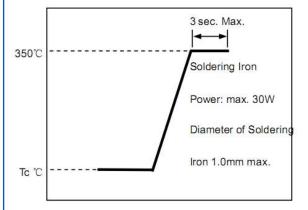


- Preheat condition: 150 ~200 /60~120°C sec.
- Allowed time above 217°C: 60~90sec.
- Max temp: 260°C
- Max time at max temp: 10sec.
- Solder paste: Sn/3.0Ag/0.5Cu
- Allowed Reflow time: 2x max

[Note: The reflow profile in the above table is only for qualification and is not meant to specify board assembly profiles. Actual board assembly profiles must be based on the customer's specific board design, solder paste and process, and should not exceed the parameters as the Reflow profile shows.]

MANUAL SOLDERING

Pre-heating Temperature: 120°C, 60°C ~ 300 sec.



- Iron soldering power: Max.30W.
- Pre-heating: 150 / 60 sec. °C.
- Soldering Tip temperature: 350 Max. °C.
- Soldering time: 3 sec Max.
- Solder paste: Sn/3.0Ag/0.5Cu.
- Max 1 times for iron soldering.
- Soldering Temperature: 340°C±5°C, 5sec max per each terminal.

[Note: Take care not to apply the tip of the soldering iron to the terminal electrodes.]




REVISED: 05.17.2017

ABRACON IS

Surface Mount WLAN Antenna (2800MHz)

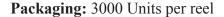
AMCA31-2R800G-S1F-T

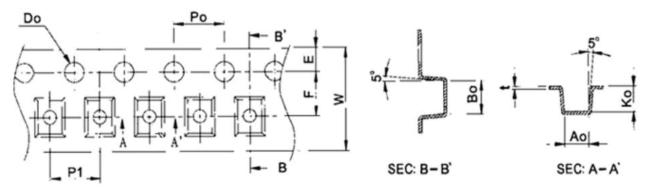




3.2 x 1.6 x 1.2mm

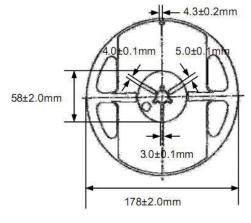
TAPE & REEL:

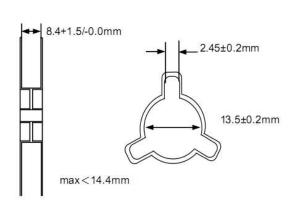




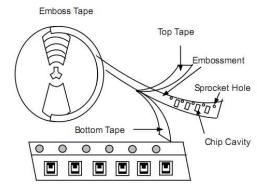
\mathbf{W}	8.0 ± 0.10	D0	1.50 +0.10 / -0.0
P1	4.0±0.10	P0	4.0±0.10
E	1.75±0.10	K0	1.50±0.10
F	3.50±0.15	A0	1.80±0.10
В0	3.50±0.10	t	0.22±0.10

Reel Dimensions





Mounting Direction of Tape on Reel



Note: The sprocket holes are to the right as the tape is pulled toward the user.

(Dimensions: mm)

ATTENTION: Abracon Corporation's products are COTS – Commercial-Off-The-Shelf products; suitable for Commercial, Industrial and, where designated, Automotive Applications. Abracon's products are not specifically designed for Military, Aviation, Aerospace, Life-dependant Medical applications or any application requiring high reliability where component failure could result in loss of life and/or property. For applications requiring high reliability and/or presenting an extreme operating environment, written consent and authorization from Abracon Corporation is required. Please contact Abracon Corporation for more information.

