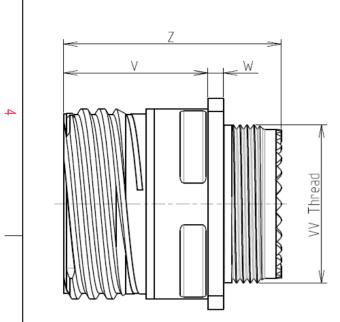
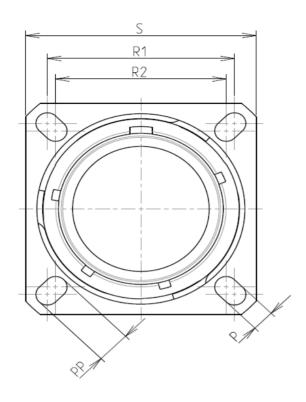
Ŧ	G	нт — — — — — — — — — — — — — — — — — — —	m	0







Keying Shown as example

CHARACTERISTICS

-Mass

BASIC SERIES:

SHELL SIZE : 11

Н

ယ

-Standard : Based on MIL-DTL-38999 Series III

	-Shell Material	: Stainless Steel		
	-Shell Plating	: Nickel		
	-Insulator	: Thermoplastic		
	-Contacts	: Copper Alloy		
	-Seals & Grommet	: Silicon Elastomer		
Ν	-Contact Plating	: Gold over copper Alloy 0.8µm minimum		
	-Durability	: 500 Mating cycles		
	-Delivered without Souriau contacts			
	-Temperature Range	65°C to +200°C		
	-Salt Spray	: 500 hours		

: 28.41 g ± 10%

8D 0

11

S


98

Ρ

D

L

Connector dimension		
Dim	Nominal	
Р	3.25±0.2	
PP	4.93±0.2	
R1	20.62	
R2	18.26	
S	26.2±0.3	
V	20.83+0/-1.25	
W	2.1/2.5	
Z	31.5 Max	
VV THREAD	M15x1-6g	



NA SHELL TYPE : Square Flange Receptacle Delivered W/O Contacts ±---CONTACT TYPE : Standard Crimp Contact ORIENTATION : D **SOURIAU** WWW.SOURIAU CONTACT TYPE : PIN(500 Matings) SOURIA FORMAT PLATING : S = Nickel CONTACT LAYOUT : 11-98 A3 8D0115 С G F Е D

0		Ξ		:	Þ	_
						4
LAY	YOUT SHOWN AS EXA	AMPLE				3
SOURIAU shall not be liable for any non-conformity or damage due to a use of the Products which does not comply with the Specifications issued by either of the Parties or by a third party (professional recommendation, technical notice.) Country Jurisdiction & Control List FR Not Listed						2
P rst Release	N: 8D011S9	8PDL				
Latest modificatio	n - by				MOD N°	
Date:	Stainless Stee	el Recepta		er drawin eries	G	
$] \bigoplus$	General linear Tolerances: ±		NPRD:	5 / PROJECT 859		1
WWW.SOURIAU.COM This document is the property of SOURIAU it must not be reproduced or communicated without permission						
	SOURIAU I 8D011S98		1		SHEET	
С	00011390	B			A	J

		۵	٣	m	D	0	
		Contact Layout					Panel Cutout
4	-×($ \begin{array}{c} & & & \\ & & & & \\ & & & \\ & & & \\ & & & \\ & & & \\ & & & \\ & & & \\ & & & \\ & & & \\ & & & \\ & & & \\ & & & \\ & & & \\ & & & & \\ & & & \\ & & & \\ & & & \\ & & & \\ & & & \\ & & & \\ & & & \\ & $			A	SQUARE FLANGE RECEPTACLE (TY REAR MOUNTING	
	Conti positi ID A B C D E F Shell Arrangement Numb size no.	Jon (mm) X-axis (mm) Y-axis (mm) +.000 (0.00) +.130 (3.30) +.130 (3.30) +.000 (0.00) +.005 (1.65) 113 (2.87) 065 (1.65) 113 (2.87) 130 (3.30) +.000 (0.00) +.000 (0.00) +.000 (0.00) er of Size Service Contact Supersedes]		R 71		
ى	11 -98 6	20 I All MS20050-98]				Dim ØA ØAA R1 ØT
						the Specifications is	the Products whi sued by either of
22							Country FR I: 8D011S
					A 07-10-20 ISS DATE Designed By:	16 First Release Latest modification Date:	- by
-					SCALE NA		General linear Tolerances: ±
			-	-	FORMAT A3		SOURIAU.CO SOURIAU 8D011S9
	Н	G	F	E	D	C	I

