GlobTek, Inc. Drawing Title: Female barrel, 5.5 x 2.5 x 11mm with spring contact and locking notch to MOLDED STRAIN RELIEF WITH 38MM ROJ AND 8 RIJ +, GT Cable #SIL18-2: 18 / 2 Conductors, 5.5mmmm www.globtek.com RUBBER WIRE, 150 Deg.C, V, BLUE/BROWN, Approvals: , 1830mm, GlobTek Black Model No. Power Cord Model No. Power Cord			
Tel. (201) 784-1000	Part No./Ordering No. LCP6186FSILI-SR(R)	Rev B1	
Fax (201) 784-0111			

CUSTOMIZED LENGTHS, COLORS, CABLE TYPES, TERMINATIONS/PLUGS/RECEPTACLES AVAILABLE UPON REQUEST. ADDITIONAL PLUG OPTIONS ARE AVAILABLE AT https://www.globtek.com/connectors/ STANDARD PLUGS AND CONNECTORS CAN BE SEEN ONLINE AT https://www.globtek.com/connectors/ ACTUAL CONNECTORS, OVERMOLDS, FERRITES MAY VARY SLIGHTLY FROM THE PICTURE BELOW DIMENSIONS ARE IN MM UNLESS SPECIFIED OTHERWISE

In Addition to GlobTek Inc.'s renewed ISO9001:2008 - Quality Management System Certification, GlobTek Inc. is now certified to:

ISO13485:2003 - Medical Devices Quality Management System Certification ISO14001:2004 - Environmental Management System Certification

ISO Certificates are available online at <u>https://www.globtek.com/iso-certificates/</u> Prop 65 Statement:https://en.globtek.com/prop-65-statement.pdf

The acceptance of this specification and use of the product described in this document indicates the acceptance and binding of the customer to Globtek TERMS AND CONDITIONS (attached to the end of this document), which supersede all other agreements, terms, and conditions (<u>https://en.globtek.com/terms-and-conditions/</u>).

The purchaser of this product (Customer) agrees that it is their sole responsibility to determine suitability/fitness of the product described in this specification for their application and to take precautions for protection against any hazards attendant to the handling and use of the product.

Footnote:

GlobTek Inc. will not be liable for the safety and performance of these power supplies if unauthorized access and repair occurs. End user should consult applicable UL, CSA or EN standards for proper installation instruction.

Limitation of Use:

GlobTek products are intended for use with commercial, medical, and/or industrial equipment only. GlobTek product are not authorized for use as mission critical components in life support hazardous environment, nuclear or aircraft applications without prior written approval from the CEO of GlobTek Inc. Contents of this document are subject to change without prior notice.

Customer Approval of Specification:

Please approve, sign and send back to GlobTek so we can complete order processing.

A delay in receipt of this form will delay delivery schedule.

Company Name:	Customer P/N:
Quote Number:	Date:
Authorized Representative Name:	Authorized Representative Signature:

PROPRIETARY INFORMATION

PROPRIETARY OF GLOBTEK, INC. ANY REPRODUCTION, DISCLOSURE OR USE OF THIS DRAWING, IN WHOLE OR IN PART, IS HEREBY PROHIBITED EXCEPT AS SPECIFIED IN WRITING BY GLOBTEK, INC. © GlobTek, Inc. 2012 - 2023 guest /08/07/2023 12:59:35 PM

GlobTek, Inc. www.globtek.com	Drawing Title: Female barrel, 5.5 x 2.5 x 11mm with spring contact and locking notch to MOLDED STRAIN RELIEF WITH 38MM ROJ AND 8 RIJ +, GT Cable #SIL18-2: 18 / 2 Conductors, 5.5mmm OD, SILICON RUBBER WIRE, 150 Deg.C, V, BLUE/BROWN, Approvals: , 1830mm, GlobTek Black		
U U	Model No. Power Cord		
Northvale, NJ 07647			
Tel. (201) 784-1000	Part No./Ordering No. LCP6186FSILI-SR(R)	Rev B1	
Fax (201) 784-0111			

CUSTOMIZED LENGTHS, COLORS, CABLE TYPES, TERMINATIONS/PLUGS/RECEPTACLES AVAILABLE UPON REQUEST. ADDITIONAL PLUG OPTIONS ARE AVAILABLE AT https://www.globtek.com/connectors/ STANDARD PLUGS AND CONNECTORS CAN BE SEEN ONLINE AT https://www.globtek.com/connectors/ ACTUAL CONNECTORS, OVERMOLDS, FERRITES MAY VARY SLIGHTLY FROM THE PICTURE BELOW DIMENSIONS ARE IN MM UNLESS SPECIFIED OTHERWISE

REVISION HISTORY

REV	DESCRIPTION	SUB	DATE	APPROVED
B1	MOVE TO NEW FORMAT AND ADD DIMENSIONAL DETAILS.	DR	04/22/2020	QA
В	UPDATE SR TO GTM21097 TYPE, RFS. 18627, BS	DR	05/03/2010	QA
А	INITIAL RELEASE, RFS. 17954, CH	DR	01/20/2010	QA

Cordset Information:

CordsetColor:GlobTek Black

Cord Length (mm):1830

NOTES:

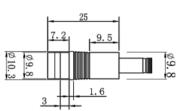
PROPRIETARY INFORMATION

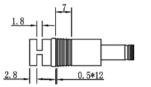
PROPRIETARY OF GLOBTEK, INC. ANY REPRODUCTION, DISCLOSURE OR USE OF THIS DRAWING, IN WHOLE OR IN PART, IS HEREBY PROHIBITED EXCEPT AS SPECIFIED IN WRITING BY GLOBTEK, INC. © GlobTek, Inc. 2012 - 2023

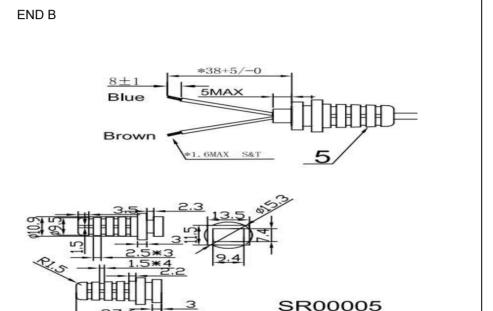
GlobTek, Inc. Drawing Title: Female barrel, 5.5 x 2.5 x 11mm with spring contact and locking notch to MOLDED STRAIN RELIEF WITH 38MM ROJ AND 8 RIJ +, GT Cable #SIL18-2: 18 / 2 Conductors, 5.5 www.globtek.com RUBBER WIRE, 150 Deg.C, V, BLUE/BROWN, Approvals: , 1830mm, GlobTek Black Model No. Power Cord Model No. Power Cord			
Tel. (201) 784-1000	Part No./Ordering No. LCP6186FSILI-SR(R)	Rev B1	
Fax (201) 784-0111			

CUSTOMIZED LENGTHS, COLORS, CABLE TYPES, TERMINATIONS/PLUGS/RECEPTACLES AVAILABLE UPON REQUEST. ADDITIONAL PLUG OPTIONS ARE AVAILABLE AT https://www.globtek.com/connectors/ STANDARD PLUGS AND CONNECTORS CAN BE SEEN ONLINE AT https://www.globtek.com/connectors/ STANDARD PLUGS AND CONNECTORS CAN BE SEEN ONLINE AT https://www.globtek.com/connectors/ ACTUAL CONNECTORS, OVERMOLDS, FERRITES MAY VARY SLIGHTLY FROM THE PICTURE BELOW DIMENSIONS ARE IN MM UNLESS SPECIFIED OTHERWISE

END A







PROPRIETARY INFORMATION

PROPRIETARY OF GLOBTEK, INC. ANY REPRODUCTION, DISCLOSURE OR USE OF THIS DRAWING, IN WHOLE OR IN PART, IS HEREBY PROHIBITED EXCEPT AS SPECIFIED IN WRITING BY GLOBTEK, INC. © GlobTek, Inc. 2012 - 2023 guest /08/07/2023 12:59:35 PM

GlobTek, Inc. www.globtek.com	Drawing Title: Female barrel, 5.5 x 2.5 x 11mm RUBBER WIRE, 150 Deg.C, V, BLUE/BROWN,		RELIEF WITH 38MM ROJ AND 8 RIJ +, GT Cable #SIL18-2: 18 / 2 Cond	uctors, 5.5mmmm OD, SILICC	
186 Veterans Drive,	Model No. Power Cord				
Northvale, NJ 07647 Fel. (201) 784-1000 Fax (201) 784-0111	Part No./Ordering No. LCP6186FSIL	I-SR(R)		Rev B1	
ttps://www.globtek.cor	n/connectors/ STANDARD PLUGS AND		UPON REQUEST. ADDITIONAL PLUG OPTIONS ARE A tps://www.globtek.com/connectors/ ACTUAL CONNECTO IFIED OTHERWISE		
End A		Cable	End B		
Code:L-DC00047		Code:SIL18-2	Code:SR DC00005 38MM		
Description:Female barrel, 5.5 x 2.5 x 11mm with spring contact and locking notch		Description:GT Cable #SIL18-2: 18 / 2 Conductors, 5.5mmmm Description:MOLDED STRAIN RELIEF WITH 38MM ROOD, SILICON RUBBER WIRE, 150 Deg.C, V, BLUE/BROWN, AND 8 RIJ +			
Rating (V):54		Approvals:	Rating (V):54		
Rating (A):7.0		Color:GlobTek Black	Rating (A):7.0		
Gender:Female		Wire Gauge(AWG):18	Gender:Female		
Overmolded:Yes		Cond:2	Overmolded:Yes		
		Type:SILICON RUBBER WIRE			
		Temperature:150° C			
		Amps: Volts:			
		OD:5.5mm			
		ConductorsColors:BLUE/BROWN			
Overall cable rating:5	54V/7A				
Plug Approvals		Cable Approvals	Connector Approvals		
AGENCY ONLINE D	OCUMENTS http://en.g	lobtek.com/cordsets/			
RoHS/RoHS3 Declar	ration https://ww	w.globtek.com/pdf/rohs_cert/01t3000002p8z	mAAA		
REACH Declaration	https://ww	w.globtek.com/pdf/iso_certificates/REACH.pdf			
Conflict Minerals Dec	claration <u>https://ww</u>	w.globtek.com/pdf/conflict-minerals.pdf			
Prop 65 Statement	https://en	globtek.com/prop-65-statement.pdf			
CE.UKCA.Cord	https://glc	btek.secure.force.com/spec/ec_decl_product (model family incl cord?id=01t30000002p8zm		
CE.UKCA.Cord	https://glc		model_family_incl_cord?id=01t30000002p8zm Y rating before ordering.		

PROPRIETARY INFORMATION

PROPRIETARY OF GLOBTEK, INC. ANY REPRODUCTION, DISCLOSURE OR USE OF THIS DRAWING, IN WHOLE OR IN PART, IS HEREBY PROHIBITED EXCEPT AS SPECIFIED IN WRITING BY GLOBTEK, INC. © GlobTek, Inc. 2012 - 2023

GlobTek, Inc.	Drawing Title: Female barrel, 5.5 x 2.5 x 11mm with spring contact and locking notch to MOLDED STRAIN RELIEF WITH 38MM ROJ AND 8 RIJ +, GT Cable #SIL18-2: 18 / 2 Conductors, 5.5mmmm OD, SILICON				
www.globtek.com	RUBBER WIRE, 150 Deg.C, V, BLUE/BROWN, Approvals: , 1830mm, GlobTek Black				
186 Veterans Drive,	Model No. Power Cord				
Northvale, NJ 07647 Tel. (201) 784-1000 Fax (201) 784-0111	Part No./Ordering No. LCP6186FSILI-SR(R)	Rev B1			
	HS, COLORS, CABLE TYPES, TERMINATIONS/PLUGS/RECEPTACLES AVAILABLE UPON REQUEST. ADDITIONAL PLUG OPTIONS ARE AVA				
	<u>m/connectors/</u> STANDARD PLUGS AND CONNECTORS CAN BE SEEN ONLINE AT <u>https://www.globtek.com/connectors/</u> ACTUAL CONNECTOR SLIGHTLY FROM THE PICTURE BELOW DIMENSIONS ARE IN MM UNLESS SPECIFIED OTHERWISE	S, OVERMOLDS,			
	SLIGHTLY FROM THE PICTURE BELOW DIMENSIONS ARE IN MM UNLESS SPECIFIED OTHERWISE				
Hanking: Description:					
Image:					
	Customizations (notes in this section supersede the values shown in the standard spec):				
WIRING:					
CENTER OF BARRE					

PROPRIETARY INFORMATION

PROPRIETARY OF GLOBTEK, INC. ANY REPRODUCTION, DISCLOSURE OR USE OF THIS DRAWING, IN WHOLE OR IN PART, IS HEREBY PROHIBITED EXCEPT AS SPECIFIED IN WRITING BY GLOBTEK, INC. © GlobTek, Inc. 2012 - 2023