

T3PS3000 Data Sheet

Programmable DC Power Supply

Power with Confidence

32 Volts – 3.2 Amps – 220 Watts





Tools for Improved Debugging

- 3 Independent isolated outputs 32 V/3.2 Ax2, 2.5 V/3.3 V/5 V 3.2 Ax1, total 220 W.
- High Resolution, High Precision Output 5 digits Voltage, 4 digits Current Display, Minimum Resolution: 1 mV/1 mA.
- 3 output modes: Series, Parallel and Independent.
- 4.3 inch (10.92 cm) color TFT-LCD 480 x 272 display.
- Graphical display interface with waveform display function.
- Intelligent temperature controlled cooling fan.

- More application coverage from a single power supply.
- Excellent setting and read back accuracy.
- Combine two channels into one for greater power output flexibility.
- Clear and flexible display aids ease of use.
- View waveform shape and timing settings.
- Quieter operation by reducing fan speed during low load usage.

Key Specifications

Independent Output Operation	0 V - 32 V, 3.2 A x 2, 2.5V/3.3 V/5 V x 1, 3.2 A	
Parallel Output Operation	0 V - 32 V, 6.4 A x 1, 2.5 V/3.3 V/5 V x 1, 3.2 A	
Series Output Operation	0 V - 64 V, 3.2 A x 1, 2.5 V/3.3 V/5 V x 1, 3.2 A	
Maximum Power	220 Watts	
Connectivity	USB Device, LAN	
Remote Control	SCPI, LabView Driver	

PRODUCT OVERVIEW

Teledyne Test Tools new T3PS3000 is a Linear Programmable DC Power Supply with a 4.3 inch TFT LCD display. It has three isolated outputs: two adjustable channels and one selectable channel from 2.5 V, 3.3 V, and 5 V with output short and overload protection for each channel. Support for series and parallel operation of the two main channels extends its flexibility beyond the standard specification. The T3PS3000 features include programmability via USB or LAN, a graphical display of power waveforms, and the high resolution numeric display of voltage and current. Typical users are Education, Production, and Design and Development.

FUNCTIONS AND CHARACTERISTICS


High Resolution and High Precision Output

The highest resolution of 1 mV / 1 mA provides excellent setting and read back accuracy. This ensures accurate output even with very with small changes in voltage or current.



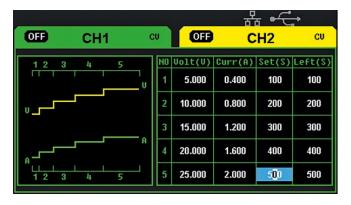
Series / parallel / independent output configurations

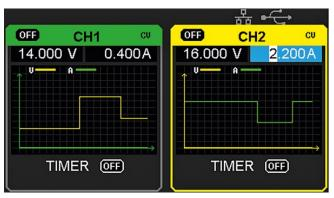
Teledyne Test Tools T3PS3000 supports series and parallel output configurations allowing the two main channels to be combined into one output with more power output capability, extending the application range. Alternatively each output can be used independently giving the T3PS3000 maximum configuration flexibility and the widest range of application support.



T3PS3000 displays output waveforms and data tables

Through front panel operation, 5 groups of timing settings and output control settings can be displayed on the built in color TFT LCD display, which provides users a simple power programming function and visual indication of output waveform shape. Further control is available via USB or LAN connection to a PC, providing a full range of communication and control capability.





SPECIFICATIONS

T3PSU3000

Channel		CH1 output voltage: 0 ~ 32 V, output current: 0 ~ 3.2 A		
		CH2 output voltage: 0 ~ 32 V, output current: 0 ~ 3.2 A		
		CH3 output voltage: 2.5 / 3.3 / 5.0 V, output current: 3.2 A		
Display		4.3 inch color TFT-LCD		
		5 digits voltage 4 digits current		
Resolution		1 mV / 1 mA		
Program Accuracy		Voltage ± (0.03 % of reading + 10 mV) Current ± (0.3 % of reading + 10 mA)		
Readback Accuracy		Voltage ± (0.03 % of reading + 10 mV)		
neadback Accuracy		Current Current ± (0.3 % of reading +10 mA)		
Constant Voltage	Line Regulation	≤ 0.01 % + 3 mV		
Mode	Load Regulation	≤ 0.01 % + 3 mV		
	Ripple & Noise	≤ 1 mVrms (5 Hz ~ 1 MHz)		
	Recovery Time	< 50 μs (50 % load change, minimum load 0.5 A)		
Constant Current	Line Regulation	≤ 0.2 % + 3 mA		
Mode	Load Regulation	≤ 0.2 % + 3 mA		
	Ripple & Noise	≤ 3 mArms		
Parallel Mode	Line Regulation	≤ 0.01 % + 3 mV		
	Load Regulation	≤ 0.01 % + 3 mV		
Series Mode	Line Regulation	≤ 0.01 % + 5 mV		
	Load Regulation	≤ 300 mV		
CH3	Output Voltage	(2.5 / 3.3 / 5 V) ± 8 %		
	Line Regulation	≤ 0.01 % + 3 mV		
	Load Regulation	≤ 0.01 % + 3 mV		
	Ripple & Noise	≤ 1 mVrms (5 Hz ~ 1 MHz)		
Locking Key		Yes		
Memory Save / Recall		5 Sets		
Max Output Power		220 W		
Power Source		AC 100 V / 120 V / 220 V / 230 V ± 10 % 50/60 Hz		
Standard Configuration Interface		USB Device, LAN		
Insulation		Case to Terminal ≥ 20 MΩ (DC 500 V)		
		Case to AC line ≥ 30 MΩ (DC 500 V)		
Operating Environment		Outdoor Usage: Elevation: ≤ 2000 m, Environment Temperature 0 ~ 40 °C		
		Relative Humidity ≤ 80 %, Installation Level: II, Pollution Level: 2		
Storage Environment		Environment Temperature: -10 ~ 70 °C, Relative Humidity ≤ 70 %		
Dimension		225 (W) × 143 (H) × 278 (D) mm		
Weight		≈ 8.0 kg		

Ordering information

Product Name	T3PS3000 : 3 channels independent output, min resolution 1 mV / 1 mA, USB Device & LAN, 4.3 inch LCD display
Standard Accessories	USB Cable -1
	Quick Start -1
	Product Certificate -1
	Calibration Certificate -1
	Power cord -1
	Output Test Cord -2 Sets

ABOUT TELEDYNE TEST TOOLS



Company Profile

Teledyne LeCroy is a leading provider of oscilloscopes, protocol analyzers and related test and measurement solutions that enable companies across a wide range of industries to design and test electronic devices of all types. Since our founding in 1964, we have focused on creating products that improve productivity by helping engineers resolve design issues faster and more effectively. Oscilloscopes are tools used by designers and engineers to measure and analyze complex electronic signals in order to develop high-performance systems and to validate electronic designs in order to improve time to market.

The Teledyne Test Tools brand extends the Teledyne LeCroy product portfolio with a comprehensive range of test equipment solutions. This new range of products delivers a broad range of quality test solutions that enable engineers to rapidly validate product and design and reduce time-to-market. Designers, engineers and educators rely on Teledyne Test Tools solutions to meet their most challenging needs for testing, education and electronics validation.

Location and Facilities

Headquartered in Chestnut Ridge, New York, Teledyne Test Tools and Teledyne LeCroy has sales, service and development subsidiaries in the US and throughout Europe and Asia. Teledyne Test Tools and Teledyne LeCroy products are employed across a wide variety of industries, including semiconductor, computer, consumer electronics, education, military/aerospace, automotive/industrial, and telecommunications.

Distributed by:		

Teledyne LeCroy (US Headquarters)

700 Chestnut Ridge Road

Chestnut Ridge, NY. USA 10977-6499

Phone: 800-553-2769 or 845-425-2000

Fax Sales: 845-578-5985 Phone Support: 1-800-553-2769

Email Sales: contact.corp@teledynelecroy.com
Email Support: support@teledynelecroy.com
Web Site: http://teledynelecroy.com/

Teledyne LeCroy (European Headquarters)

Teledyne LeCroy GmbH

Im Breitspiel 11c

D-69126 Heidelberg, Germany

Phone: +49 6221 82700 Fax: +49 6221 834655 Phone Service: +49 6221 8270 85 Phone Support: +49 6221 8270 28

Email Sales: contact.gmbh@teledynelecroy.com
Email Service: service.gmbh@teledynelecroy.com
Email Support: tlc.t3.appsupport.eu@teledyne.com
Web Site: http://teledynelecroy.com/germany

teledynelecroy.com

