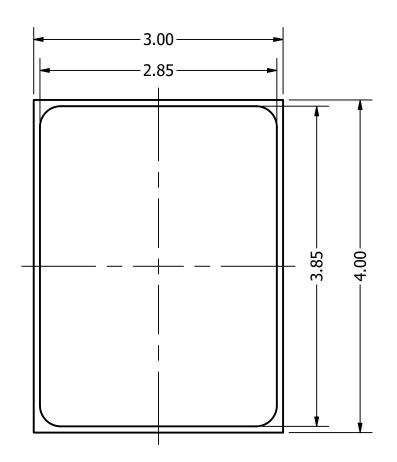


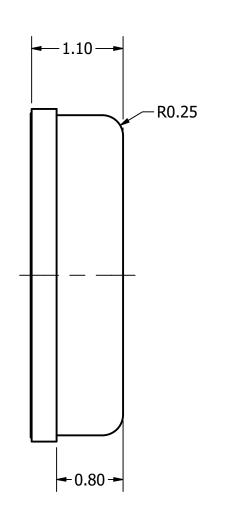
		1	
Part Number:		DRAWN	7/26/2010
MM042	1602 12	CJ	7/26/2018
	2002-13	CHECKED	8/16/2018
		C.H.	0/10/2010
Description:	IC Microphone	APPROVED	0/16/2010
Digital MEM	IS Microphone	C.F.	8/16/2018

This document contains data proprietary to DB Unlimited. Any use or reproduction, in any form, without prior written permission of DB Unlimited is prohibited. All terms and conditions can be found at www.dbunlimitedco.com

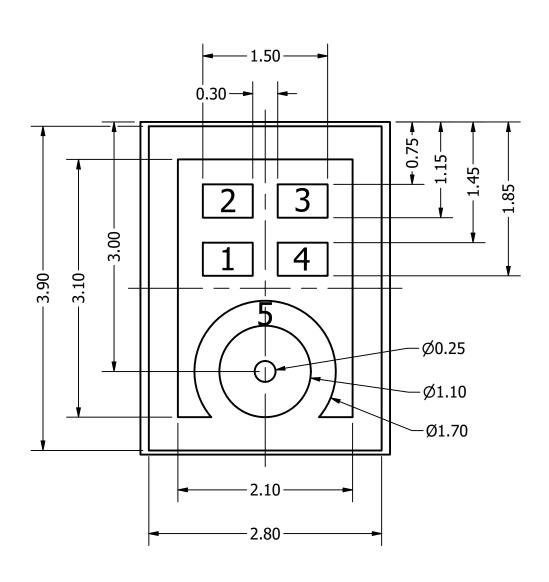
## Top View



## Side View



## **Bottom View**



Pin 1	Pin 2	Pin 3	Pin 4	Pin 5
VDD	DATA	CLOCK	L/R	GND

Items	Specifications	Conditions		VDD DATA CLC	OCK L/R GND			
Directivity	Omnidirectional							
Sensitivity	-26 ± 1	dB						
Frequency Range	100 ~ 10,000	Hz						
Rated Voltage	2	V						
Voltage Range	1.6 ~ 3.6	V		REVISION HISTORY				
Max. Rated Current	640	μΑ	REV	DESCRIPTION	DATE	APPROVED		
Power Supply Rejection	-90	dBFS (A)		Released from Engineering	8/16/2018	C.E.		
Storage Temperature	-40 ~ +105	°C	NOTES					
Operating Temperature	-40 ~ +105	°C		1) All dimensions are in mm unless otherwise noted				
Signal to Noise Ratio	64	dB		2) All tolerances are ± 0.1 mm unless otherwise noted				
Max. Rated Current (SLEEP mode)	4	μΑ		3) All parts meet RoHS 4) Subject to change or redrawn without notice				
Mount Type	Surface Mount							
Connection Method	Surface Mount Pads							
		3	A	2		4		