

## select your fixture





our accessories*				
Accessories Part Number	Description			
1.) GI-ACC-EPSMA	Surface Mounting Arm			
2.) GI-ACC-EPJB	Junction Box			
3.) GI-ACC-EPSSP	Straight Swing Pipe			
4.) GI-ACC-EP25S	25º Degree Pole Support			
5.) GI-ACC-EP90S	90º Degree Pole Support			

optional\*


Eoa	tu i	res	
1021		ires	

- Rated for high temperatures, humidity, dust and vapor locations
- Built for a variety of purposes such as spot light, tunnel light, and general illumination in hazardous locations
- Light weight design
- > Heavy duty and high impact resistance
- > Various installation options for particular applications
- > Non-dimmable

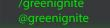
Center Beam fc		Beam Width	
4ft	683fc	11ft	11ft
8ft	170fc	21ft	22ft
12ft	73fc	32ft	33ft
16ft	39fc	43ft	45ft
20ft	26fc	53ft	56ft

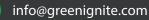






Not all product variations listed on this page may be DLC qualified. Visit www.designlights.org/search to confirm qualification.





 $\times$ 

