

PKB.M0.4TL.NN

SUMMARY

Wires

Low voltage

4

-	

Download

Catalog

Request a quote PCB Eagle Pattern PCB Altium Pattern PCB KiCad Pattern Image is for illustrative purpose only

Series	1P
Termination type	Female print PCB
IP rating	50
AWG wire size	24.00 - 20.00
Cable Ø	0.00 - 0.00 mm
Status	active
Matching parts	PAB.M0.4TL.AC39N

TECHNICAL DETAILS

Mechanics

Shell Style/Model	PK*: Fixed receptacle with two nuts (back panel mounting), straight print contacts
Keying	2 keys (alpha=60; Plug: male contacts; Receptacle: female contacts)
Housing Material	PEI (Polyetherimide), black
Variant	N : Black front nut
Weight	4.78 g
Performance	

Performance

Configuration	1P.M04 : 4 Low Voltage	
Insulator	L: PEEK (UL 94 / V-0/1.5)	
Rated Current	8 Amps	

Specifications

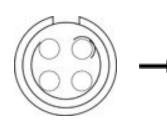
Contact Type: Print (straight) Contact Dia.: 0.9 mm (0.0354in) R (max): 4.5 mOhm Test voltage (kV rms) Contact-contact: 1.2 Air clearance min.: 1.2 mm Creepage distance min.: 1.2 mm

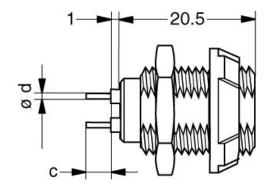
LEMO products and services are provided "as is". LEMO makes no warranties or representations with regard to LEMO product & services or use of them, express, implied or statutory, including for accuracy, completeness, or security. The user is fully responsible for his products and applications using LEMO components.

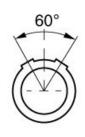
Others

Endurance (Shell): >2000 mating cycles Temp (min / max): -50°C / +170°C F ret (min): 50 N F ret (max): 150 N Steam sterilization: > 100 times (with potting on rear connection)

DRAWINGS







Dimensions

	с	d
mm.	3-5	0.5-0.7
in.	0,12	0,02

RECOMMENDED BY LEMO

Tools

LEMO products and services are provided "as is". LEMO makes no warranties or representations with regard to LEMO product & services or use of them, express, implied or statutory, including for accuracy, completeness, or security. The user is fully responsible for his products and applications using LEMO components.