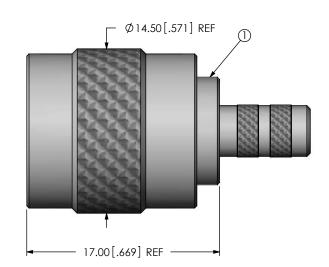
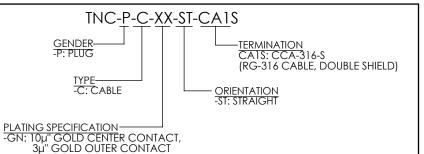
REVISION

DO NOT SCALE FROM THIS PRINT

THIS PRODUCT MANUFACTURED WITH LEAD-FREE PROCESSING **DESIGNED & DIMENSIONED** IN MILLIMETERS[INCHES]





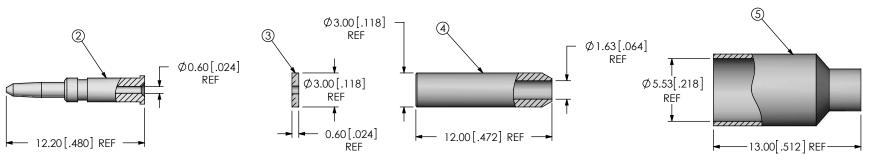


TABLE 1				
ITEM	COMPONENT	-GN		
1	SUB ASSEMBLY	SUB-TNC-P-C-N-ST-CA1		
2	PIN	TNC-PIN-001-G		
3	INSULATOR	TNC-INS-001		
4	FERRULE 1	TNC-FER-001-N		
5	FERRULE 2	TNC-FER-005-N		

- 1. REPRESENTS A CRITICAL DIMENSION.
- 2. PRODUCT TO BE PACKAGED PER PACKING STANDARD CO-RF-WI-3040-M. TRAY: TY-BNC002-1
- COVER: TY-BNC002-2 36 PARTS PER TRAY(1 PARTS PER POCKET). 3. PIN & FERRULE TO BE PACKAGED SEPARATELY.

1	UNLESS	OTHERWISE	SPECIFIED
	DIMENSIONS	ARE IN MILLIA	NETERS [INCH

TOLERANCES ARE: DECIMALS ANGLES .X: ±0.3 [.01] .XX: ±0.13 [.005] 5° .XXX: ±0.051 [.0020]

PROPRIETARY NOTE THIS DOCUMENT CONTAINS INFORMATION CONFIDENTIAL AND PROPRIETARY TO SAMTEC, INC. AND SHALL NOT BE REPRODUCED

100µ" NICKEL REMAINING PARTS

(SEE TABLE 1)

OR TRANSFERRED TO OTHER DOCUMENTS OR DISCLOSED TO OTHERS OR USED FOR ANY DISCLOSED TO CHIERS OR USED FOR ANY
PURPOSE OTHER THAN THAT WHICH IT WAS
OBTAINED WITHOUT THE EXPRESSED WRITTEN
CONSENT OF SAMTEC, INC.

SHELL, FERRULE: BRASS CONTACT: BRASS DIELECTRIC: PTFE **GASKET: SILICONE**



PHONE: 812-944-6733 FAX: 812-948-5047 e-Mail info@SAMTEC.com

TNC STRAIGHT CABLE PLUG, RD316 - 50 OHM

TNC-P-C-XX-ST-CA1S

BY: ALVIN W

06/27/2013

SHEET 1 OF 2

