TRIM TRIO® screw termination contacts



Features

- Only a standard screwdriver is needed to fit the wires to the contacts
- Contact accepting a wide range of wires
- Rapid mating with 1/3 turn with an audible & sensitive "click"
- Dynamic IP68/69K water protection
- Rapid & secure mating min 250 mating cycles
- High salt spray resistance
- Male connectors have a grounding contact
- RoHS compliant

Applications

- Tunnel fans
- Videosurveillance
- Traffic control
- Parking detection systems
- Meteorological measurement systems and there is more

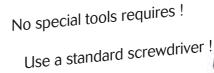
UTS with screw contact termination is perfect for field installation

Description

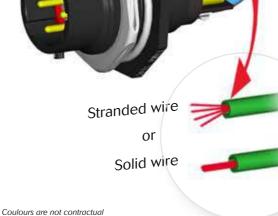
UTS, part of the well-known TRIM TRIO® interconnection system

UTS series with screw termination contacts combines extreme sealing performance, rapid & secure connector mating with the ease of wire termination.

It requires no special skills or tools. Only a standard screwdriver is needed to fit the wires to the contacts, making it incredible userfriendly and suitable for any field installation.




Just fit the wires to the connector!



UTS: your first choice in waterproof connectors!



TRIM TRIO® screw termination contacts



Technical characteristics

Mechanical

Durability 250 cycles
Thermal shock Per MIL-std 1344 method 1003

Screw tightening torque 40 Ncm

Electrical

 $\begin{array}{ll} \bullet \text{Current rating} & 13 \text{ Amp} \\ \bullet \text{ Insulation resistance} & 5000 \text{ M}\Omega \text{ min} \\ \bullet \text{ Test potential} & 2000 \text{ Vac} \\ \bullet \text{ Wire acceptance} & 0.5 \text{mm}^2 \text{ to } 2.5 \text{mm}^2 \\ \bullet \text{ Rated voltage} & 320 \text{ V class III, PD 2} \\ \end{array}$

per **VDE0110** (IEC 60664-1)

• Rated voltage per UL1977 type 2 500 V

Environmental

Operating temperature
 Flammability rating
 Sealing (mated)
 UV resistant
 From -40°C to +105°C
 UL94V0 and
 NFF16102 level 2
 Dynamic IP68/69K
 Sun and moisture as per ISO 4892

Salt spray resistance

Material

Connectors + backshells

Contacts

Thermoplastic
High conductive
copper alloy

500 hours

Min 0.4µm gold plating

RoHS compliant

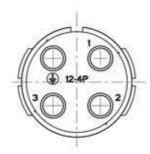


Connector accommodation

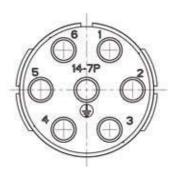
UTS connectors with screw termination contacts are fully intermateable and interchangeable with the UTS crimp and solder versions. (refer to UTS catalog or www.souriau.com).



Available arrangements







Size 14-7 6 + Grounding

TRIM TRIO® screw termination contacts

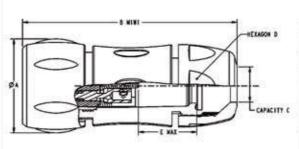
Range presentation

Plug

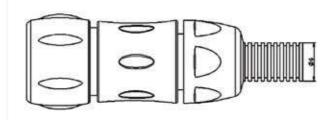


UTS6JC124PSCR (male) UTS6JC124SSCR (female)

UTS6JC147PSCR (male) UTS6JC147SSCR (female)



Shell size	12	14			
Layout	4 (3+1)	7 (6+1)			
ØA	29.7	34.6			
B min.	66.7	71.5 7.0/14.0 5.0/12.0 26.0			
Capacity C / Standard	5.0/12.0				
Capacity C / Reducing seal	3.0/9.0				
Hexagon D	24.0				
E max. female	22.8	26.7			
male	15.1	18.95			



The standard plug and In-line receptacle (see below) can be fitted with a flexible conduit - not delivered by SOURIAU.

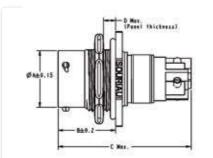
For all other requests, please consult the factory.

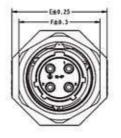
Jam nut receptacle

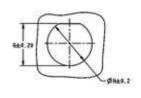


UTS7124PSCR (male) UTS7124SSCR (female)

UTS7147PSCR (male) UTS7147SSCR (female)







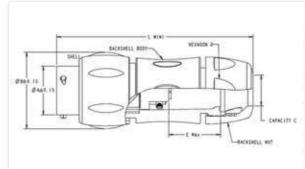
Shell size	Layout	Α	В	C max male	C max female*	D max	E	F	G	Н
12	4 (3+1)	19.0	19.3	46.5	38.3	3.2	31.8	27.0	21.2	22.5
14	7 (6+1)	22.2	19.3	52.5	44.4	3.2	34.9	30.2	24.3	25.7

* Rear mounting only

In-Line receptacle



UTS1JC124PSCR (male) UTS1JC147PSCR (male)



Shell size	12	14		
Layout	4 (3+1)	7 (6+1)		
ØA	19.0	22.2		
В	29.7	34.6		
L mini	74.0	78.5		
E	21.5	26.5		
Capacity C / Standard	5.0/12.0	7.0/14.0		
Capacity C / Reducing seal	3.0/9.0	5.0/12.0		
Hexagon D	24.0	26.0		

Note : all dimensions are in mm

INDUTSSCREFLOZEN 🕲 Copyright - All information in this publication presents only general particulars and shall not form part of any contract. All rights reserved to SOURIAU for changes without prior notification or public announcement

TRIM TRIO® screw termination contacts



Connector family		Receptacle Plug In line	UTS UTS UTS		JC JC	12 12 12	4 4 4	P S P	SCR SCR SCR
Body variation	7 : Jam nut receptacle6 : Cable plug1 : In line receptacle								
Backshell	JC : IP68/69K backshe	ell (only plug + fr	ee han	ging)					
Shell size	12 or 14								
Number of contacts	4 or 7								
Type of contacts	P : male S : female								
Contact termination	SCR : Screw terminatio	n							

Accessories

Receptacle sealing cap



Part numbers : Size 12 : UTS12DCG

Size 14: UTS14DCG

Plug sealing cap



Part numbers:

Size 12: UTS612DCG Size 14: UTS614DCG Colour coding rings



Part numbers for receptacle:

Size 12 : UTS712CCR* Size 14 : UTS714CCR*

* Add G for Green, Y for Yellow, Ro for Red

Part numbers for plug:

Size 12 : UTS612CCR* Size 14 : UTS614CCR*

* Add G for Green, Y for Yellow, Ro for Red

UTS: your first choice in waterproof connectors!

