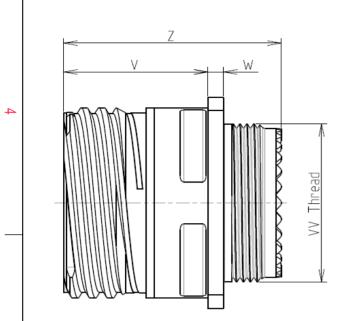
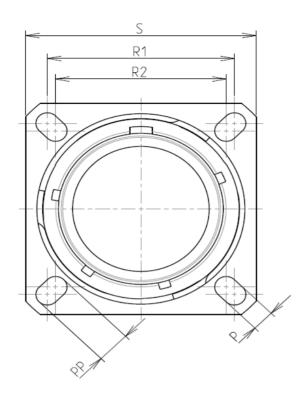

—	G	П	m	0







LAYOUT SHOWN AS

Keying Shown as example

CHARACTERISTICS

ယ

 \sim

-Mass

BASIC SERIES:

SHELL SIZE : 13

PLATING : S = Nickel

Н

SHELL TYPE : Square Flange Receptacle

CONTACT TYPE : Standard Crimp Contact

-Standard : Based on MIL-DTL-38999 Series III

-Shell Material : Stainless Steel : Nickel -Shell Plating -Insulator : Thermoplastic -Contacts : Copper Alloy : Silicon Elastomer -Seals & Grommet -Contact Plating : Gold over copper Alloy 0.8µm minimum -Durability : 500 Mating cycles -Delivered with Souriau contacts and Accessories : -65°C to +200°C -Temperature Range : 500 hours -Salt Spray

: 38.32 g ± 10%

8D 0

G

13

S

08

Ρ

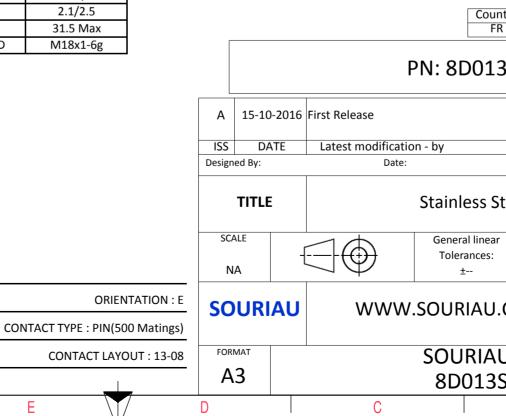
F

Е

Connecto	Connector dimension			
Dim	Nominal			
Р	3.25±0.2			
РР	4.93±0.2			
R1	23.01			
R2	20.62			
S	28.6±0.3			
V	20.83+0/-1.25			
W	2.1/2.5			
Z	31.5 Max			
VV THREAD	M18x1-6g			

Е

SOURIAU shall not be liable for due to a use of the Products the Specifications issued by either (professional recomment



σ		A			
				4	
AS EXAMPLE				3	
any non-conformit					
s which does not co er of the Parties or b adation, technical n	by a third par	ty			
Intry Jurisd	liction & Cont Not Listed	trol List]	2	
.3S08PE					
	CUSTOME	R DRAWING	MOD N°		
Steel Receptacle 8D series					
ar		PROJECT			
		59	perty of	1	
.COM This document is the property of SOURIAU it must not be reproduced or communicated without permission					
U DRG N°			SHEET		
BSO8PE-C		A	-12	J	

		۵	ات	m		0
		Contact Layout				Panel Cutout
4		$ \begin{array}{c} & & & \\ & & & & \\ & & & \\ & & & & \\ & & & \\ & & & & \\ & & & & \\ & & & & \\ & & & & \\ & & & & \\ & & & & \\ & & & & \\ & & & & \\ & & & & \\ & & & & \\ & & & & \\ & & & & \\ & & & & \\ & & & & $			Å	SQUARE FLANGE RECEPTACLE (TYPE 0) REAR MOUNTING
	Com posi II A E CC C C C E F G G H	Jon X-axis (mm) Y-axis (mm) 4 +.065 (1.65) +.157 (3.99) 8 +.170 (4.32) +.000 (0.00) > +.120 (3.05) 120 (3.05) > 170 (4.32) +.000 (0.00) E 120 (3.05) 120 (3.05) 170 (4.32) +.000 (0.00) S 065 (1.65) +.157 (3.99)			~ ~	
ى ع		mber of Size Service Contact Supersedes ntacts contacts rating location 8 20 I All MS20051-8				Dim ØA ØAA R1 ØT
						SOURIAU shall not be liable for any due to a use of the Products whi the Specifications issued by either of (professional recommendati
0						PN: 8D013S
					A 15-10-20 ISS DATE Designed By:	16 First Release
_					TITLE SCALE NA	General linear Tolerances:
					SOURIA	
					FORMAT A3	SOURIAU 8D013SC
	Н	G	F	E	D	C

