

## Switchmode/High Frequency Common Mode Inductors

# UT2024-010

#### **Description:**

Common-mode coils are useful in a wide range of applications for the prevention of electromagnetic interference (EMI) and radio frequency interference (RFI) from power supply lines and for prevention of malfunctioning of various electronic equipments. Features include low leakage flux, high self-resonant frequency, high impedance at applicable frequency and low stray capacitance in section winding. Designed to meet UL, CSA and IEC standards.

### Electrical Specifications (@20°C):

Min.	Inductance	Max. DC (Ω)	Amps
Inductance*	Difference	Resistance	RMS
(mH)	(µН) Мах		
0.45	100	0.13	1.00

<sup>\*</sup>inductance per winding.

#### **Specifications:**

Rated Voltage = 250 VAC
Temperature Rise = 45°C Max
Insulation Resistance = 100M Ω Min
Operating Temperature Range = -20

Operating Temperature Range = -20 to 105°C Dielectric Withstanding Voltage = 2,000 VAC

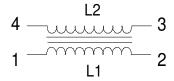
#### **Dimensions:**

W	اــ	Ι	Α	В
.905	.728	.925	.512	.394

Units in inches


Weight: .52 oz.

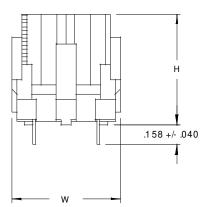
#### **Schematic:**

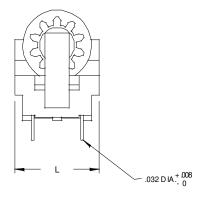


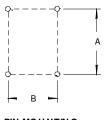
**RoHS Compliance:** As of manufacturing date February 2016, all standard products meet the requirements of 2015/863/EU, known as the RoHS 3 initiative.

\*Upon printing, this document is considered "uncontrolled". Please contact Triad Magnetics website for the most current version. For soldering and washing information please see http://www.triadmagnetics.com/faq.html









PIN MOUNTING

Web: www.TriadMagnetics.com Phone 951-277-0757 Fax 951-277-2757

460 Harley Knox Blvd. Perris. California 92571

Publish Date: June 3, 2019