### 4-Pin Super Flux Red LED Lamp Orca R Series (5mm Dome)

### BIVAR



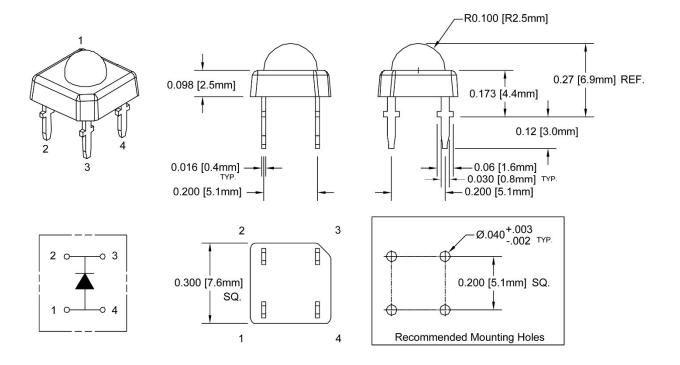
#### R50RED-5-0080

- ◆ RoHS Compliant
- **♦ Low Profile Dome Lens**
- ◆ Automatic Insertion Compatible Tubular Packaging
- Automatic Placement Compatible
- ♦ High Intensity Output
- High Power Efficiency

Bivar R50RED-5-0080 comes with low profile package design incorporating higher forward current to maximize intensity while minimizing the number of LEDs required to achieve uniform and enhanced light distribution. Low power consumption with quick response time means savings in electricity.

Bivar R50RED-5-0080 can be coupled with reflectors or lenses for optimal light distribution needs. Typical applications are automotive exterior lighting, decorative interior or exterior lighting, specialty stage lighting, and electronic signage.

Part Number	Material	Emitted Color	Intensity Typ. mcd	Lens Color	Viewing Angle		
R50RED-5-0080	AlGaInP/GaAs	Red	2000	Water Clear	80°		



#### **Outline Drawings Notes:**

- uume Drawnigs notes.

  1. All dimensions are in inches [millimeters].
  2. Standard tolerance: ±0.010" unless otherwise noted.
  3. Tolerance of overall epoxy outline: ±0.020" unless otherwise noted.
  4. Epoxy meniscus may extend to 0.060" max.







## 4-Pin Super Flux Red LED Lamp Orca R Series (5mm Dome)



#### **Absolute Maximum Ratings**

T<sub>A</sub> = 25°C unless otherwise noted

Power Dissipation	75 mW
Forward Current (DC)	20 mA
Peak Forward Current <sup>1</sup>	160 mA
Electrostatic Discharge ( Class1 )	1000 V
Reverse Voltage	5 V
Operating Temperature Range	-25 - +85°C
Storage Temperature Range	-30 - +80°C
Lead Soldering Temperature ( 3 mm from the base of the epoxy bulb ) 2	260°C

Notes: 1. 10% Duty Cycle, Pulse Width  $\leq$  0.1 msec. 2. Solder time less than 3 seconds at temperature extreme.

#### **Electrical / Optical Characteristics**

T<sub>A</sub> = 25°C & I<sub>F</sub> = 20 mA unless otherwise noted

Emitting Color		Forward oltage (V)¹		Recommend Forward Current (mA)		Reverse Current (µA)	Dominant Wavelength (nm) <sup>2</sup>		Luminous Intensity Iv (mcd) <sup>3</sup>			Viewing Angle 2 Θ ½ (deg)		
	MIN	TYP	MAX	MIN	TYP	MAX	MAX	MIN	TYP	MAX	MIN	TYP	MAX	TYP
Red	1.8	2.1	2.4	10	15	20	10	617	/	627	1500	2000	/	80

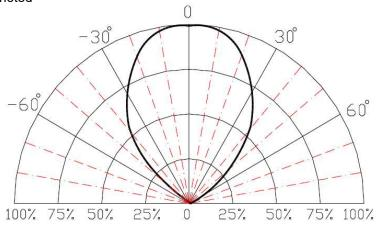
Notes: 1. Tolerance of forward voltage: ±0.05V.

2. Tolerance of dominant wavelength: ±1.0nm.

3. Tolerance of luminous intensity: ±15%

#### **Directivity Radiation**

T<sub>A</sub> = 25°C unless otherwise noted



Relative Luminous Intensity vs. Radiation Angle

Bivar reserves the right to make changes at any time without notice.

# 4-Pin Super Flux Red LED Lamp Orca R Series (5mm Dome)



#### Typical Electrical / Optical Characteristics

T<sub>A</sub> = 25°C unless otherwise noted

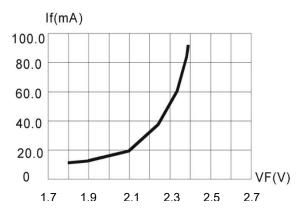


Fig.1 Forward Current vs. Forward Voltage

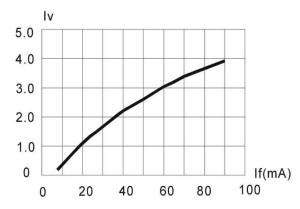


Fig.2 Relative Luminous Intensity vs. Forward Current

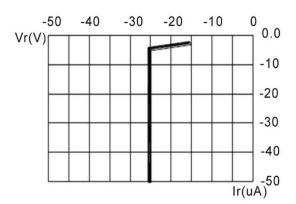
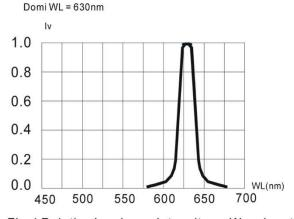


Fig. 3 Reverse Current vs. Reverse Voltage



Half Width = △ ½20nm

Fig.4 Relative Luminous Intensity vs. Wavelength

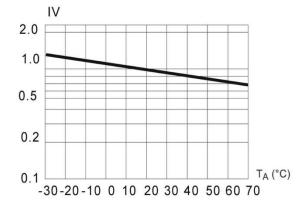


Fig.5 Reverse Luminous Intensity vs. Ambient Temperature

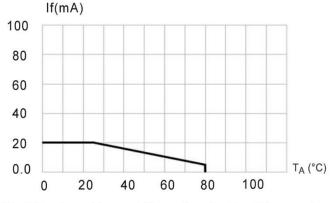
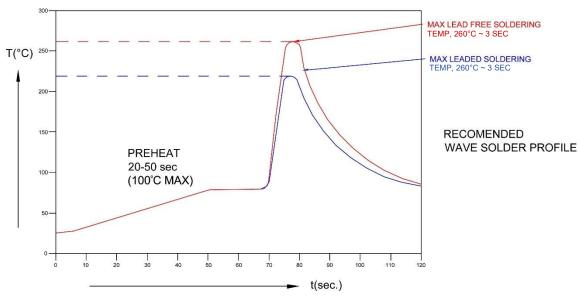


Fig.6 Maximun Forward Current vs. Ambient Temperature

## 4-Pin Super Flux Red LED Lamp Orca R Series (5mm Dome)



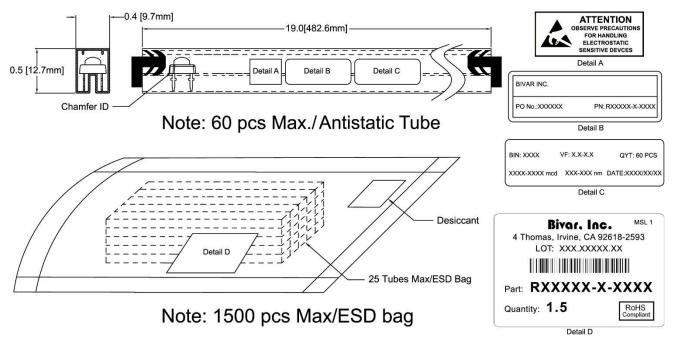
#### Recommended Soldering Conditions



Recommended Lead Free Wave Soldering Profile					
Preheat Temperature: 100°C Max.	Peak Temperature: 260°C Max.				
Preheat Time: 20 ~ 50 Seconds	Solder Time Above 217°C: 3 Seconds Max.				
Note: Turn off top heater at preheat to prevent the lamp body directly exposed to the heat source.					

#### Packaging and Labeling Plan

Bivar Orca R series Super Flux LEDs are packaged in tubes, each of which contains 60 LEDs; and each tube contains a rubber stopper at each end.



Bivar reserves the right to make changes at any time without notice.