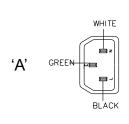
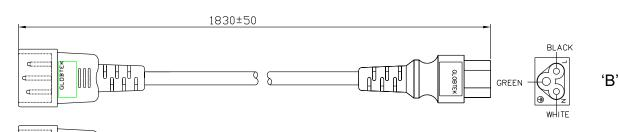
PROPRIETARY INFORMATION:

PROPRIETARY OF GLOBTEK, INC. ANY REPRODUCTION, DISCLOSURE OR USE OF THIS DRAWING, IN WHOLE OR IN PART, IS HEREBY PROHIBITED EXCEPT AS SPECIFIED IN WRITING BY GLOBTEK,INC.

| REVISION | | | | | | | | | |
|----------|--|----------|----------|--|--|--|--|--|--|
| REV | DESCRIPTION | DATE | APPROVED | | | | | | |
| A | INITIAL RELEASE, RFS. 22290, SO | 01/26/12 | BS | | | | | | |
| В | REVISE RATING TO 2.5A/250VAC, RFS. 25082, JN | 07/25/13 | HM | | | | | | |







GENERAL SPECIFICATIONS:

RATING: 2.5A / 250V AC

CABLE TYPE / SIZE: SVT, # 18 AWG, 3 CONDUCTOR

TEMPERATURE RATING: 105° C

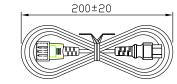
CONDUCTOR COLORS: BLACK / WHITE / GREEN

CABLE JACKET COLOR: BLACK

OVERALL LENGTH (L): $1830 \pm 50 \text{ mm}$ CABLE OUTER DIAMETER: $6.8 \pm 0.1 \text{ mm}$ END 'A' PLUG: IEC 320 / C14 END 'B' IEC 320/C5 APPROVALS PLUG: UL, CSA or cUL APPROVALS CONNECTOR: UL, CSA or cUL

PACKING:

HANKED AND TIED



NOTES:

Contents of this document

prior notice

are subject to change without

1. CORD AND PLUG MUST BE MARKED WITH APPROVAL SYMBOLS AND/ OR FILE NUMBERS.





OR



Foot Note:
Globtek Inc. will not be liable for the safety and performance of these power product if unauthorized access and repair occurs. End user should consult the applicable UL,CSA or EN Standards for proper installation instruction.

Limitation of Use: Globtek product are not authorized for use as mission critical components in life support, hazardous environment, nuclear or aircraft applications without prior written approval from the CEO of Globtek Inc.

| | DASH NO. | | PART NO | REV. | DESCRIPTION | | | | | | NOTES |
|---|------------------|----------------------------------|-------------------|---|-------------|-------------------|-----------------|---------------------------|--|-----------------|-----------|
| | TABULATION BLOCK | | | | | | | | | | |
| | | | DECI .xx + | DLERANCES: CIMALS ANGULAR +/- 0.1 +/- 1* +/005 | | (| | obTek [®] , Inc. | 186 Veterans Dr. No Tel. 201-784-1000 | | |
| Ī | INIT.BY: | SO | DATE: 01/26/12 | MILLIM .xx +/ .xxx +/ | /- 0.3 | ANGULAR +/- 1° | DWG TI | ΓLE: | NORTH AMERICAN | DETACHABLE CORE | OSET |
| ľ | DRAWN: | NF | DATE: 01/26/12 | FSCN G, CC | | SIZE A | MODEL: | | N / A | | REV. B |
| | APRVD: | 9: HM DATE: SCALE: NONE 01/26/12 | | ONE | PART N | O: | 7051456F0712(R) | | SHEET 1/1 | | |