
3M[™] DIP Socket

Stamped and Formed, Dual-Wipe

4800 Series



- Dual leaf, high compression contact provides reliable termination
- Automatic insertion option is compatible with most insertion equipment
- Side and end stackable
- RoHS Compliant. See the Regulatory Information Appendix (RIA) in the "RoHS Compliance" section of www.3mconnector.com for compliance information (RIA E1 and C1 Apply)

Date Modified: April 19, 2011

TS-1099-B Sheet 1 of 2

Physical

MarkingInsulation Material: Polyester Glass Filled

Flammability: UL 94V-0 Color: Black

Contact Material Phosphor Bronze

Underplating: 35μ " [0.89μ m] min. Nickel overall Surface Plating: 135μ " [3.43μ m] min. Matte Tin

Insertion/Withdrawl Forces

Insertion Force: 340 grams max. per contact Withdrawl Force: 80 grams min. per contact

Acceptable Pin Sizes

Diameter: .010" - .011" [0.25 mm - 0.27 mm] Length: .100" - .130" [2.54 mm - 3.30 mm]

Mounting Information

Hole Diameter: .035" - .043" [0.90 mm - 1.10 mm]

Marking None

Electrical

Current Rating: 1A

Insulation Resistance: $5,000 \text{ M}\Omega$ at 500 V_{DC} **Withstanding Voltage:** 100 V_{AC} for 1 minute

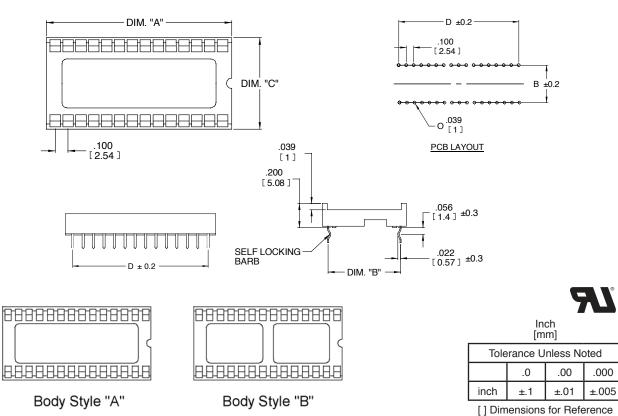
Environmental

Temperature Rating: -25°C to +85°C

Process Rating: 260°C max. wave solder reflow only

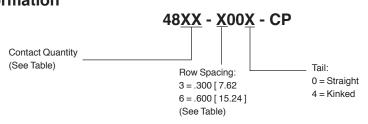
Stamped and Formed, Dual-Wipe

Contact Quantity	Dimension A	Dimension B	Dimension C	Dimension D	Body Style
8	.395 [10.03]	.300 [7.62]	.400 [10.16]	.300 [7.62]	А
14	.695 [17.65]	.300 [7.62]	.400 [10.16]	.600 [15.24]	А
16	.795 [20.19]	.300 [7.62]	.400 [10.16]	.700 [17.78]	А
18	.895 [22.73]	.300 [7.62]	.400 [10.16]	.800 [20.32]	A
20	.995 [25.27]	.300 [7.62]	.400 [10.16]	.900 [22.86]	А
24	1.195 [30.35]	.300 [7.62]	.400 [10.16]	1.100 [27.94]	А
24	1.195 [30.35]	.600 [15.24]	.700 [17.78]	1.100 [27.94]	В
28	1.395 [35.43]	.300 [7.62]	.400 [10.16]	1.300 [33.02]	В
28	1.395 [35.43]	.600 [15.24]	.700 [17.78]	1.300 [33.02]	В
32	1.595 [40.51]	.600 [15.24]	.700 [17.78]	1.500 [38.10]	В
40	1.995 [50.67]	.600 [15.24]	.700 [17.78]	1.900 [48.26]	В
42	2.100 [53.34]	.600 [15.24]	.700 [17.78]	2.000 [50.80]	В
48	2.395 [60.83]	.600 [15.24]	.700 [17.78]	2.300 [58.42]	В



Ordering Information

Note: Suitable for "lead free" wave solder only. NOT FOR REFLOW SOLDER PROCESSES.



TS-1099-B Sheet 2 of 2

Only

Important Notice All statements, technical information, and recommendations related to 3M's products are based on information believed to be reliable, but the accuracy or completeness is not guaranteed. Before using this product, you must evaluate it and determine if it is suitable for your intended application. You assume all risks and liability associated with such use. Any statements related to the product which are not contained in 3M's current publications, or any contrary statements contained on your purchase order shall have no force or effect unless expressly agreed upon, in writing, by an authorized officer of 3M. Warranty; Limited Remedy; Limited Liability. This product will be free from defects in material and manufacture for a period of one (1) year from the time of purchase. 3M MAKES NO OTHER WARRANTIES

INCLUDING, BUT NOT LIMITED TO, ANY IMPLIED WARRANTY OF MERCHANTABILITY OR FITNESS FOR A PARTICULAR PURPOSE. If this product is defective within the warranty period stated above, your exclusive remedy shall be, at 3M's option, to replace or repair the 3M product or refund the purchase price of the 3M product. Except where prohibited by law, 3M will not be liable for any indirect, special, incidental or consequential loss or damage arising from this 3M product, regardless of

3M is a trademark of 3M Company.

the legal theory asserted.

6801 River Place Blvd. Austin, TX 78726-9000

www.3Mconnector.com

U.S.A. 1-800-225-5373

3M Electronics Solutions Division