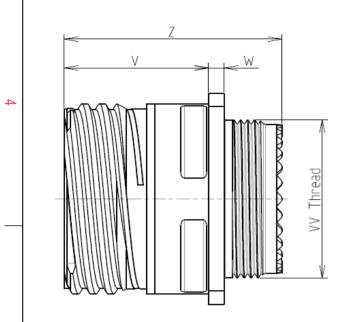
т	۵	н п	т	0







LAYOUT SHOWN AS

Keying Shown as example

CHARACTERISTICS

ယ

 \sim

-Mass

BASIC SERIES:

SHELL SIZE : 11

SHELL TYPE : Square Flange Receptacle

PLATING : Z = Black Zinc Nickel

Н

CONTACT TYPE : Standard Crimp Contact

-Standard : Based on MIL-DTL-38999 Series III

-Shell Material	: Aluminium	
-Shell Plating	: Black Zinc Nickel	
-Insulator	: Thermoplastic	
-Contacts	: Copper Alloy	
-Seals & Grommet	: Silicon Elastomer	
-Contact Plating	: Gold over copper Alloy $0.8 \mu m$ minimum	
-Durability	: 500 Mating cycles	
-Delivered with Souriau contacts and Accessories		
-Temperature Range	-65°C to +175°C	
-Salt Spray	: 500 hours	

: 15.23 g ± 10%

8D 0

G

11

Ζ

35

S

F

Е

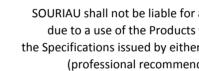
Dim	Nominal
Р	3.25±0.2
PP	4.93±0.2
R1	20.62
R2	18.26
S	26.2±0.3
V	20.83+0/-1.25
W	2.1/2.5
Z	31.5 Max
VV THREAD	M15x1-6g


ORIENTATION : E

CONTACT LAYOUT : 11-35

CONTACT TYPE : SOCKET(500 Matings)

Е





T any non-conformity or damage swhich does not comply with er of the Parties or by a third party idation, technical notice.)	4			
T any non-conformity or damage swhich does not comply with er of the Parties or by a third party idation, technical notice.)				
T any non-conformity or damage swhich does not comply with er of the Parties or by a third party idation, technical notice.)				
any non-conformity or damage s which does not comply with er of the Parties or by a third party indation, technical notice.)	3			
any non-conformity or damage s which does not comply with er of the Parties or by a third party indation, technical notice.)	3			
s which does not comply with er of the Parties or by a third party adation, technical notice.) untry Jurisdiction & Control List				
	2			
.1Z35SE				
MOD N°				
CUSTOMER DRAWING				
um Receptacle 8D series				
Ar NPRDS / PROJECT	1			
COM This document is the property of SOURIAU it must not be reproduced or communicated without permission				
UDRG N° SHEET				
LZ35SE-C 1/2				
BA				

ſ	Ξ	G	г П		D	0
		Contact Layout				Panel Cutout
4	-*($ \begin{array}{c} & & & & \\ & & & & \\ & & & & \\ $			ň.	SQUARE FLANGE RECEPTACLE (TYPE 0) REAR MOUNTING
	2 +085 (2.16) 3 +.138 (3.51) 4 +.138 (3.51) 5 +085 (2.16) 6 +.000 (0.00) 7085 (2.16)	Y-axis (mm) Contact position ID X-axis (mm) Y-axis (mm) +.146 (3.71) 8 138 (3.51) 045 (1.14) +.146 (3.71) 8 138 (3.51) 045 (1.14) +.045 (1.14) 10 085 (2.16) +.118 (3.00) 045 (1.14) 11 +.000 (0.00) +.056 (1.42) 045 (1.14) 11 +.000 (1.00) +.056 (1.02) 118 (3.00) 12 +.049 (1.24) 035 (0.89) 118 (3.00)			2	
	Shell Arrangement Nu size no. co	Applicable to MIL-DTL-38999 only) imber of Size Service Contact Supersedes ontacts contacts rating location 13 22D M All MS27526-35				
ယ						Dim ØA ØAA R1 ØT
	1					
						SOURIAU shall not be liable for any due to a use of the Products whi the Specifications issued by either of (professional recommendati
N						Country FR
						PN: 8D011Z
					A 09-10-20 ISS DATE Designed By:	D16 First Release Latest modification - by Date:
					TITLE	Aluminium
<u> </u>					SCALE NA	General linear Tolerances: ±
					SOURIA	U WWW.SOURIAU.Co
					FORMAT A3	SOURIAU 8D011Z3
L	Н	G	F	E	D	C

