

CKB.015.GLLG

SUMMARY

Wires

| Low voltage | 10 |
|------------------|------------------|
| Fluidic | 1 |
| Series | 2P |
| Series | 28 |
| Termination type | Female solder |
| IP rating | 50 |
| AWG wire size | 30.00 - 22.00 |
| Cable Ø | 0.00 - 0.00 mm |
| Status | active |
| Matching parts | CAB.015.GLA.C72G |



Image is for illustrative purpose only

Download Request a quote Catalog

TECHNICAL DETAILS

Mechanics

| Shell Style/Model | CK*: Fixed receptacle with two nuts (back panel mounting) | |
|-------------------|--|--|
| Keying | 3 keys (alpha=0, gamma=60; Plug: male contacts; Receptacle: female contacts) | |
| Housing Material | PSU (Polysulfone), gray | |
| Weight | 7.44 g | |

Performance

| Configuration | 2P.015 : 1 Fluidic, 10 Low V. |
|---------------|-------------------------------|
| Insulator | L: PEEK for solder contacts |
| Rated Current | 5 Amps |

Specifications

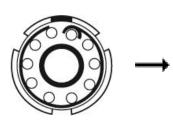
Test voltage (kV rms) Contact-contact: 1.15 Air clearance min.: 0.9 mm Creepage distance min.: 0.9 mm

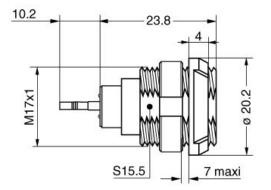
Others

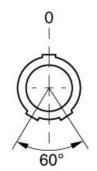
Endurance (Shell): >1000 mating cycles Temp (min / max): -50°C / +150°C

LEMO products and services are provided "as is". LEMO makes no warranties or representations with regard to LEMO product & services or use of them, express, implied or statutory, including for accuracy, completeness, or security. The user is fully responsible for his products and applications using LEMO components.

DRAWINGS







Dimensions

| | Ν | a |
|-----|------|------|
| mm. | 23.8 | 10.2 |
| in. | 0,94 | 0,40 |

RECOMMENDED BY LEMO

Tools

LEMO products and services are provided "as is". LEMO makes no warranties or representations with regard to LEMO product & services or use of them, express, implied or statutory, including for accuracy, completeness, or security. The user is fully responsible for his products and applications using LEMO components.