3VA5280-6EC31-1AA0

Data sheet



circuit breaker 3VA5 UL frame 250 breaking capacity class H 65kA @ 480V 3-pole, line protection TM230, FTAM, In=80A overload protection Ir=80A fixed short-circuit protection Ii=5...10 x In UL 489 SB (naval), 50 °C without connection

Model	
product brand name	SENTRON
product designation	Molded-case circuit breaker
product designation / according to UL file	HFAM
Product version	System protection
design of the load switch / acc. to UL 489 / Heating, Air Conditioning, and Refrigeration circuit breaker (HACR Type)	Yes
design of the overcurrent release	TM230
protection function of the overcurrent release	LI
number of poles	3
General technical data	
power loss [W] / maximum	20.4 W
Active power loss / for rated value of the current / at AC / in hot operating state / per pole	6.8 W
mechanical service life (switching cycles) / typical	20 000
Electrical endurance (switching cycles) / at AC-1 / at 380/415 V 50/60 Hz	8 000
Electrical endurance (switching cycles) / at AC-1 / at 690 V 50/60 Hz	4 000
electrical endurance (switching cycles) / at 480 V	8 000
electrical endurance (switching cycles) / at 600 V	4 000
Neutral conductors / upgradeable/retrofittable	No
ground-fault monitoring version	Without
product function	
 communication function 	No
 other measurement function 	No
Current	
marking / acc. to UL 489 / 100%-rated breaker	No
Max. rated operational current of the frame size	250 A
Courant permanent assigné lu	80 A
operational current	
● at 40 °C	80 A
Switching capacity according to IEC 60947	
switching capacity class of the circuit breaker	Н
design of short-circuit protection	For switching power values in DC networks, see the 3VA molded case circuit breaker device manual; link to be found under Service & Support in the last chapter
Switching capacity according to UL 489	

breaking capacity current	
• at 240 V	100 kA
• at 480 V	65 kA
• at 600 Y/347 V	25 kA
Adjustable parameters	
Adjustable response value current / lg min.	80 A
Adjustable response value current / lg min.	80 A
Adjustable response value current / li min.	400 A
Adjustable response value current / li max.	800 A
Ground fault protection / tripping switchable / I2t=ON/OFF	No
Mechanical Design	
height [in]	7.3 in
Height	185 mm
width [in]	4.1 in
Width	105 mm
depth [in]	3.3 in
depth	83 mm
Connections	
arrangement of electrical connectors / for realizations	AAPH (C
arrangement of electrical connectors / for main current circuit	Without connection
<u> </u>	Without
circuit	
circuit type of electrical connection / for main current circuit	
circuit type of electrical connection / for main current circuit Auxiliary circuit	Without
type of electrical connection / for main current circuit Auxiliary circuit number of CO contacts / for auxiliary contacts	Without
type of electrical connection / for main current circuit Auxiliary circuit number of CO contacts / for auxiliary contacts Accessories	Without 0
circuit type of electrical connection / for main current circuit Auxiliary circuit number of CO contacts / for auxiliary contacts Accessories product extension / optional / motor drive	Without 0
circuit type of electrical connection / for main current circuit Auxiliary circuit number of CO contacts / for auxiliary contacts Accessories product extension / optional / motor drive Environmental conditions	Without O Yes
circuit type of electrical connection / for main current circuit Auxiliary circuit number of CO contacts / for auxiliary contacts Accessories product extension / optional / motor drive Environmental conditions protection class IP / on the front	Without O Yes
circuit type of electrical connection / for main current circuit Auxiliary circuit number of CO contacts / for auxiliary contacts Accessories product extension / optional / motor drive Environmental conditions protection class IP / on the front ambient temperature	Without 0 Yes IP40
circuit type of electrical connection / for main current circuit Auxiliary circuit number of CO contacts / for auxiliary contacts Accessories product extension / optional / motor drive Environmental conditions protection class IP / on the front ambient temperature • during operation / minimum	Without 0 Yes IP40 -25 °C
circuit type of electrical connection / for main current circuit Auxiliary circuit number of CO contacts / for auxiliary contacts Accessories product extension / optional / motor drive Environmental conditions protection class IP / on the front ambient temperature • during operation / minimum • during operation / maximum	Without 0 Yes IP40 -25 °C 70 °C
circuit type of electrical connection / for main current circuit Auxiliary circuit number of CO contacts / for auxiliary contacts Accessories product extension / optional / motor drive Environmental conditions protection class IP / on the front ambient temperature • during operation / minimum • during operation / maximum • during storage / minimum	Without 0 Yes IP40 -25 °C 70 °C -40 °C
circuit type of electrical connection / for main current circuit Auxiliary circuit number of CO contacts / for auxiliary contacts Accessories product extension / optional / motor drive Environmental conditions protection class IP / on the front ambient temperature • during operation / minimum • during storage / minimum • during storage / maximum	Without 0 Yes IP40 -25 °C 70 °C -40 °C
circuit type of electrical connection / for main current circuit Auxiliary circuit number of CO contacts / for auxiliary contacts Accessories product extension / optional / motor drive Environmental conditions protection class IP / on the front ambient temperature • during operation / minimum • during storage / minimum • during storage / maximum Certificates	Without 0 Yes IP40 -25 °C 70 °C -40 °C 80 °C
circuit type of electrical connection / for main current circuit Auxiliary circuit number of CO contacts / for auxiliary contacts Accessories product extension / optional / motor drive Environmental conditions protection class IP / on the front ambient temperature • during operation / minimum • during operation / maximum • during storage / minimum • during storage / maximum Certificates reference code / acc. to IEC 81346-2 certificate of suitability / as approval for NAVAL (no	Without O Yes IP40 -25 °C 70 °C -40 °C 80 °C







Miscellaneous



EMC

Shipping Approval

other







Miscellaneous

Information- and Downloadcenter (Catalogs, Brochures,...)

http://www.siemens.com/lowvoltage/catalogs

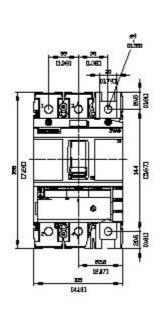
Industry Mall (Online ordering system)

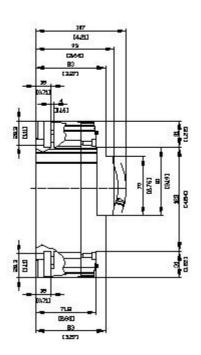
https://mall.industry.siemens.com/mall/en/en/Catalog/product?mlfb=3VA5280-6EC31-1AA0

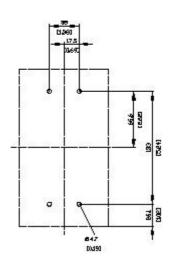
Service&Support (Manuals, Certificates, Characteristics, FAQs,...)

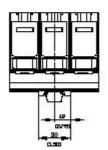
https://support.industry.siemens.com/cs/ww/en/ps/3VA5280-6EC31-1AA0

Tender specifications
http://www.siemens.com/specifications









last modified:

12/20/2020 🖸