

# **Switch Mode Power Supplies Encapsulated Constant Current**

## TLM4036DC-1000

#### **Description:**

The TLM4036DC-1000 is a compact and lightweight Constant Current Switch Mode Power Supply. Waterproof design - IP66, NEMA 4 suitable for dry and damp locations. Convection cooled plastic housing. Some typical applications include LED's, Lighting, etc.

#### Specifications (@25C)

#### **Electrical Specifications:**

Input Voltage: See Table

**Power Factor:** >0.9 at full load, 115Vac

Output\*: 1.00Adc±5%, Vout range: See Table

**Efficiency:** 90% Typical at full load

Maximum power: 26W Output Current Regulation: ±5%

**Protection:** Short circuit protection: Auto-recovery

\*Subject to Max power limitations



Operating Temperature: -40 to 60°C (De-rating: 1%/°C from 60-70°C)

Storage Temperature: -40 to 80°C

Operating Humidity: 5 to 95% RH (non-Condensing)

Cooling: Convection cooling Vibration: 5 to 50Hz

MTBF: >100,000 Hours at full load and 25°C ambient conditions

**General Specifications:** 

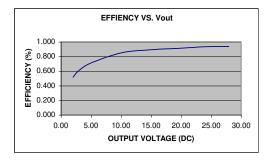
Connections: 4in leads - Input: 18 AWG; Output: 18 AWG

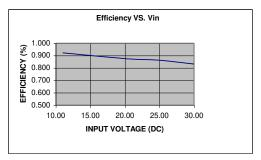
Dimensions (WxLxH): 32.0x31.0x15.0mm

Weight: 25g

Warranty: 3 years @ 40°C, 100% Load

### **Performance Graphs:**



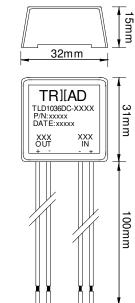


**RoHS Compliance:** As of manufacturing date February 2016, all standard products meet the requirements of 2015/863/EU, known as the RoHS 3 initiative.

Web: www.TriadMagnetics.com Phone 951-277-0757 Fax 951-277-2757

460 Harley Knox Blvd. Perris, California 92571





Vin (DC)	Vout (DC)	IDC (A)	Max Watts
30	2-26	1.0	26.0
28	2-24	1.0	24.0
24	2-20	1.0	22.0
15	2-12	1.0	13.0
12	2-10	1.0	10.0
10	2-8	1.0	9.0

Publish Date: May 31, 2019

<sup>\*</sup> Upon printing, this document is considered "uncontrolled". Please contact Triad Magnetics' website for the most current version.