Effective February 2016 Supersedes August 2015

## BUSSMANN SERIES

# Low-Peak<sup>™</sup> KRP-C Class L 600Vac/300Vdc, 601-2000A, time-delay fuses



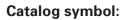


Catalog numbers (amps)						
KRP-C-601SP	KRP-C-900SP	KRP-C-1500SP				
KRP-C-650SP	KRP-C-1000SP	KRP-C-1600SP				
KRP-C-700SP	KRP-C-1100SP	KRP-C-1800SP				
KRP-C-750SP	KRP-C-1200SP	KRP-C-1900SP				
KRP-C-800SP	KRP-C-1350SP	KRP-C-2000SP				
KRP-C-801SP	KRP-C-1400SP					

## Carton quantity:

Amp rating	Carton qty.		
601-2000	1		

## Dimensions - in:



· KRP-C-(amp)SP

## **Description:**

Bussmann<sup>®</sup> series Ultimate protection KRP-C Class L current-limiting, time-delay fuses. Timedelay – 4 seconds (minimum) at 500% of rated current.

## **Specifications:**

#### Ratings

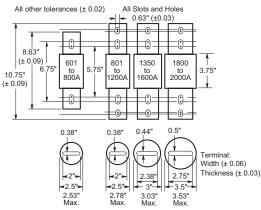
- Volts
  - 600Vac
  - 300Vdc
- Amps 601-2000A\*
- IR
  - · 300kA Vac RMS Sym.
- 100kA Vdc

\* Use KRP-CL fuses for ratings from 225 to 600 amps.

#### Agency information

- UL® Listed, Guide JDDZ, File E4273
- CSA<sup>®</sup> Certified, Class 1422-02, File 53787, Class L per CSA C22.2, No. 248.10
- CE
- RoHS compliant





## **Features:**

- Industry's only UL Listed and CSA Certified fuse with a 300kA interrupting rating that allows for simple, worry-free installation in virtually any application.
- Fast short-circuit protection with time-delay performance provide ultimate protection.
- Consistent 2:1 ampacity ratios for all Low-Peak fuses make selective coordination easy.
- · Time-delay for close sizing load.
- Current-limiting action of the fuse generally affords considerable reduction in bus bracing.
- All-purpose silver-linked fuse for both overload and short-circuit protetion for high capacity systems (mains and large feeders).
- O-ring seals maximize pressure build-up during current-limiting action and ensure filter retention.
- High-grade silica sand filler accelerates response of fuse to short-circuits by having quenching effect on the fuse arc.
- 99.9% pure silver links provide low watt loss with low operating temperature on normal current levels and minimizes total clearing l<sup>2</sup>t fault energy left-through.

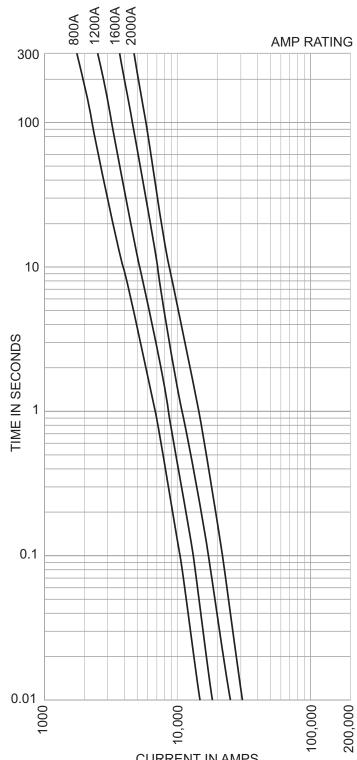
## Recommended fuse blocks - 601 to 1200 amps†

Poles
1
3

† No Agency listings available.

No reducers available.

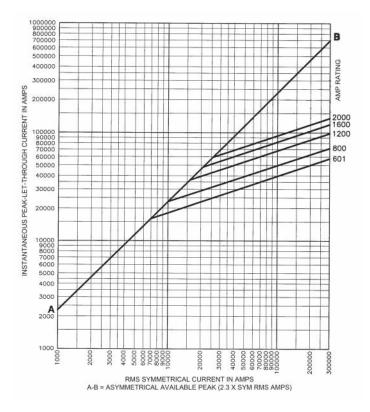
## Time-current curves - average melt



CURRENT IN AMPS

Low-Peak<sup>™</sup> KRP-C Class L 600Vac/300Vdc, 601-2000A, time-delay fuses

## **Current-limitation curves:**



## **Current-limiting effects:**

Let-through current (apparent RMS symmetrical vs. fuse rating)						
S.C.C.	601A	800A	1200A	1600A	2000A	
5000	5000	5000	5000	5000	5000	
10,000	8000	10,000	10,000	10,000	10,000	
15,000	9000	12,000	15,000	15,000	15,000	
20,000	10,000	13,000	17,000	20,000	20,000	
25,000	11,000	14,000	19,000	22,000	25,000	
30,000	11,000	14,000	20,000	24,000	27,000	
35,000	12,000	15,000	21,000	25,000	29,000	
40,000	13,000	16,000	22,000	26,000	30,000	
50,000	14,000	17,000	23,000	28,000	32,000	
60,000	15,000	18,000	25,000	30,000	34,000	
70,000	15,000	19,000	26,000	32,000	36,000	
80,000	16,000	20,000	27,000	33,000	38,000	
90,000	17,000	21,000	29,000	34,000	39,000	
100,000	17,000	22,000	30,000	36,000	41,000	
150,000	20,000	25,000	34,000	41,000	47,000	
200,000	22,000	27,000	37,000	45,000	51,000	
250,000	24,000	29,000	40,000	49,000	55,000	
300,000	25,000	31,000	43,000	52,000	59,000	

The only controlled copy of this data sheet is the electronic read-only version located on the Eaton network drive. All other copies of this document are by definition uncontrolled. This bulletin is intended to clearly present comprehensive product data and provide technical information that will help the end user with design applications. Eaton reserves the right, without notice, to change design or construction of any products and to discontinue or limit distribution of any products. Eaton also reserves the right to change or update, without notice, any technical information contained in this bulletin. Once a product has been selected, it should be tested by the user in all possible applications.

Eaton 1000 Eaton Boulevard Cleveland, OH 44122 Eaton.com

Bussmann Division 114 Old State Road Ellisville, MO 63021 United States Eaton.com/bussmannseries

© 2016 Eaton All Rights Reserved Printed in USA Publication No. 1008 - BU-SB13690 February 2016

Eaton, Bussmann and Low-Peak are valuable trademarks of Eaton in the US and other countries. You are not permitted to use the Eaton trademarks without prior written consent of Eaton.

CSA is a registered trademark of the Canadian Standards Group. UL is a registered trademark of the Underwriters Laboratories, Inc.

For Eaton's Bussmann series product information, call 1-855-287-7626 or visit: Eaton.com/bussmannseries

Follow us on social media to get the latest product and support information.



