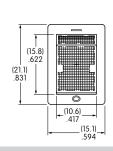
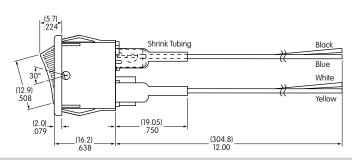
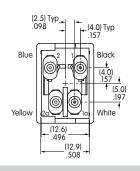
Series CWSB

CWSB21FAFF-WL







Dimensions in mm/inch

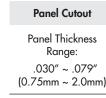


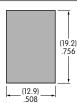
DOUBLE POLE WITH SOLDER LUG

		Rocker Position			Connected Terminals			Throw & Switch/Lamp Schematic	
Base Switch	Pole	Down	Center	Up	Down	Center	Up	Note: Terminal numbers are actually on the switch.	
CWSB21FAFF	DP	ON	NONE	OFF	1-1a 2-2a	OPEN	OPEN	DPST DPST DPST	

Wiring						
No. of Wires	Terminal 1	Terminal 1 a	Terminal 2	Terminal 2a		
4	Black	White	Blue	Yellow		

Wire Specifications					
UL1015	Temperature Range:				
600V	-40°C ~ +105°C (-40°F ~ +221°F)				
16 AWG	Stripped Wire Ends 1/4"				





Neon Lamp Color & Specifications

The Neon lamp is factory assembled and not available separately. The lamp circuit is synchronous to the switching circuit.

Electrical specifications are determined at a basic temperature of 25°C.

Green Illumination

Voltage (V)	125V AC
Internal Series Resistance	68K ohms
Current (I)	0.6mA
Endurance (Hours)	8,000

Base Switch Specifications

Electrical Capacity (Resistive Load)

Power Level: 9A @ 125V AC

Other Ratings

Contact Resistance: 20 milliohms maximum

Insulation Resistance: 500 megohms minimum @ 500V DC

Dielectric Strength: 1,500V AC minimum between contacts for 1 minute minimum; 3,000V AC minimum between contacts & case for 1 minute minimum

Mechanical Life: 30,000 operations minimum 10,000 operations minimum

Nominal Operating Force: 10.0N Angle of Throw: 30°

Materials & Finishes

Rocker: Polycarbonate Stationary Contacts: Silver alloy

Housing: Polyamide Switch Terminals: Brass with silver plating
Movable Contactor: Beryllium copper with silver plating Lamp Terminals: Brass with silver plating

Movable Contacts: Silver alloy

Environmental Data
Operating Temp Range: -20°C through +85°C (-4°F through +185°F)

Humidity: 90 ~ 95% humidity for 96 hours @ 40° C (104° F)

Vibration: 10 ~ 55Hz with peak-to-peak amplitude of 0.75mm traversing the frequency range & returning

in 1 minute; 3 right angled directions for 2 hours

Shock: 50G (490m/s²) acceleration (tested in 6 right angled directions, with 5 shocks in each direction)

Standards & Certifications for Base Switch

9A @ 125V AC 9A @ 125V AC

Markings on case are standard.

Markings on case are standard.

