

### AS-14.31818-20-3030-SMD-H32-TR

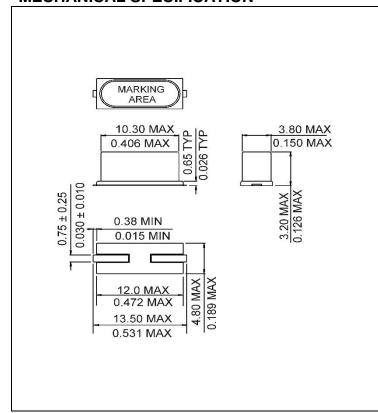
#### **SPECIFICATIONS**

PARAMETER	VALUE		
NOMINAL FREQUENCY	14.31818 MHz		
MODE OF OSCILLATION	Fundamental		
FREQUENCY TOLERANCE AT 25°C	±30 ppm max		
FREQUENCY STABILITY OVER TEMPERATURE	±30 ppm max		
OPERATING TEMPERATURE RANGE	-20°C to +70°C		
STORAGE TEMPERATURE RANGE	-55°C to +125°C		
AGING	±5 ppm per year max		
LOAD CAPACITANCE	20 pF		
EQUIVALENT SERIES RESISTANCE	50 $\Omega$ max		
SHUNT CAPACITANCE	5 pF max		
DRIVE LEVEL	500 μW max		
REFLOW CONDITIONS	260°C ±5°C for 10 sec max		

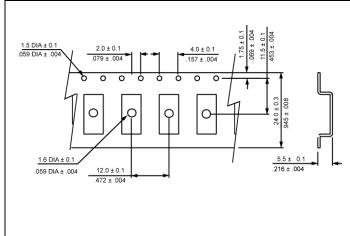


Photo is not actual par

## **MECHANICAL SPECIFICATION**



## **CARRIER TAPE DIMENSIONS**



NOTE: REFER TO EIA-481 FOR DIMENSIONS

#### PACKAGING

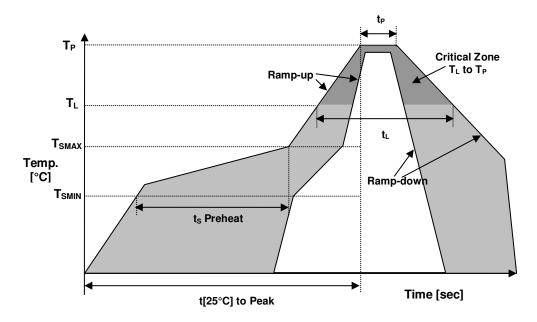
178 mm REEL DIAMETER 24 mm TAPE WIDTH, 12 mm PITCH QUANTITY: 1000 PIECES PER REEL

IN ACCORDANCE WITH EIA-481



## AS-14.31818-20-3030-SMD-H32-TR

## REFLOW PROFILE



Reflow profile			
Temperature Min Preheat	T <sub>SMIN</sub>	150°C	
Temperature Max Preheat	T <sub>SMAX</sub>	200°C	
Time (T <sub>SMIN</sub> to T <sub>SMAX</sub> )	t <sub>S</sub>	60-180 sec.	
Temperature	TL	217°C	
Peak Temperature	T <sub>P</sub>	260°C	
Ramp-up rate	R <sub>UP</sub>	3°C/sec max.	
Ramp-down rate	R <sub>DOWN</sub>	6°C/sec max.	
Time within 5°C of Peak Temperature	t <sub>P</sub>	10 sec.	
Time t[25°C] to Peak Temperature	t[25°C] to Peak	480 sec.	
Time	tı	60-150 sec.	

## ENVIRONMENTAL

PARAMETER	VALUE
MOISTURE SENSITIVITY LEVEL	1
RoHS	Compliant
REACH SVHC	Compliant
HALOGEN-FREE	Compliant
ESD CLASSIFICATION LEVEL	N/A
TERMINATION FINISH	Sn





# LOW PROFILE MICROPROCESSOR CRYSTAL

age 3 of 3

## AS-14.31818-20-3030-SMD-H32-TR

#### MARKING

R143xxAyw

x – Internal Production ID code

y – Year code

w - Week code

YEAR CODE		
Year	Code	
2015	5	
2016	6	
2017	7	
2018	8	
2019	9	
2020	0	
2021	1	
2022	2	
2023	3	
2024	4	
2025	5	

ALPHA WEEK CODE TABLE					
Week	Code	Week	Code	Week	Code
1	a	19	s	37	K
2	b	20	t	38	L
3	c	21	u	39	M
4	d	22	v	40	N
5	e	23	w	41	О
6	f	24	x	42	P
7	g	25	У	43	Q
8	h	26	z	44	R
9	i	27	A	45	S
10	j	28	В	46	T
11	k	29	C	47	U
12	1	30	D	48	V
13	m	31	E	49	W
14	n	32	F	50	X
15	0	33	G	51	Y
16	p	34	Н	52	Z
17	q	35	I		
18	r	36	J		

#### APPROVAL

DRAWN BY:	KJackson, July 19, 2017
APPROVED BY:	JIvens, July 19, 2017
REVISION:	A, Initial Release

Raltron Electronics / RAMI Technology USA, LLC, including its affiliates, employees, agents and other persons acting on its behalf (collectively Raltron/RAMI Tech), disclaim any and all liability for any errors or inaccuracies contained in this data sheet. While Raltron/RAMI Tech has made every reasonable effort ensure the accuracy of all product information, specifications and data contained herein, Raltron/RAMI Tech does not guarantee that the information is required, relative or current. The product information is provided only for reference purposes only and is subject to change, correction or revision, at any time without notice. Raltron/RAMI ech does not assume any liability arising out of an application or use of any product described herein and disclaims any warranties expressed or implied. The user of products in such applications shall assume all risks of such use and will agree to hold Raltron/RAMI Tech, harmless against all damages.

Copyright © 2016, Raltron Electronics / RAMI Technology USA, LLC. All rights reserved. No part of this document may be reproduced in any form without the prior written permission of Raltron Electronics / RAMI Technology USA, LLC.