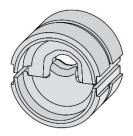
# Order Number 219382-0120





## **Application Tooling Specification**

### TOOLING

- The U-style die set can be used with any C-head compression tool that accepts U-style dies.
- Molex does not sell a C-head compression tool, but we recommend the three Huskie tools listed below:
  - **S7L-MK510:** 12-ton C-head compression tool, handle-forward design
  - REC-MK7510: 12-ton C-head compression tool, pistol design
  - SL-MKC7510: 12-ton C-head compression tool, inline design
    - The above Huskie tools <u>must be set to 13 tons by Huskie Tools</u> to crimp the terminal listed for this die set. Compression tools cannot be set by the customer.
    - A C-head is required for fast and easy terminal placement and extraction from the die set.
- Other compression tools can be used; however, they must meet the following requirements:
  - Accept U-style industry-standard die sets
  - C-shaped head for terminal removal
  - 13-ton minimum compression
- Refer to the appropriate crimper instruction manual for installation and operation information.

#### SCOPE

**Products:** 11mm SideWize R/A WTB Terminal for 4/0 AWG Wire.

<b>Terminal Series</b>	Terminal Assembly	Wire Size		Strip Length	
No.	Order No.	AWG	mm <sup>2</sup>	mm	In.
210221	218231-1000	4/0	_	20	.787
218231	218231-1001	4/0			

#### TESTING

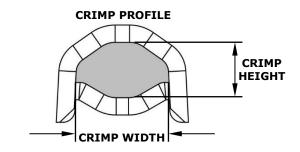
The *tensile test* or *pull test* is a means of evaluating the mechanical properties of the crimped connections. The following chart shows the specifications for the wire size. The tensile strength is shown in newtons and pounds, and it indicates the minimum acceptable force to break or separate the terminal from the conductor.

	Minimum Pull (UL486)		
Wire Size (AWG)	N	Lb.	
4/0	3,892	450	

## **CRIMP MEASUREMENT**

After crimping, the terminal crimp profiles should measure the following:

ſ	<b>Terminal Series</b>	erminal Series   Wire Size   Wire Size   Crimp Height (Re		ght (Ref)	Crimp Width (Ref)		
	No.	AWG	mm <sup>2</sup>	mm	In.	mm	In.
	218231	4/0	—	10.67-10.83	.420426	19.50-19.70	.767776



**CAUTION:** Molex crimp specifications are valid only when used with Molex terminals and tooling.

## PARTS LIST

Item Number	Order Number	Description	Quantity
	219382-0120	Crimp Tooling Kit – 4/0 AWG	REF
1	219382-0121	Conductor Anvil	1
2	219382-0122	Conductor Punch	1

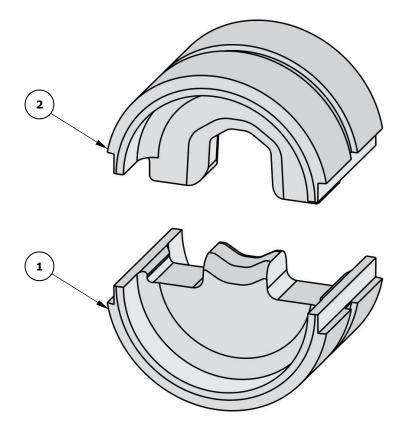


Figure 1

#### **Application Tooling Support**

Phone: (402) 458-TOOL (8665) E-Mail: toolingsupport@molex.com Website: www.molex.com/applicationtooling

Molex is a registered trademark of Molex, LLC in the United States of America and may be registered in other countries; all other trademarks listed herein belong to their respective owners.

Doc. No: 2193820120 Revision: A Release Date: 03-22-22 Revision Date: 03-22-22 **UNCONTROLLED COPY**