# Wrenches

Klein's line of wrenches are forged from the finest steel and are designed to deliver great strength and long working life. Regardless of the job type, Klein has a wrench that will help the professional complete the task at hand.

For Professionals... Since 1857™

# **Adjustable Wrenches**



### **Adjustable Wrenches - High Capacity**

#### **Additional Features:**

- Extra capacity allows use of a smaller size wrench to handle bigger jobs, especially in confined spaces
- Forged heat-treated alloy steel for maximum strength and light weight



D507-8

| Cat. No. | Handle Finish      | Handle Color    | Length             | Capacity          | Weight           |
|----------|--------------------|-----------------|--------------------|-------------------|------------------|
| 507-6    | High-Polish Chrome | Chrome          | 6-3/8" (161.9 mm)  | 15/16" (23.8 mm)  | 4.6 oz. (130 g)  |
| 507-8    | High-Polish Chrome | Chrome          | 8-1/8" (206.4 mm)  | 1-1/8" (28.6 mm)  | 9.8 oz. (278 g)  |
| 507-10   | High-Polish Chrome | Chrome          | 10-1/8" (257.2 mm) | 1-5/16" (33.3 mm) | 15.7 oz. (445 g) |
| 507-12   | High-Polish Chrome | Chrome          | 12-1/4" (311.2 mm) | 1-1/2" (38.1 mm)  | 26.4 oz. (748 g) |
| D507-6   | Plastic-Dipped     | Transparent Red | 6-1/2" (165.1 mm)  | 15/16" (23.8 mm)  | 5.3 oz. (150 g)  |
| D507-8   | Plastic-Dipped     | Transparent Red | 8-1/4" (209.6 mm)  | 1-1/8" (28.6 mm)  | 10.6 oz. (301 g) |
| D507-10  | Plastic-Dipped     | Transparent Red | 10-1/4" (260.4 mm) | 1-5/16" (33.3 mm) | 17.8 oz. (503 g) |
| D507-12  | Plastic-Dipped     | Transparent Red | 12-3/8" (314.3 mm) | 1-1/2" (38.1 mm)  | 28.8 oz. (816 g) |

# Adjustable Wrench - Extra-Wide Jaw

#### **Additional Features:**

- Extra wide 1-1/2" jaw provides same capacity as a standard 12" adjustable wrench
- Forged heat-treated alloy steel for maximum strength and light weight



| Cat. No. | Handle Finish  | Handle Color | Length            | Capacity         | Weight          |
|----------|----------------|--------------|-------------------|------------------|-----------------|
| D509-8   | Plastic-Dinned | Solid Blue   | 8-1/2" (215 9 mm) | 1-1/2" (38.1 mm) | 12 3 nz (349 n) |

# **Adjustable Wrenches - Standard Capacity**

#### **Additional Features:**

• Forged heat-treated alloy steel for maximum strength and light weight



| Cat. No. | Handle Finish      | Handle Color    | Length             | Capacity           | Weight             |
|----------|--------------------|-----------------|--------------------|--------------------|--------------------|
| D506-4   | Plastic-Dipped     | Transparent Red | 4-1/2" (114.3 mm)  | 1/2" (12.7 mm)     | 2.1 oz. (60 g)     |
| 506-15   | High-Polish Chrome | Chrome          | 15-7/8" (403.2mm)  | 1-11/16" (42.9 mm) | 2.9 lbs. (1.32 kg) |
| 500-18   | High-Polish Chrome | Chrome          | 18-1/4" (463.6 mm) | 2-1/16" (52.4 mm)  | 4.7 lbs. (2.13 kg) |
| 500-24   | High-Polish Chrome | Chrome          | 24" (609.6 mm)     | 2-1/2" (63.5 mm)   | 7.8 lbs. (3.54 kg) |











#### 7-Piece Combination Wrench Set - SAE

| Cat. No. | Set Contains |       |                   |               | Weight             |
|----------|--------------|-------|-------------------|---------------|--------------------|
| 68400    |              |       |                   |               | 1.2 lbs. (0.54 kg) |
|          | Cat. No.     | Size  | Length            | Box End Point |                    |
|          | 68410        | 1/4"  | 5-1/8" (130.2 mm) | 12            | _                  |
|          | 68411        | 5/16" | 4-3/8" (111.1 mm) | 12            | _                  |
|          | 68412        | 3/8"  | 6-1/8" (155.6 mm) | 12            |                    |
|          | 68413        | 7/16" | 6-5/8" (168.3 mm) | 12            |                    |
|          | 68414        | 1/2"  | 7-1/8" (181.0 mm) | 12            |                    |
|          | 68415        | 9/16" | 7-1/2" (190.5 mm) | 12            |                    |
|          | 68416        | 5/8"  | 8-1/2" (215.9 mm) | 12            |                    |

Includes pouch with marked pockets for each wrench. Individual wrenches sold separately.



68400

#### 9-Piece Combination Wrench Set - SAE

| Cat. No. | Set Contains |        |                   |               | Weight             |
|----------|--------------|--------|-------------------|---------------|--------------------|
| 68402    |              |        |                   |               | 2.1 lbs. (0.95 kg) |
|          | Cat. No.     | Size   | Length            | Box End Point |                    |
|          | 68410        | 1/4"   | 5-1/8" (130.2 mm) | 12            | _                  |
|          | 68411        | 5/16"  | 4-3/8" (111.1 mm) | 12            | _                  |
|          | 68412        | 3/8"   | 6-1/8" (155.6 mm) | 12            | _                  |
|          | 68413        | 7/16"  | 6-5/8" (168.3 mm) | 12            | _                  |
|          | 68414        | 1/2"   | 7-1/8" (181.0 mm) | 12            | _                  |
|          | 68415        | 9/16"  | 7-1/2" (190.5 mm) | 12            | _                  |
|          | 68416        | 5/8"   | 8-1/2" (215.9 mm) | 12            | _                  |
|          | 68417        | 11/16" | 9" (228.6 mm)     | 12            | _                  |
|          | 68418        | 3/4"   | 9-7/8" (250.8 mm) | 12            | _                  |
|          |              |        |                   |               |                    |

Includes pouch with marked pockets for each wrench. Individual wrenches sold separately.



68402





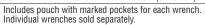




# **Combination Wrenches**

#### 12-Piece Combination Wrench Set - SAE

| 0        | 0.10.1.      |        |                    |                      |                    |
|----------|--------------|--------|--------------------|----------------------|--------------------|
| Cat. No. | Set Contains |        |                    |                      | Weight             |
| 68404    |              |        |                    |                      | 4.1 lbs. (1.86 kg) |
|          | Cat. No.     | Size   | Length             | <b>Box End Point</b> |                    |
|          | 68410        | 1/4"   | 5-1/8" (130.2 mm)  | 12                   | -                  |
|          | 68411        | 5/16"  | 4-3/8" (111.1 mm)  | 12                   | _                  |
|          | 68412        | 3/8"   | 6-1/8" (155.6 mm)  | 12                   |                    |
|          | 68413        | 7/16"  | 6-5/8" (168.3 mm)  | 12                   | _                  |
|          | 68414        | 1/2"   | 7-1/8" (181.0 mm)  | 12                   | _                  |
|          | 68415        | 9/16"  | 7-1/2" (190.5 mm)  | 12                   | _                  |
|          | 68416        | 5/8"   | 8-1/2" (215.9 mm)  | 12                   | _                  |
|          | 68417        | 11/16" | 9" (228.6 mm)      | 12                   | _                  |
|          | 68418        | 3/4"   | 9-7/8" (250.8 mm)  | 12                   | _                  |
|          | 68419        | 13/16" | 10-5/8" (269.9 mm) | 12                   | _                  |
|          | 68420        | 7/8"   | 11-1/2" (292.1 mm) | 12                   | =                  |
|          | 68421        | 15/16" | 12-1/2" (317.5 mm) | 12                   | =                  |
|          |              |        |                    |                      | _                  |





#### 14-Piece Combination Wrench Set - SAE

| Cat. No. | Set Contains |         |                    |                      | Weight             |
|----------|--------------|---------|--------------------|----------------------|--------------------|
| 68406    |              |         |                    |                      | 9.8 lbs. (4.45 kg) |
|          | Cat. No.     | Size    | Length             | <b>Box End Point</b> |                    |
|          | 68412        | 3/8"    | 6-1/8" (155.6 mm)  | 12                   |                    |
|          | 68413        | 7/16"   | 6-5/8" (168.3 mm)  | 12                   |                    |
|          | 68414        | 1/2"    | 7-1/8" (181.0 mm)  | 12                   | _                  |
|          | 68415        | 9/16"   | 7-1/2" (190.5 mm)  | 12                   |                    |
|          | 68416        | 5/8"    | 8-1/2" (215.9 mm)  | 12                   | _                  |
|          | 68417        | 11/16"  | 9" (228.6 mm)      | 12                   | _                  |
|          | 68418        | 3/4"    | 9-7/8" (250.8 mm)  | 12                   | _                  |
|          | 68419        | 13/16"  | 10-5/8" (269.9 mm) | 12                   | _                  |
|          | 68420        | 7/8"    | 11-1/2" (292.1 mm) | 12                   | _                  |
|          | 68421        | 15/16"  | 12-1/2" (317.5 mm) | 12                   | _                  |
|          | 68422        | 1"      | 13-1/4" (336.6 mm) | 12                   | _                  |
|          | 68423        | 1-1/16" | 14-1/4" (362.0 mm) | 12                   | _                  |

15-1/2" (393.7 mm)

16-1/4" (412.8 mm)

12

12

Includes pouch with marked pockets for each wrench. Individual wrenches sold separately.



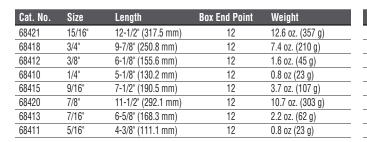
#### **Combination Wrenches - SAE**

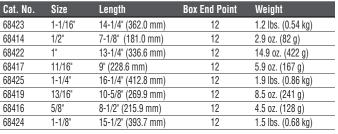
1-1/8"

1-1/4"

68424

68425







68417







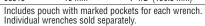




# **Combination Wrenches**

### 7-Piece Combination Wrench Set - Metric

| Cat. No. | Set Contain  | S              |                          |                      | Weight             |
|----------|--------------|----------------|--------------------------|----------------------|--------------------|
| 68500    |              |                |                          |                      | 1.2 lbs. (0.54 kg) |
|          | Cat. No.     | Size           | Length                   | <b>Box End Point</b> |                    |
|          | 68507        | 7 mm           | 5-1/8" (130.2 mm)        | 12                   | _                  |
|          | 68509        | 9 mm           | 6-1/8" (155.6 mm)        | 12                   | _                  |
|          | 68510        | 10 mm          | 6-1/2" (165.1 mm)        | 12                   | _                  |
|          | 68511        | 11 mm          | 6-1/2" (165.1 mm)        | 12                   | _                  |
|          | 68513        | 13 mm          | 7-1/8" (181.0 mm)        | 12                   | _                  |
|          | 68514        | 14 mm          | 7-1/2" (190.5 mm)        | 12                   | _                  |
|          | 68515        | 15 mm          | 7-1/2" (190.5 mm)        | 12                   | _                  |
|          | Includes nou | ch with marked | pockets for each wrench. |                      | =                  |





### 11-Piece Combination Wrench Set - Metric

| Cat. No. | Set Contains | S     |                   |                      | Weight             |
|----------|--------------|-------|-------------------|----------------------|--------------------|
| 68502    |              |       |                   |                      | 2.4 lbs. (1.09 kg) |
|          | Cat. No.     | Size  | Length            | <b>Box End Point</b> |                    |
|          | 68507        | 7 mm  | 5-1/8" (130.2 mm) | 12                   | _                  |
|          | 68508        | 8 mm  | 5-3/8" (136.5 mm) | 12                   |                    |
|          | 68509        | 9 mm  | 6-1/8" (155.6 mm) | 12                   |                    |
|          | 68510        | 10 mm | 6-1/2" (165.1 mm) | 12                   | _                  |
|          | 68511        | 11 mm | 6-1/2" (165.1 mm) | 12                   | _                  |
|          | 68512        | 12 mm | 7-1/8" (181.0 mm) | 12                   | _                  |
|          | 68513        | 13 mm | 7-1/8" (181.0 mm) | 12                   | _                  |
|          | 68514        | 14 mm | 7-1/2" (190.5 mm) | 12                   | _                  |
|          | 68515        | 15 mm | 7-1/2" (190.5 mm) | 12                   | _                  |
|          | 68517        | 17 mm | 9" (228.6 mm)     | 12                   | _                  |
|          | 68519        | 19 mm | 9-3/4" (247.7 mm) | 12                   | _                  |
|          |              |       |                   |                      |                    |

Includes pouch with marked pockets for each wrench. Individual wrenches sold separately.



68502

#### **Combination Wrenches - Metric**

| Cat. No. | Size  | Length            | Box End Point | Weight          |
|----------|-------|-------------------|---------------|-----------------|
| 68507    | 7 mm  | 5-1/8" (130.2 mm) | 12            | 0.8 oz (23 g)   |
| 68508    | 8 mm  | 5-3/8" (136.5 mm) | 12            | 1.3 oz. (37 g)  |
| 68509    | 9 mm  | 6-1/8" (155.6 mm) | 12            | 1.6 oz. (45 g)  |
| 68510    | 10 mm | 6-1/2" (165.1 mm) | 12            | 2.1 oz. (60 g)  |
| 68511    | 11 mm | 6-1/2" (165.1 mm) | 12            | 2.1 oz. (60 g)  |
| 68512    | 12 mm | 7-1/8" (181.0 mm) | 12            | 2.9 oz. (82 g)  |
| 68513    | 13 mm | 7-1/8" (181.0 mm) | 12            | 2.6 oz. (74 g)  |
| 68514    | 14 mm | 7-1/2" (190.5 mm) | 12            | 3.5 oz. (99 g)  |
| 68515    | 15 mm | 7-1/2" (190.5 mm) | 12            | 3.5 oz. (99 g)  |
| 68517    | 17 mm | 9" (228.6 mm)     | 12            | 6.2 oz. (176 g) |
| 68519    | 19 mm | 9-3/4" (247.7 mm) | 12            | 6.7 oz. (190 g) |



68512





# **Open-End Wrenches**



# 5-Piece Open-End Wrench Set - SAE

| Cat. No. | Set Contain: | S          |            |                   | Weight             |
|----------|--------------|------------|------------|-------------------|--------------------|
| 68450    |              |            |            |                   | 1.1 lbs. (0.50 kg) |
|          | Cat. No.     | Small Size | Large Size | Length            |                    |
|          | 68460        | 1/4"       | 5/16"      | 4-3/4" (120.7 mm) | _                  |
|          | 68461        | 3/8"       | 7/16"      | 6" (152.4 mm)     | _                  |
|          | 68462        | 1/2"       | 9/16"      | 7" (177.8 mm)     | _                  |
|          | 68463        | 9/16"      | 5/8"       | 7-1/2" (190.5 mm) |                    |
|          | 68464        | 11/16"     | 3/4"       | 9" (228.6 mm)     | _                  |

Includes pouch with marked pockets for each wrench. Individual wrenches sold separately.



68450

# 7-Piece Open-End Wrench Set - SAE

| Cat. No. | Set Contain:  | S                  |                     |                   | Weight             |
|----------|---------------|--------------------|---------------------|-------------------|--------------------|
| 68452    |               |                    |                     |                   | 2.5 lbs. (1.13 kg) |
|          | Cat. No.      | Small Size         | Large Size          | Length            |                    |
|          | 68460         | 1/4"               | 5/16"               | 4-3/4" (120.7 mm) |                    |
|          | 68461         | 3/8"               | 7/16"               | 6" (152.4 mm)     |                    |
|          | 68462         | 1/2"               | 9/16"               | 7" (177.8 mm)     |                    |
|          | 68463         | 9/16"              | 5/8"                | 7-1/2" (190.5 mm) |                    |
|          | 68464         | 11/16"             | 3/4"                | 9" (228.6 mm)     |                    |
|          | 68465         | 13/16"             | 7/8"                | 10" (254.0 mm)    |                    |
|          | 68466         | 15/16"             | 1"                  | 11" (279.4 mm)    | <del></del>        |
|          | Includes nous | h with marked nock | ate for each wrench |                   | <del></del>        |

Includes pouch with marked pockets for each wrench Individual wrenches sold separately.



6845

# **Open-End Wrenches - SAE**

| Cat. No. | Small Size | Large Size | Length            | Weight           |
|----------|------------|------------|-------------------|------------------|
| 68460    | 1/4"       | 5/16"      | 4-3/4" (120.7 mm) | 0.6 oz. (17 g)   |
| 68461    | 3/8"       | 7/16"      | 6" (152.4 mm)     | 1.6 oz. (45 g)   |
| 68462    | 1/2"       | 9/16"      | 7" (177.8 mm)     | 2.7 oz. (77 g)   |
| 68463    | 9/16"      | 5/8"       | 7-1/2" (190.5 mm) | 3.2 oz. (91 g)   |
| 68464    | 11/16"     | 3/4"       | 9" (228.6 mm)     | 5.8 oz. (164 g)  |
| 68465    | 13/16"     | 7/8"       | 10" (254.0 mm)    | 8.8 oz. (249 g)  |
| 68466    | 15/16"     | 1"         | 11" (279.4 mm)    | 12.8 oz. (363 g) |



68463







# **Socket Wrench Sets**

## 8-Piece 1/2" Drive Deep-Socket Set



65514

#### Set consists of the following pieces:

- Eight 12-point deep sockets: 1/2", 9/16", 5/8", 11/16", 3/4", 13/16", 7/8", and 15/16"
- Hinged metal box

| Cat. No. | Description                             | Weight             |
|----------|---|--------------------|
| 65514    | 1/2" Drive Deep Socket Wrench Set, 8 Pc | 4.5 lbs. (2.04 kg) |

### 16-Piece 1/2" Drive Socket Wrench Set



65512

#### Set consists of the following pieces:

- Thirteen 12-point sockets: 7/16", 1/2", 9/16", 5/8", 11/16", 3/4", 13/16", 7/8", 15/16", 1", 1-1/16", 1-1/8", and 1-1/4"
- One extension: 5" long
- One flex handle: 17" long
- One ratchet
- Hinged metal box

| Cat. No. | Description                         | Weight             |
|----------|-------------------------------------|--------------------|
| 65512    | 1/2" Drive Socket Wrench Set, 16 Pc | 9.6 lbs. (4.35 kg) |

### 12-Piece 1/2-Inch Drive Socket Wrench Set



65510

#### Set consists of the following pieces:

- Nine 12-point sockets: 7/16", 1/2", 9/16", 5/8", 11/16", 3/4", 13/16", 7/8", and 15/16"
- One extension: 5" long
- One spark plug socket: 5/8"
- One ratchet
- Hinged metal box

| Cat. No. | Description                         | Weight             |
|----------|-------------------------------------|--------------------|
| 65510    | 1/2" Drive Socket Wrench Set, 12 Pc | 5.4 lbs. (2.45 kg) |

### 13-Piece 3/8-Inch Drive Socket Set - Metric



Set consists of the following pieces:

- Thirteen 6-point sockets: 7, 8, 9, 10, 11, 12, 13, 14, 15, 16, 17, 18, and 19 mm
- Handy, flip-lock tray

| Cat. No. | Description                          | Weight             |
|----------|--------------------------------------|--------------------|
| 65506    | 3/8" Drive Socket Set, Metric, 13 Pc | 1.3 lbs. (0.59 kg) |







### 8-Piece 3/8" Drive Deep-Socket Set



65502

#### Set consists of the following pieces:

- Eight 6-point deep sockets: 3/8", 7/16", 1/2", 9/16", 5/8", 11/16", 3/4", and 13/16"
- Hinged metal box

| Cat. No. | Description                             | Weight             |
|----------|---|--------------------|
| 65502    | 3/8" Drive Deep Socket Wrench Set, 8 Pc | 2.7 lbs. (1.22 kg) |

### 20-Piece 3/8" Drive Socket Wrench Set



#### Set consists of the following pieces:

- Four 6-point sockets: 3/8", 7/16", 1/2", and 9/16"
- Five 12-point sockets: 5/8", 11/16", 3/4", 13/16", and 7/8"
- Eight 6-point deep sockets: 3/8", 7/16", 1/2", 9/16", 5/8", 11/16", 3/4", and 13/16"
- Two extensions: 1-3/4" and 3" long
- One ratchet
- Hinged metal box

| Cat. No. | Description                         | Weight             |
|----------|-------------------------------------|--------------------|
| 65508    | 3/8" Drive Socket Wrench Set, 20 Pc | 5.4 lbs. (2.45 kg) |

## 12-Piece 3/8" Drive Socket Wrench Set



#### Set consists of the following pieces:

- Four 6-point sockets: 3/8", 7/16", 1/2", and 9/16"
- Four 12-point sockets: 5/8", 11/16", 3/4", and 13/16"
- One spark plug socket: 5/8"
- Two extensions: 1-3/4" and 6" long
- One ratchet
- Hinged metal box

| Cat. No. | Description                         | Weight             |
|----------|-------------------------------------|--------------------|
| 65504    | 3/8" Drive Socket Wrench Set, 12 Pc | 3.6 lbs. (1.63 kg) |

# 13-Piece 1/4" Drive Socket Wrench Set



- Nine 6-point sockets: 3/16", 7/32", 1/4", 9/32", 5/16", 11/32", 3/8", 7/16", and 1/2"
- One spinner handle
- Two extensions: 2" and 6" long
- One ratchet
- Hinged metal box

| Cat. No. | Description                         | Weight             |
|----------|-------------------------------------|--------------------|
| 65500    | 1/4" Drive Socket Wrench Set, 13 Pc | 2.1 lbs. (0.95 kg) |











65500

65504



# **Socket Wrenches**

### 1/4-Inch Drivers and Extensions



| Cat. No. | Description    | Weight          |
|----------|----------------|-----------------|
| 65620    | 4-3/4" Ratchet | 5.1 oz. (145 g) |
| 65621    | Spinner Handle | 3.0 oz. (86 g)  |
| 65622    | 2" Extension   | 0.8 oz. (23 g)  |
| 65623    | 6" Extension   | 2.2 oz. (64 g)  |

### 3/8" Drivers and Extensions



| Cat. No. | Description                       | Weight           |
|----------|-----------------------------------|------------------|
| 65720    | 7-1/2" Ratchet                    | 11.7 oz. (331 g) |
| 65721    | 1-1/2" Extension                  | 1.4 oz. (41 g)   |
| 65722    | 3" Extension                      | 2.4 oz. (68 g)   |
| 65723    | 6" Extension 3/8" Socket Size     | 4.8 oz. (136 g)  |
| 65724    | 5/8" Spark Plug Socket 3/8" Drive | 3.4 oz. (96 g)   |

# 1/2" Drivers and Extensions



| Cat. No. | Description                       | Weight             |
|----------|-----------------------------------|--------------------|
| 65820    | 10-1/2" Ratchet                   | 1.3 lbs. (0.59 kg) |
| 65821    | 5" Extension                      | 7.2 oz. (204 g)    |
| 65823    | 5/8" Spark Plug Socket 1/2" Drive | 2.9 oz. (82 g)     |

# 1/4" Drive Sockets



65604

| Cat. No.      | Size   | Weight          |
|---------------|--------|-----------------|
| Standard — 6- | Point  |                 |
| 65600         | 3/16"  | 0.3 oz. (8.5 g) |
| 65601         | 7/32"  | 0.3 oz. (8.5 g) |
| 65602         | 1/4"   | 0.3 oz. (8.5 g) |
| 65603         | 9/32"  | 0.3 oz. (8.5 g) |
| 65604         | 5/16"  | 0.3 oz. (8.5 g) |
| 65605         | 11/32" | 0.5 oz. (14 g)  |
| 65606         | 3/8"   | 0.6 oz. (17 g)  |
| 65607         | 7/16"  | 0.6 oz. (17 g)  |
| 65608         | 1/2"   | 0.8 oz. (23 g)  |

# 3/8" Drive Sockets



|            |                | 00.02           |
|------------|----------------|-----------------|
| Cat. No.   | Size           | Weight          |
| Standard - | – 6-Point      |                 |
| 65700      | 3/8"           | 0.8 oz. (23 g)  |
| 65701      | 7/16"          | 0.8 oz. (23 g)  |
| 65702      | 1/2"           | 1 oz. (27 g)    |
| 65703      | 9/16"          | 1 oz. (27 g)    |
| Standard D | leep — 6-Point |                 |
| 65710      | 3/8"           | 1.4 oz. (41 g)  |
| 65711      | 7/16"          | 1.6 oz. (45 g)  |
| 65712      | 1/2"           | 2.1 oz. (59 g)  |
| 65713      | 9/16"          | 2.4 oz. (68 g)  |
| 65714      | 5/8"           | 3.5 oz. (99 g)  |
| 65715      | 11/16"         | 4.3 oz. (122 g) |
| 65716      | 3/4"           | 4.5 oz. (128 g) |
| 65717      | 13/16"         | 5.4 oz. (153 g) |
| Standard - | – 12-Point     |                 |
| 65704      | 5/8"           | 1.3 oz. (37 g)  |
| 65705      | 11/16"         | 1.8 oz. (50 g)  |
| 65706      | 3/4"           | 1.9 oz. (54 g)  |
| 65707      | 13/16"         | 2.4 oz. (68 g)  |
| 65708      | 7/8"           | 3.0 oz. (86 g)  |
| Metric —   | 6-Point        |                 |
| 65907      | 7 mm           | 0.6 oz. (17 g)  |
| 65908      | 8 mm           | 0.6 oz. (17 g)  |
| 65909      | 9 mm           | 0.8 oz. (23 g)  |
| 65910      | 10 mm          | 0.8 oz. (23 g)  |
| 65911      | 11 mm          | 0.8 oz. (23 g)  |
| 65912      | 12 mm          | 1.0 oz. (27 g)  |
| 65913      | 13 mm          | 1.1 oz. (31 g)  |
| 65914      | 14 mm          | 1.3 oz. (37 g)  |
| 65915      | 15 mm          | 1.6 oz. (45 g)  |
| 65916      | 16 mm          | 1.4 oz. (41 g)  |
| 65917      | 17 mm          | 1.6 oz. (45 g)  |
| 65918      | 18 mm          | 1.8 oz. (50 g)  |
| 65919      | 19 mm          | 2.2 oz. (64 g)  |
|            |                |                 |









# **Socket Wrench Sets**

#### 1/2" Drive Sockets

| Cat. No.           | Size    | Weight          |
|--------------------|---------|-----------------|
| Standard — 12-Poin | it      |                 |
| 65800              | 7/16"   | 1.9 oz. (54 g)  |
| 65801              | 1/2"    | 1.9 oz. (54 g)  |
| 65802              | 9/16"   | 1.9 oz. (54 g)  |
| 65803              | 5/8"    | 1.9 oz. (54 g)  |
| 65804              | 11/16"  | 2.4 oz. (68 g)  |
| 65805              | 3/4"    | 3.2 oz. (91 g)  |
| 65806              | 13/16"  | 3.2 oz. (91 g)  |
| 65807              | 7/8"    | 3.2 oz. (91 g)  |
| 65808              | 15/16"  | 4.0 oz. (113 g) |
| 65809              | 1"      | 4.8 oz. (136 g) |
| 65810              | 1-1/16" | 5.6 oz. (159 g) |
| 65811              | 1-1/8"  | 6.4 oz. (181 g) |
| 65812              | 1-1/4"  | 8.0 oz. (227 g) |





65829

| Cat. No.             | Size       | Weight          |
|----------------------|------------|-----------------|
| <b>Standard Deep</b> | — 12-Point |                 |
| 65825                | 1/2"       | 4.8 oz. (136 g) |
| 65826                | 9/16"      | 5.0 oz. (142 g) |
| 65827                | 5/8"       | 3.8 oz. (108 g) |
| 65828                | 11/16"     | 5.1 oz. (145 g) |
| 65829                | 3/4"       | 5.8 oz. (164 g) |
| 65830                | 13/16"     | 6.6 oz. (187 g) |
| 65831                | 7/8"       | 6.6 oz. (187 g) |
| 65832                | 15/16"     | 8.8 oz. (249 g) |

# **Ratcheting Box Wrenches** For use in confined spaces and on long studs Different size opening on each end **Corrosion resistant** for greater strength **MADE IN** Reverse ratcheting action by simply turning wrench over

# 7-Piece Ratcheting Box Wrench Set

#### **Additional Features:**

- · Ratcheting box wrenches in vinyl roll-up pouch
- Wrenches flip over to reverse ratchet

| Cat. No. | Set Contains | ;     |               |                   | Weight             |
|----------|--------------|-------|---------------|-------------------|--------------------|
| 68222    |              |       |               |                   | 2.7 lbs. (1.22 kg) |
|          | Cat. No.     | Point | Size          | Length            |                    |
|          | 68200        | 12    | 1/4" x 5/16"  | 4-3/8" (111.1 mm) | _                  |
|          | 68201        | 12    | 3/8" x 7/16"  | 5-1/2" (139.7 mm) |                    |
|          | 68202        | 12    | 1/2" x 9/16"  | 6-7/8" (174.6 mm) |                    |
|          | 68203        | 12    | 5/8" x 11/16" | 8-1/4" (209.6 mm) |                    |
|          | 68204        | 12    | 5/8" x 3/4"   | 8-1/4" (209.6 mm) | _                  |
|          | 68205        | 12    | 11/16" x 3/4" | 9-1/4" (235.0 mm) | _                  |
|          | 68206        | 12    | 13/16" x 7/8" | 9-1/4" (235.0 mm) |                    |









# **Ratcheting Box Wrenches**

## 5-Piece Ratcheting Box Wrench Set

#### **Additional Features:**

- · Ratcheting box wrenches in vinyl roll-up pouch
- Wrenches flip over to reverse ratchet

| Cat. No. | Set Contains | S     |               |                   | Weight             |
|----------|--------------|-------|---------------|-------------------|--------------------|
| 68221    |              |       |               |                   | 1.5 lbs. (0.68 kg) |
|          | Cat. No.     | Point | Size          | Length            |                    |
|          | 68200        | 12    | 1/4" x 5/16"  | 4-3/8" (111.1 mm) | _                  |
|          | 68201        | 12    | 3/8" x 7/16"  | 5-1/2" (139.7 mm) |                    |
|          | 68202        | 12    | 1/2" x 9/16"  | 6-7/8" (174.6 mm) | _                  |
|          | 68203        | 12    | 5/8" x 11/16" | 8-1/4" (209.6 mm) | _                  |
|          | 68204        | 12    | 5/8" x 3/4"   | 8-1/4" (209.6 mm) | _                  |



68221

## **Ratcheting Box Wrenches**

| Cat. No. | Point | Size          | Length            | Weight           |
|----------|-------|---------------|-------------------|------------------|
| 68200    | 12    | 1/4" x 5/16"  | 4-3/8" (111.1 mm) | 2.1 oz. (60 g)   |
| 68201    | 12    | 3/8" x 7/16"  | 5-1/2" (139.7 mm) | 2.9 oz. (82 g)   |
| 68202    | 12    | 1/2" x 9/16"  | 6-7/8" (174.6 mm) | 4.6 oz. (130 g)  |
| 68203    | 12    | 5/8" x 11/16" | 8-1/4" (209.6 mm) | 6.9 oz. (196 g)  |
| 68204    | 12    | 5/8" x 3/4"   | 8-1/4" (209.6 mm) | 6.7 oz. (190 g)  |
| 68205    | 12    | 11/16" x 3/4" | 9-1/4" (235.0 mm) | 8.3 oz. (235 g)  |
| 68206    | 12    | 13/16" x 7/8" | 9-1/4" (235.0 mm) | 11.0 oz. (312 g) |



68201

# **Ratcheting Offset Box Wrenches**

### 5-Piece Fully Reversible Ratcheting Offset Box Wrench Set

• Set of offset reversible ratchet box wrenches in vinyl roll-up pouch

| Cat. No. | Set Contains |       |               |                   | Weight             |
|----------|--------------|-------|---------------|-------------------|--------------------|
| 68245    |              |       |               |                   | 1.6 lbs. (0.73 kg) |
|          | Cat. No.     | Point | Size          | Length            |                    |
|          | 68234        | 6     | 1/4" x 5/16"  | 4-3/8" (111.1 mm) | _                  |
|          | 68236        | 6     | 3/8" x 7/16"  | 5-1/2" (139.7 mm) | <del>_</del>       |
|          | 68238        | 6     | 1/2" x 9/16"  | 6-3/4" (171.5 mm) | _                  |
|          | 68240        | 12    | 5/8" x 11/16" | 8-1/8" (206.4 mm) |                    |
|          | 68242        | 12    | 3/4" x 7/8"   | 9-1/8" (231.8 mm) | <del>_</del>       |




68245

# 3-Piece Fully Reversible Ratcheting Offset Box Wrench Set

• Set of offset reversible ratchet box wrenches in vinyl roll-up pouch

| Cat. No. | Set Contains |       |              |                   | Weight          |
|----------|--------------|-------|--------------|-------------------|-----------------|
| 68244    |              |       |              |                   | 9.8 oz. (278 g) |
|          | Cat. No.     | Point | Size         | Length            |                 |
|          | 68234        | 6     | 1/4" x 5/16" | 4-3/8" (111.1 mm) | _               |
|          | 68236        | 6     | 3/8" x 7/16" | 5-1/2" (139.7 mm) | _               |
|          | 68238        | 6     | 1/2" x 9/16" | 6-3/4" (171.5 mm) | _               |











# **Ratcheting Offset Box Wrenches**

### **Fully Reversible Ratcheting Offset Box Wrenches**

- Both ends are offset 25° for more convenient use in confined spaces
- Quick-flip reversing lever for instant ratchet reversal
- Laminated construction for greater strength
- Chrome-plated for rust resistance
- Different size openings at each end

| Cat. No. | Point | Size          | Length            | Weight          |
|----------|-------|---------------|-------------------|-----------------|
| 68238    | 6     | 1/2" x 9/16"  | 6-3/4" (171.5 mm) | 4.8 oz. (136 g) |
| 68236    | 6     | 3/8" x 7/16"  | 5-1/2" (139.7 mm) | 2.9 oz. (82 g)  |
| 68242    | 12    | 3/4" x 7/8"   | 9-1/8" (231.8 mm) | 8.0 oz. (227 g) |
| 68240    | 12    | 5/8" x 11/16" | 8-1/8" (206.4 mm) | 7.4 oz. (210 g) |
| 68234    | 6     | 1/4" x 5/16"  | 4-3/8" (111.1 mm) | 2.1 oz. (60 g)  |

# **Ratcheting Refrigeration Wrenches**

- Fully reversible for refrigeration-packing gland nuts, valve stem sockets and beam-clamp installation
- Compact in size, with clearly marked sockets for four nut sizes
- Quick-flip reversing lever permits instant ratchet reversal
- Ruggedly built with polished chrome finish for smooth edges for comfort

| Cat. No. | Socket Size                             | Length | Weight          |
|----------|---|--------|-----------------|
| 68309    | 3/16" and 1/4" Sq. x 1/2" and 9/16" Hex |        | 6.9 oz. (196 g) |
| 68310    | 3/16" and 5/16" Sq. x 1/4" and 3/8" Sq. |        | 3.2 oz. (91 g)  |



6000



68310

# **Specialty Wrenches**

#### **Can Wrench**

- Two tools in one saves space in your pouch
- One end opens telephone box fasteners, the other end tightens nuts on binding-post terminals
- The 7/16" socket has a black finish and the 3/8" socket has a silver finish
- Sockets are 1-1/4" (32 mm) deep to fit over long binding posts and are thin-walled for easy access into tight areas
- Socket ends are color-coded for quick identification of socket sizes
- Hex-socket design enables using a wrench to obtain extra torque
- · High-impact, break-resistant handle for long and dependable service
- Sockets are heat-treated, alloy steel

# ELLIN TOOLS (NO. USA CAN NO MONO)

68005



#### Cat. No. Size Length Handle Diameter Weight 68005 3/8" and 7/16" Hex Nut 7" (177.8 mm) 1" (25.4 mm) 5.6 oz. (159 g)

#### **Lineman's Wrenches**

- Forged from special bar steel and heat-treated for long life
- Each end has two different size openings
- Hole is provided at larger end for turning-in standard pole steps
- · Wrench is suited for use on heavy three-bolt guy clamps on which clearance is limited
- Small end is painted silver on Cat. No. 3146A
- Cat. No. 3146B features end openings sized to NEMA hardware specifications



3146B

| Cat. No. | Application             | Large End Opening   | Small End Opening | Color     | Length         | Weight             |
|----------|-------------------------|---------------------|-------------------|-----------|----------------|--------------------|
| 3146     | 5/8" (15.9 mm) Hardware | 29/32" and 1-3/32"  | 5/8" and 13/16"   | Dark Blue | 13" (330.2 mm) | 1.9 lbs. (0.86 kg) |
| 3146A    | 3/4" (19.1 mm) Hardware | 1-1/16" and 1-5/16" | 5/8" and 7/8"     | Dark Blue | 13" (330.2 mm) | 1.7 lbs. (0.77 kg) |
| 3146B    | Bell System Type        | 1-1/16" and 1-3/16" | 11/16" and 7/8"   | Silver    | 13" (330.2 mm) | 1.8 lbs. (0.82 kg) |











# **Specialty Wrenches**

### **Lineman's Ratcheting Wrenches**

- Bolt-through design allows bolts to pass through the socket
- KT152T features side ridges that provide a better grip and includes 13/16" square socket size
- 3/4" and 1" x 1-1/8" combination square socket sizes for most common utility hardware
- Bright yellow socket for easy visibility
- Works on most common utility pole hardware, such as lag bolts, "C" clamps and suspension bolts
- KT155T and KT155HD also offer two popular 12-point wrench sizes: 9/16" and 3/4"





| Cat. No. | Description                         | Length             | Weight             |
|----------|-------------------------------------|--------------------|--------------------|
| KT151T   | Lineman's Ratcheting Wrench         | 13" (330.2 mm)     | 2.1 lbs. (0.95 kg) |
| KT152T   | Lineman's Slim Ratcheting Wrench    | 13-1/4" (336.6 mm) | 2.1 lbs. (0.95 kg) |
| KT155HD  | 5-in-1 Lineman's Wrench, Heavy Duty | 12" (304.8 mm)     | 2.1 lbs. (0.95 kg) |
| KT155T   | 5-in-1 Lineman's Wrench             | 9-3/8" (238.1 mm)  | 1.4 lbs. (0.64 kg) |

#### **Lineman's Box Wrenches**

- Chrome plated finish resists corrosion
- 1/2", 9/16", 5/8" and 3/4" sizes in one tool; 12-point sockets
- Reverse ratcheting action by reversing switches on each end of the wrench
- "See-through" insulating handle confirms metal ends are not connected (Cat. No. KT223X4-INS)
- Textured grooves in handle prevent slipping (Cat. No. KT223X4-INS)
- Solid, one piece design (Cat. No. KT223X4) NOT INSULATED



KT223X4-INS



KT223X4

| Cat. No.    | Description                            | Size                    | Length            | Weight               |
|-------------|--|-------------------------|-------------------|----------------------|
| KT223X4     | Lineman's Ratcheting 4-in-1 Box Wrench | 1/2", 9/16" 5/8", 3/4"  | 9" (228.6 mm)     | 11.2 oz. (318 g)     |
| KT223X4-INS | Lineman's Insulating 4-in-1 Box Wrench | 1/2", 9/16", 5/8", 3/4" | 9" (228.6 mm)     | 11.2 oz. (318 g)     |
| KT223-INS   | Lineman's Insulating Box Wrench        | 9/16", 3/4"             | 8-1/4" (209.6 mm) | 10.00 lbs. (4.54 kg) |

# **Impact Socket Wrenches and Adapters**

- Features three square socket sizes: 3/4", 1", and 1-1/8"
- Fine-tuned ball detent provides improved retention, minimizing drops
- Long hollow shaft allows use on long threaded bolts
- 7/16" hex quick-change adapter included
- Adapters extend or retract head for easy access to the size you need
- Do not exceed 200 ft./lbs. of torque



| Cat. No. | Description                       | Size                       | Length              | Weight             |
|----------|-----------------------------------|----------------------------|---------------------|--------------------|
| NRHD     | 3-in-1 Impact Socket Wrench       | 3/4", 1", 1-1/8"           | 7-3/4" (196.9 mm)   | 2.0 lbs. (0.91 kg) |
| NRHD3    | Single Ended Impact Socket Wrench | to 1-1/8" (28.6 mm) Square | 10" (254.0 mm)      | 2.1 lbs. (0.95 kg) |
| NRHDA    | Impact Socket Adapter for NRHD    | 7/16"                      | 4-29/32" (124.6 mm) | 5.8 oz. (164 g)    |
| NRHDA3   | Impact Socket Adapter for NRHD3   | 1/2"                       | 2-15/32" (62.7 mm)  | 2.9 oz. (82 g)     |
|          |                                   |                            |                     |                    |











# **Construction Wrenches**

### **Adjustable-Head Construction Wrenches**

- Eliminates the need for carrying several fixed-size wrenches
- Forged from select alloy steel with continuous taper handle for aligning bolt and/or rivet holes
- Industrial black finish for corrosion resistance
- Includes lanyard hole for easy tool tethering



| Cat. No. | Max. Size Capacity | Overall Length | Weight             |
|----------|--------------------|----------------|--------------------|
| 3227     | 1-5/16" (33.3 mm)  | 11" (279.4 mm) | 1.2 lbs. (0.54 kg) |
| 3239     | 1-1/2" (38.1 mm)   | 16" (406.4 mm) | 2.4 lbs. (1.09 kg) |

### 1/2"-Drive Ratcheting Construction Wrench

- Accepts 1/2" (12.7 mm) square-drive hex socket
- Reversible ratchet
- Eliminates the need for carrying several fixed-size wrenches
- Forged from select alloy steel with continuous taper handle for aligning bolt and/or rivet holes
- Industrial black finish for corrosion resistance



| Cat. No. | Overall Length | Weight             |
|----------|----------------|--------------------|
| 3238     | 15" (381.0 mm) | 2.1 lbs. (0.95 kg) |

#### **Erection Wrenches**

- Forged from select alloy steel to withstand high-leverage and heavy loads
- Extra-heavy-duty head area gives maximum strength and durability
- Continuous taper of handle makes lining-up bolt holes easy and works on a range of bolt-hole sizes without binding
- Extra-large hub area works on larger diameter holes better than other wrenches
- Catalog number, bolt size and nominal opening size are stamped on every wrench for easy identification
- American Bridge design
- Cat. Nos. 3212TT, 3213TT, and 3214TT feature tether hole for working at height



| Cat. No.          | Nut Type        | Bolt Size      | Nominal Opening   | Head Width       | Taper Diameter                   | Overall Length     | Weight             |
|-------------------|-----------------|----------------|-------------------|------------------|----------------------------------|--------------------|--------------------|
| 3210              | U.S. Heavy      | 1/2" (12.7 mm) | 7/8" (22.2 mm)    | 2-1/4" (57.2 mm) | 7/8" to 3/16" (22.2 to 4.8 mm)   | 14-3/4" (374.7 mm) | 1.4 lbs. (0.64 kg) |
| 3211              | U.S. Heavy      | 5/8" (15.9 mm) | 1-1/16" (27.0 mm) | 2-1/4" (57.2 mm) | 7/8" to 3/16" (22.2 to 4.8 mm)   | 14-3/4" (374.7 mm) | 1.3 lbs. (0.59 kg) |
| 3212              | U.S. Heavy      | 3/4" (19.1 mm) | 1-1/4" (31.8 mm)  | 2-1/2" (63.5 mm) | 1" to 1/4" (25.4 to 6.4 mm)      | 16-5/8" (422.3 mm) | 2.0 lbs. (0.91 kg) |
| 3213              | U.S. Heavy      | 7/8" (22.2 mm) | 1-7/16" (36.5 mm) | 3" (76.2 mm)     | 1-1/8" to 9/32" (28.6 to 7.1 mm) | 17-3/8" (441.3 mm) | 2.7 lbs. (1.22 kg) |
| 3214              | U.S. Heavy      | 1" (25.4 mm)   | 1-5/8" (41.3 mm)  | 3-5/8" (92.1 mm) | 1-1/8" to 1/4" (28.6 to 6.4 mm)  | 18" (457.2 mm)     | 3.4 lbs. (1.54 kg) |
| 3219              | U.S. Regular    | 1/2" (12.7 mm) | 3/4" (19.1 mm)    | 2-1/4" (57.2 mm) | 7/8" x 1/2" (22.2 to 12.7 mm)    | 14-3/4" (374.7 mm) | 1.4 lbs. (0.64 kg) |
| 3220              | U.S. Regular    | 1/2" (12.7 mm) | 13/16" (20.6 mm)  | 2-1/4" (57.2 mm) | 7/8" to 3/16" (22.2 to 4.8 mm)   | 14-3/4" (374.7 mm) | 1.4 lbs. (0.64 kg) |
| 3221              | U.S. Regular    | 5/8" (15.9 mm) | 1" (25.4 mm)      | 2-1/4" (57.2 mm) | 7/8" to 3/16" (22.2 to 4.8 mm)   | 14-3/4" (374.7 mm) | 1.3 lbs. (0.59 kg) |
| 3222              | U.S. Regular    | 3/4" (19.1 mm) | 1-1/8" (28.6 mm)  | 2-1/2" (63.5 mm) | 1" to 1/4" (25.4 to 6.4 mm)      | 16-5/8" (422.3 mm) | 2.0 lbs. (0.91 kg) |
| 3223              | U.S. Regular    | 7/8" (22.2 mm) | 1-5/16" (33.3 mm) | 3" (76.2 mm)     | 1-1/8" to 9/32" (28.6 to 7.1 mm) | 17-3/8" (441.3 mm) | 2.9 lbs. (1.32 kg) |
| 3224              | U.S. Regular    | 1" (25.4 mm)   | 1-1/2" (38.1 mm)  | 3-5/8" (92.1 mm) | 1-1/8" to 1/4" (28.6 to 6.4 mm)  | 18" (457.2 mm)     | 3.4 lbs. (1.54 kg) |
| 3231              | Utility         | 5/8" (15.9 mm) | 15/16" (23.8 mm)  | 2-1/4" (57.2 mm) | 7/8" to 3/16" (22.2 to 4.8 mm)   | 14-3/4" (374.7 mm) | 1.3 lbs. (0.59 kg) |
| 3232              | Utility         | 3/4" (19.1 mm) | 1-1/16" (27.0 mm) | 2-1/2" (63.5 mm) | 1" to 1/4" (25.4 to 6.4 mm)      | 16-5/8" (422.3 mm) | 2.0 lbs. (0.91 kg) |
| <b>Erection W</b> | renches with Te | ther Hole      |                   |                  |                                  |                    |                    |
| 3212TT <b>NEW</b> | U.S. Heavy      | 3/4" (19.1 mm) | 1-1/4" (31.8 mm)  | 2-1/2" (63.5 mm) | 1" to 1/4" (25.4 to 6.4 mm)      | 16-5/8" (422.3 mm) | 2.0 lbs. (0.91 kg) |
| 3213TT <b>NEW</b> | U.S. Heavy      | 7/8" (22.2 mm) | 1-7/16" (36.5 mm) | 3" (76.2 mm)     | 1-1/8" to 9/32" (28.6 to 7.1 mm) | 17-3/8" (441.3 mm) | 2.7 lbs. (1.22 kg) |
| 3214TT <b>NEW</b> | !! U.S. Heavy   | 1" (25.4 mm)   | 1-5/8" (41.3 mm)  | 3-5/8" (92.1 mm) | 1-1/8" to 1/4" (28.6 to 6.4 mm)  | 18" (457.2 mm)     | 3.4 lbs. (1.54 kg) |







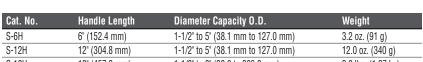
S12H



# **Strap Wrenches**

# **Grip-It® Strap Wrenches**

- Completely adjustable strap wrench
- Works in the tightest quarters
- Urethane-covered, high-strength belting attached to lightweight, I-beam handle
- Cam-action design permits uniform, high-torque application
- Under normal conditions, will not scratch, damage or deform polished pipe and fittings, plastic pipe and fittings, oil and water filters, glass pipe, PVC conduit, or polished shafts
- Also works on alternator belts, flywheels, and propeller assemblies





# **Torque Wrenches**

### Micro-Adjustable Torque-Sensing Wrenches with **Square-Drive Ratchet Head**

- Micro-adjustable for increased accuracy
- · Easy to read and adjust with quick release lever
- Stainless steel handle provides improved, more comfortable grip
- N.I.S.T. traceable calibration certificate meeting the ASME standard of ±4%



| Cat. No. | Drive Size     | Range                              | Length             | Weight             |
|----------|----------------|------------------------------------|--------------------|--------------------|
| 57000    | 3/8" (9.5 mm)  | 10 - 100 ft. lb. (13.6 - 135.6 Nm) | 14-1/8" (358.8 mm) | 2.0 lbs. (0.91 kg) |
| 57005    | 3/8" (9.5 mm)  | 30 - 250 in. lb. (40.7 - 338.9 Nm) | 10-5/8" (269.9 mm) | 1.2 lbs. (0.54 kg) |
| 57010    | 1/2" (12.7 mm) | 30 - 250 ft. lb. (40.7 - 338.9 Nm) | 24-1/4" (616.0 mm) | 3.7 lbs. (1.68 kg) |

# **Master Electrician's Torque Tool Kit**

- Two micrometer-adjustable torque wrenches
- Nine hex-wrench bits
- Two 7/16" hex-wrench extensions
- One 7/16" female hex-wrench adapter coupler
- One hex-to-square adapter for wrenches and one adapter for screwdrivers
- One adjustable torque screwdriver
- Seven screwdriver bits; five slotted, two Phillips
- Hinged metal box
- Additional torque screwdrivers available in screwdriver section

| Cat. No. | Description                           | Weight             |
|----------|---------------------------------------|--------------------|
| 57060    | Master Electrician's Torque Kit 25 Pc | 9.6 lbs. (4.35 kg) |









