# ProLabs

## SFP-10GB-DW42-80-I-C

MSA and TAA 10GBase-DWDM 100GHz SFP+ Transceiver (SMF, 1543.73nm, 80km, LC, DOM, -40 to 85C)

## Features:

- SFF-8432 and SFF-8472 Compliance
- Duplex LC Connector
- Temperature-stabilized EML transmitter and APD receiver
- Single-mode Fiber
- Industrial Temperature -40 to 85 Celsius
- Hot Pluggable
- Metal with Lower EMI
- Excellent ESD Protection
- RoHS Compliant and Lead Free



#### **Applications:**

- 10x Gigabit Ethernet over DWDM
- 8x/10x Fibre Channel
- Access and Enterprise

## **Product Description**

This MSA Compliant SFP+ transceiver provides 10GBase-DWDM throughput up to 80km over single-mode fiber (SMF) using a wavelength of 1543.73nm via an LC connector. It is built to MSA standards and is uniquely serialized and data-traffic and application tested to ensure that they will integrate into your network seamlessly. Digital optical monitoring (DOM) support is also present to allow access to real-time operating parameters. This transceiver is Trade Agreements Act (TAA) compliant. We stand behind the quality of our products and proudly offer a limited lifetime warranty.

ProLabs's transceivers are RoHS compliant and lead-free.

TAA refers to the Trade Agreements Act (19 U.S.C. & 2501-2581), which is intended to foster fair and open international trade. TAA requires that the U.S. Government may acquire only "U.S. – made or designated country end products."



Rev. 061522

## **Regulatory Compliance**

- ESD to the Electrical PINs: compatible with MIL-STD-883E Method 3015.4
- ESD to the LC Receptacle: compatible with IEC 61000-4-3
- EMI/EMC compatible with FCC Part 15 Subpart B Rules, EN55022:2010
- Laser Eye Safety compatible with FDA 21CFR, EN60950-1& EN (IEC) 60825-1,2
- RoHS compliant with EU RoHS 2.0 directive 2015/863/EU

## Wavelength Guide (100GHz ITU-T Channel)

| 61   196.1   1528.77     60   196.0   1529.55     59   195.9   1530.33     58   195.8   1531.12     57   195.7   1531.90     56   195.6   1532.68     55   195.5   1533.47     54   195.4   1534.25     53   195.3   1535.82     51   195.1   1536.61     50   195.0   1537.40     64   194.9   1538.19     65   194.7   1539.77     66   194.5   1541.35     64   194.8   1538.98     67   194.7   1539.77     66   194.5   1541.35     64   194.4   1542.94     65   194.5   1541.35     64   194.3   1542.94     62   194.2   1543.73     64   194.0   1545.32     65   193.6   1546.92     77   19 | ITU Channel # | Frequency (THZ) | Center Wavelength (nm) |
|--|---------------|-----------------|------------------------|
| 59   195.9   1530.33     58   195.8   1531.12     57   195.7   1531.90     56   195.6   1532.68     55   195.5   1533.47     54   195.4   1534.25     53   195.2   1535.82     51   195.1   1536.61     50   195.0   1537.40     48   194.9   1538.19     48   194.9   1538.19     48   194.7   1539.77     46   194.6   1540.56     47   194.7   1539.77     46   194.4   1542.14     43   194.4   1542.14     43   194.2   1543.73     44   194.1   1545.32     39   193.9   1546.12     38   193.8   1546.92     37   193.7   1547.72     36   193.6   1548.51     35   193.4   1550.12     33   19 | 61            | 196.1           | 1528.77                |
| 58   195.8   1531.12     57   195.7   1531.90     56   195.6   1532.68     55   195.5   1533.47     54   1534.25   53     53   195.4   1534.25     53   195.2   1535.64     52   195.0   1537.40     49   194.9   1538.19     48   194.9   1538.98     47   194.7   1539.77     46   194.6   1540.56     47   194.7   1539.77     46   194.6   1540.56     47   194.7   1539.77     46   194.6   1540.56     47   194.4   1542.14     48   194.3   1542.94     42   194.2   1543.73     41   194.4   1542.14     43   194.9   1545.32     39   193.9   1546.12     38   193.8   1546.92     37   193.7 | 60            | 196.0           | 1529.55                |
| 57   195.7   1531.90     56   195.6   1532.68     55   195.5   1533.47     54   195.4   1536.425     53   195.3   1535.04     52   195.2   1535.82     51   195.1   1536.61     50   195.0   1537.40     49   194.9   1538.19     48   194.8   1533.98     47   194.7   1539.77     46   194.6   1540.56     45   194.5   1541.35     44   194.4   1542.14     43   194.3   1542.94     42   194.2   1543.73     41   194.1   1545.32     39   195.4   1545.32     39   195.6   1543.5     40   194.0   1545.32     39   195.6   1545.32     39   195.6   1545.32     36   193.6   1546.12     38   15 | 59            | 195.9           | 1530.33                |
| 56   195.6   1532.68     55   195.5   1533.47     54   195.4   1534.25     53   195.3   1535.04     52   195.2   1535.82     51   195.0   1537.40     49   1538.19   148     48   194.9   1538.19     48   194.7   1539.77     46   194.6   1540.56     45   194.5   1541.35     44   194.4   1542.14     43   194.3   1542.94     44   194.4   1542.94     42   194.2   1543.73     44   194.1   1542.94     42   194.2   1543.73     41   194.0   1545.32     39   193.9   1546.12     38   193.8   1546.92     37   193.7   1547.72     36   193.6   1549.32     34   193.4   1550.12     33   193. | 58            | 195.8           | 1531.12                |
| 55   195.5   1533.47     54   195.4   1534.25     53   195.3   1535.04     52   195.2   1535.82     51   195.1   1536.61     50   195.0   1537.40     49   194.9   1538.19     48   194.8   1538.98     47   194.7   1539.77     46   194.6   1540.56     45   194.5   1541.35     44   194.4   1542.14     43   194.4   1542.14     44   194.4   1542.14     43   194.2   1543.73     44   194.1   1542.14     45   194.2   1543.73     46   194.0   1545.32     39   193.9   1546.12     38   193.8   1546.92     37   193.7   1547.72     36   193.6   1548.51     35   193.6   1549.32     34   19 | 57            | 195.7           | 1531.90                |
| 54   195.4   1534.25     53   195.3   1535.04     52   195.2   1535.82     51   195.1   1536.61     50   195.0   1537.40     49   194.9   1538.19     48   194.8   1538.98     47   194.7   1539.77     46   194.6   1540.35     44   194.4   1542.14     43   194.3   1542.14     44   194.4   1542.14     43   194.2   1543.73     41   194.2   1543.73     42   194.2   1543.51     40   194.0   1545.32     39   193.9   1546.12     38   193.8   1546.92     37   193.7   1547.72     36   193.6   1548.51     35   193.4   1550.12     33   193.3   1550.92     34   193.4   1550.12     35   19 | 56            | 195.6           | 1532.68                |
| 53   195.3   1535.04     52   195.2   1535.82     51   195.1   1536.61     50   195.0   1537.40     49   194.9   1538.19     48   194.8   1539.77     46   194.7   1539.77     46   194.6   1540.56     45   194.5   1541.35     44   194.4   1542.14     43   194.3   1542.94     42   194.2   1543.73     41   194.1   1544.53     40   194.0   1545.32     39   193.9   1546.12     38   193.8   1546.92     37   193.7   1547.72     36   193.6   1548.51     35   193.5   1549.32     34   193.4   1550.12     35   193.3   1550.92     34   193.4   1550.12     35   193.2   1551.72     31   19 | 55            | 195.5           | 1533.47                |
| 52195.21535.8251195.11536.6150195.01537.4049194.91538.1948194.81538.9847194.71539.7746194.61540.5645194.51541.3544194.41542.1443194.21543.7344194.21543.7345194.51543.7346194.31542.9447194.11544.5348194.31545.3239193.91546.1238193.81546.9237193.71547.7236193.61548.5135193.51549.3234193.41550.1233193.31550.9232193.11552.5230193.01553.33   | 54            | 195.4           | 1534.25                |
| 51195.11536.6150195.01537.4049194.91538.1948194.81538.9847194.71539.7746194.61540.5645194.51541.3544194.41542.1443194.21543.7341194.11544.5340194.01545.3239193.91546.1238193.61547.7236193.61548.5137193.71547.7236193.41550.1232193.21551.7231193.01553.33   | 53            | 195.3           | 1535.04                |
| 50195.01537.4049194.91538.1948194.81538.9847194.71539.7746194.61540.5645194.51541.3544194.41542.1443194.21542.9442194.11544.5340194.01545.3239193.91546.1238193.81546.9237193.71547.7236193.61548.5133193.41550.1234193.21551.7231193.01552.5230193.01553.33   | 52            | 195.2           | 1535.82                |
| 49194.91538.1948194.81538.9847194.71539.7746194.61540.5645194.51541.3544194.41542.1443194.21543.7341194.11544.5340194.01545.3239193.91546.1236193.61548.5135193.41549.234193.31550.9232193.01551.7230193.01553.33  | 51            | 195.1           | 1536.61                |
| 48194.81538.9847194.71539.7746194.61540.5645194.51541.3544194.41542.1443194.31542.9442194.21543.7341194.11544.5340193.91546.1238193.81546.9237193.71547.7236193.61548.5135193.41550.1234193.31550.9232193.11551.7231193.01553.33   | 50            | 195.0           | 1537.40                |
| 47194.71539.7746194.61540.5645194.51541.3544194.41542.1443194.31542.9442194.11543.7341194.01545.3239193.91546.1238193.81546.9237193.71547.7236193.51549.3237193.51549.3234193.41550.1233193.31550.9232193.11552.5230193.01553.33   | 49            | 194.9           | 1538.19                |
| 46194.61540.5645194.51541.3544194.41542.1443194.31542.9442194.21543.7341194.11544.5340194.01545.3239193.91546.1238193.81546.9237193.71547.7236193.61548.5135193.41550.1234193.41550.9232193.11552.5230193.01553.33   | 48            | 194.8           | 1538.98                |
| 45194.51541.3544194.41542.1443194.31542.9442194.21543.7341194.11544.5340194.01545.3239193.91546.1238193.81546.9237193.71547.7236193.61548.5135193.41550.1234193.31550.9232193.11552.5230193.01553.33   | 47            | 194.7           | 1539.77                |
| 44194.41542.1443194.31542.9442194.21543.7341194.11544.5340194.01545.3239193.91546.1238193.81546.9237193.71547.7236193.61548.5135193.41550.1234193.31550.9232193.11552.5230193.01553.33   | 46            | 194.6           | 1540.56                |
| 43194.31542.9442194.21543.7341194.11544.5340194.01545.3239193.91546.1238193.81546.9237193.71547.7236193.61548.5135193.41550.1234193.31550.9232193.11551.7230193.01553.33   | 45            | 194.5           | 1541.35                |
| 42194.21543.7341194.11544.5340194.01545.3239193.91546.1238193.81546.9237193.71547.7236193.61548.5135193.41550.1234193.31550.9232193.11552.5230193.01553.33   | 44            | 194.4           | 1542.14                |
| 41194.11544.5340194.01545.3239193.91546.1238193.81546.9237193.71547.7236193.61548.5135193.51549.3234193.41550.1233193.21551.7231193.11552.5230193.01553.33   | 43            | 194.3           | 1542.94                |
| 40194.01545.3239193.91546.1238193.81546.9237193.71547.7236193.61548.5135193.51549.3234193.41550.1233193.21550.9232193.11552.5230193.01553.33   | 42            | 194.2           | 1543.73                |
| 39193.91546.1238193.81546.9237193.71547.7236193.61548.5135193.51549.3234193.41550.1232193.21551.7231193.11552.5230193.01553.33   | 41            | 194.1           | 1544.53                |
| 38193.81546.9237193.71547.7236193.61548.5135193.51549.3234193.41550.1233193.21550.9232193.21551.7231193.11552.5230193.01553.33   | 40            | 194.0           | 1545.32                |
| 37193.71547.7236193.61548.5135193.51549.3234193.41550.1233193.31550.9232193.21551.7231193.11552.5230193.01553.33   | 39            | 193.9           | 1546.12                |
| 36193.61548.5135193.51549.3234193.41550.1233193.31550.9232193.21551.7231193.11552.5230193.01553.33   | 38            | 193.8           | 1546.92                |
| 35193.51549.3234193.41550.1233193.31550.9232193.21551.7231193.11552.5230193.01553.33   | 37            | 193.7           | 1547.72                |
| 34193.41550.1233193.31550.9232193.21551.7231193.11552.5230193.01553.33   | 36            | 193.6           | 1548.51                |
| 33 193.3 1550.92   32 193.2 1551.72   31 193.1 1552.52   30 193.0 1553.33  | 35            | 193.5           | 1549.32                |
| 32   193.2   1551.72     31   193.1   1552.52     30   193.0   1553.33   | 34            | 193.4           | 1550.12                |
| 31   193.1   1552.52     30   193.0   1553.33  | 33            | 193.3           | 1550.92                |
| <b>30</b> 193.0 1553.33  | 32            | 193.2           | 1551.72                |
|  | 31            | 193.1           | 1552.52                |
| <b>29</b> 192.9 1554.13  | 30            | 193.0           | 1553.33                |
|  | 29            | 192.9           | 1554.13                |

| 28 | 192.8 | 1554.94 |
|----|-------|---------|
| 27 | 192.7 | 1555.75 |
| 26 | 192.6 | 1556.55 |
| 25 | 192.5 | 1557.36 |
| 24 | 192.4 | 1558.17 |
| 23 | 192.3 | 1558.98 |
| 22 | 192.2 | 1559.79 |
| 21 | 192.1 | 1560.61 |
| 20 | 192.0 | 1561.42 |
| 19 | 191.9 | 1562.23 |
| 18 | 191.8 | 1563.05 |
| 17 | 191.7 | 1563.86 |

# Absolute Maximum Ratings

| Parameter                  | Symbol | Min. | Тур.    | Max.  | Unit | Notes |
|----------------------------|--------|------|---------|-------|------|-------|
| Maximum Supply Voltage     | Vcc    | 0.5  |         | 4.0   | V    |       |
| Storage Temperature        | Tstg   | -40  |         | +85   | °C   | 1     |
| Operating Case Temperature | Тс     | -40  |         | +85   | °C   |       |
| Data Rate                  | BR     | 1.2  | 10.3125 | 11.3  | Gbps | 2     |
| Bit Error Rate             | BER    |      |         | 10-12 |      |       |
| Supply Current             | lcc    |      | 450     | 500   | mA   | 3     |

## Notes:

- 1. Ambient temperature.
- 2. IEEE 802.3ae.
- 3. For electrical power interface.

## Electrical Characteristics Vcc=3.4 to 3.46V, Tc

| Parameter                     | Symbol          | Min. | Тур. | Max.       | Unit | Notes |  |  |
|-------------------------------|-----------------|------|------|------------|------|-------|--|--|
| Input Voltage                 | Vcc             | 3.14 | 3.3  | 3.46       | V    |       |  |  |
| Power Consumption             | P <sub>D</sub>  |      |      | 1.5        | W    |       |  |  |
| Transmitter                   | Transmitter     |      |      |            |      |       |  |  |
| Differential Input Impedance  | ZIN             |      | 100  |            | Ω    |       |  |  |
| Differential Data Input Swing | VIN,pp          | 300  |      | 850        | mV   |       |  |  |
| Transmit Enable voltage       | V <sub>D</sub>  | 2    |      | Vcc        | V    |       |  |  |
| Transmit Enable voltage       | V <sub>EN</sub> | VeeT |      | VeeT + 0.8 | V    |       |  |  |

| Receiver                             |         |      |  |           |    |  |
|--------------------------------------|---------|------|--|-----------|----|--|
| Differential Data Output Swing       | VOUT_pp | 300  |  | 850       | mV |  |
| Data Output Rise/Fall Time (20%-80%) | Tr/Tf   | 28   |  |           | ps |  |
| LOS Asserted                         | LOSA    | 2    |  | Host_Vcc  | V  |  |
| LOS De-Asserted                      | LOSD    | VeeR |  | VeeR+ 0.5 | V  |  |

## Notes:

1. For electrical power interface.

# **Optical Characteristics**

| Parameter                        | Symbol           | Min   | Тур. | Max   | Unit  | Notes |  |
|----------------------------------|------------------|-------|------|-------|-------|-------|--|
| Transmitter                      |                  |       |      |       |       |       |  |
| Optical Power                    | PTX              | 0     |      | 4     | dBm   | 1     |  |
| Optical Wavelength               | λ                | λ-0.1 | λ    | λ+0.1 | nm    | 2     |  |
| Extinction Ratio                 | ER               | 9     |      |       | dB    |       |  |
| Spectral Width (-20dB)           | Δλ               |       |      | 0.6   | nm    |       |  |
| Side Mode Suppression Ratio      | SMSR             | 30    |      |       | dB    |       |  |
| Relative Intensity Noise         | RIN              |       |      | -128  | dB/Hz |       |  |
| Transmitter Dispersion Penalty   | TDP              |       |      | 3.2   | dB    |       |  |
| Launch Power of OFF Transmitter  | Poff             |       |      | -30   | dBm   | 1     |  |
| Receiver                         |                  |       |      |       |       |       |  |
| Optical Center Wavelength        | λc               | 1260  |      | 1620  | nm    |       |  |
| Average Receive Power            | P <sub>RX</sub>  | -24   |      | -7    | dBm   |       |  |
| Receiver Sensitivity @ 10.3 GBps | PX_SEN           |       |      | -24   | dBm   | 3     |  |
| Receiver Reflectance             | TR <sub>RX</sub> |       |      | -27   | dB    |       |  |
| LOS Assert                       | LOSA             | -35   |      |       | dB    |       |  |
| LOS De-assert                    | LOSD             |       |      | -27   | dB    |       |  |
| LOS Hysteresis                   | LOSH             | 0.5   |      |       | dB    |       |  |

## Notes:

- 1. Average.
- 2.  $\lambda$  = specified ITU Grid wavelength.
- 3. Measured with PRBS  $2^{31}$ -1 test mode, BER<10<sup>-12</sup>.

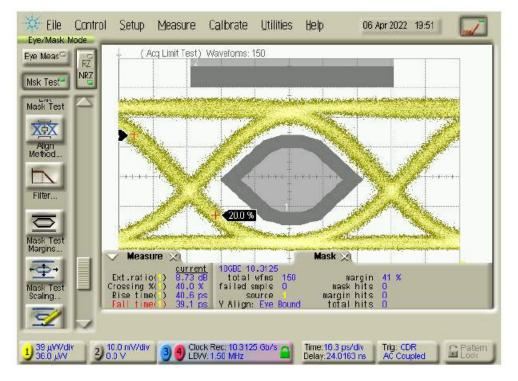
# **Pin Descriptions**

| Pin | Symbol     | Name/Descriptions  | Ref. |
|-----|------------|--|------|
| 1   | VeeT       | Transmitter Ground (Common with Receiver Ground).                | 1    |
| 2   | TX_Fault   | Transmitter Fault.   |      |
| 3   | TX_Disable | Transmitter Disable. Laser output disabled on "high" or "open."  | 2    |
| 4   | SDA        | 2-Wire Serial Interface Data.                                    | 3    |
| 5   | SCL        | 2-Wire Serial Interface Clock.                                   | 3    |
| 6   | MOD_ABS    | Module Absent. Grounded within the module.                       | 3    |
| 7   | RSO        | Rate Select 0. Not used.   |      |
| 8   | LOS        | Loss of Signal indication. "Logic 0" indicates normal operation. | 4    |
| 9   | RS1        | Rate Select 1. Not used.   | 1    |
| 10  | VeeR       | Receiver Ground (Common with Transmitter Ground).                | 1    |
| 11  | VeeR       | Receiver Ground (Common with Transmitter Ground).                | 1    |
| 12  | RD-        | Receiver Inverted Data out. AC Coupled.                          |      |
| 13  | RD+        | Receiver Non-inverted DATA out. AC Coupled.                      |      |
| 14  | VeeR       | Receiver Ground (Common with Transmitter Ground).                | 1    |
| 15  | VccR       | Receiver Power Supply.   |      |
| 16  | VccT       | Transmitter Power Supply.  |      |
| 17  | VeeT       | Transmitter Ground (Common with Receiver Ground).                | 1    |
| 18  | TD+        | Transmitter Non-Inverted Data In. AC Coupled.                    |      |
| 19  | TD-        | Transmitter Inverted Data In. AC Coupled.                        |      |
| 20  | VeeT       | Transmitter Ground (Common with Receiver Ground).                | 1    |

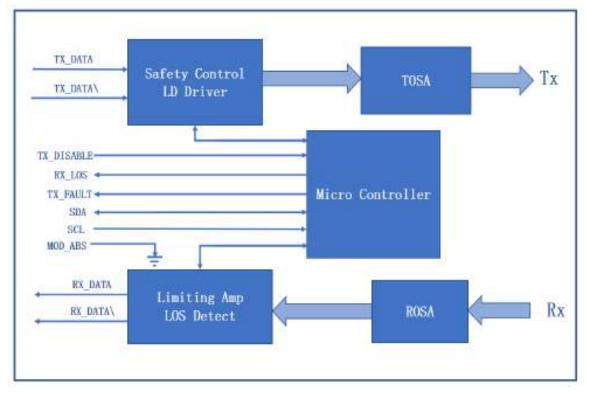
## Notes:

- 1. Circuit ground is isolated form chassis ground.
- 2. Disable TDIS>2Vor open. Enable TDIS<0.8V.
- 3. Should be pulled up with  $4.7k\Omega$ -10K $\Omega$  on host board to a voltage between 2V and 3.46V.
- 4. LOS is open collector output.

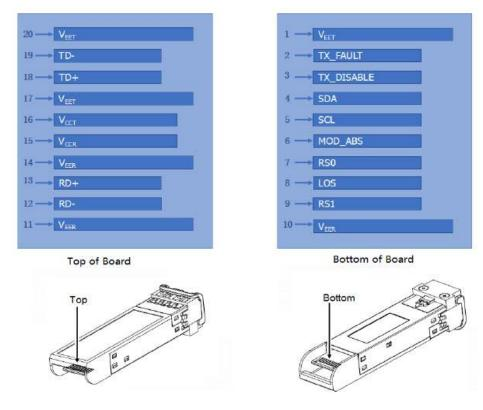
## **Typical eye Diagram**



## **Block Diagram**



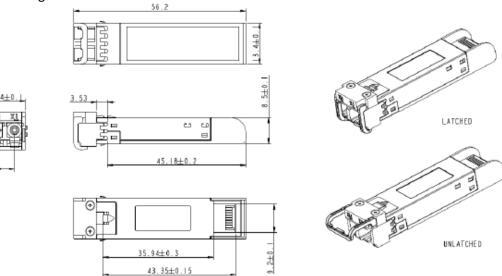
# **Electrical Pad Layout**



## **Mechanical Specifications**

Module Weight: 16.5g Dust Cap Weight: 0.95g

6.2



All Dimensions are ±0.2mm unless otherwise specified

## **About ProLabs**

Our experience comes as standard; for over 15 years ProLabs has delivered optical connectivity solutions that give our customers freedom and choice through our ability to provide seamless interoperability. At the heart of our company is the ability to provide state-of-the-art optical transport and connectivity solutions that are compatible with over 90 optical switching and transport platforms.

## **Complete Portfolio of Network Solutions**

ProLabs is focused on innovations in optical transport and connectivity. The combination of our knowledge of optics and networking equipment enables ProLabs to be your single source for optical transport and connectivity solutions from 100Mb to 400G while providing innovative solutions that increase network efficiency. We provide the optical connectivity expertise that is compatible with and enhances your switching and transport equipment.

## **Trusted Partner**

Customer service is our number one value. ProLabs has invested in people, labs and manufacturing capacity to ensure that you get immediate answers to your questions and compatible product when needed. With Engineering and Manufacturing offices in the U.K. and U.S. augmented by field offices throughout the U.S., U.K. and Asia, ProLabs is able to be our customers best advocate 24 hours a day.

Contact Information ProLabs US Email: sales@prolabs.com Telephone: 952-852-0252

ProLabs UK

Email: salessupport@prolabs.com Telephone: +44 1285 719 600