CMR5H-06

SURFACE MOUNT SILICON HYPERFAST RECOVERY RECTIFIER 5.0 AMP, 600 VOLT





www.centralsemi.com

DESCRIPTION:

The CENTRAL SEMICONDUCTOR CMR5H-06 is a HyperFast power rectifier manufactured in the epoxy molded SMC case. The extremely fast reverse recovery characteristics make this device an ideal choice for PFC and other fast switching applications.

MARKING CODE: C5H06

APPLICATIONS:

- · Power factor correction
- Motor control
- DC-DC output rectification
- Freewheeling diode

FEATURES:

- HyperFast recovery time (20ns TYP)
- · High surge capability
- · Low leakage current

MAXIMUM RATINGS: (T_A=25°C unless otherwise noted)

· //	SYMBOL	UNITS	
Peak Repetitive Reverse Voltage	V_{RRM}	600	V
DC Blocking Voltage	V_{R}	600	V
RMS Reverse Voltage	V _{R(RMS)}	420	V
Average Forward Current (T _L =75°C)	Îo	5.0	Α
Peak Forward Surge Current, tp=8.3ms	I _{FSM}	100	Α
Operating and Storage Junction Temperature	T _J , T _{stg}	-65 to +175	°C
Thermal Resistance	ΘΠ	10	°C/W

ELECTRICAL CHARACTERISTICS: (T_Δ=25°C unless otherwise noted)

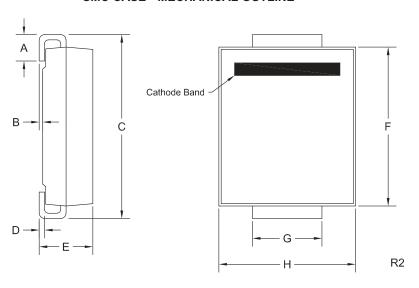
LLLOTTION	L OHARAGIERIO HOO. (1A-25 O unit	JOS OLITICI WISC	, Holou		
SYMBOL	TEST CONDITIONS	MIN	TYP	MAX	UNITS
I_R	V _R =600V		0.2	1.0	μΑ
I_{R}	V _R =600V, T _A =150°C			500	μΑ
BV_R	I _R =100μA	600			V
V_{F}	I _F =5.0A		1.55	2.0	V
C_{J}	V _R =4.0V, f=1.0MHz		17		pF
t _{rr}	I _F =5.0A, V _R =400V, di\dt=200A/μs		20	22	ns

CMR5H-06

SURFACE MOUNT SILICON HYPERFAST RECOVERY RECTIFIER 5.0 AMP, 600 VOLT



SMC CASE - MECHANICAL OUTLINE



MARKING CODE: C5H06

DIMENSIONS						
	INCHES		MILLIMETERS			
SYMBOL	MIN	MAX	MIN	MAX		
Α	0.030	0.060	0.76	1.52		
В	0.002	0.008	0.05	0.20		
С	0.305	0.320	7.75	8.13		
D	0.006	0.012	0.15	0.31		
Е	0.079	0.103	2.00	2.62		
F	0.260	0.280	6.60	7.11		
G	0.108	0.128	2.75	3.25		
Н	0.220	0.245	5.59	6.22		
SMC (REV: R2)						

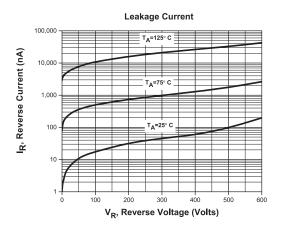
R1 (27-July 2018)

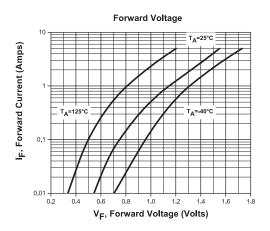
CMR5H-06

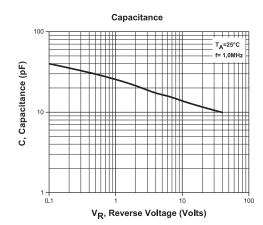
SURFACE MOUNT SILICON HYPERFAST RECOVERY RECTIFIER 5.0 AMP, 600 VOLT

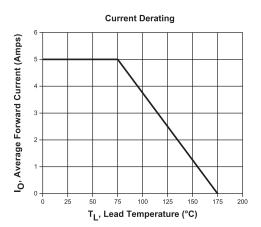


TYPICAL ELECTRICAL CHARACTERISTICS









OUTSTANDING SUPPORT AND SUPERIOR SERVICES



PRODUCT SUPPORT

Central's operations team provides the highest level of support to insure product is delivered on-time.

- Supply management (Customer portals)
- · Inventory bonding
- · Consolidated shipping options

- · Custom bar coding for shipments
- · Custom product packing

DESIGNER SUPPORT/SERVICES

Central's applications engineering team is ready to discuss your design challenges. Just ask.

- Free guick ship samples (2nd day air)
- Online technical data and parametric search
- SPICE models
- · Custom electrical curves
- · Environmental regulation compliance
- · Customer specific screening
- · Up-screening capabilities

- Special wafer diffusions
- PbSn plating options
- Package details
- Application notes
- · Application and design sample kits
- · Custom product and package development

REQUESTING PRODUCT PLATING

- 1. If requesting Tin/Lead plated devices, add the suffix "TIN/LEAD" to the part number when ordering (example: 2N2222A TIN/LEAD).
- 2. If requesting Lead (Pb) Free plated devices, add the suffix "PBFREE" to the part number when ordering (example: 2N2222A PBFREE).

CONTACT US

Corporate Headquarters & Customer Support Team

Central Semiconductor Corp. 145 Adams Avenue Hauppauge, NY 11788 USA

Main Tel: (631) 435-1110 Main Fax: (631) 435-1824

Support Team Fax: (631) 435-3388

www.centralsemi.com

Worldwide Field Representatives: www.centralsemi.com/wwreps

Worldwide Distributors:

www.centralsemi.com/wwdistributors

For the latest version of Central Semiconductor's **LIMITATIONS AND DAMAGES DISCLAIMER**, which is part of Central's Standard Terms and Conditions of sale, visit: www.centralsemi.com/terms

www.centralsemi.com (001)