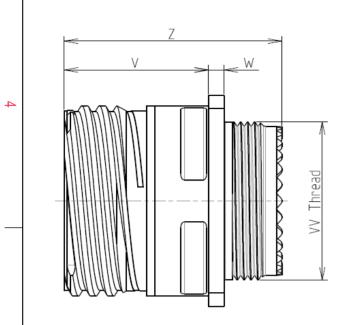

Ŧ	D D	п	m In the second se		0
				_	







LAYOUT SHOWN AS

Keying Shown as example

CHARACTERISTICS

BASIC SERIES:

SHELL SIZE : 13

PLATING : F = Nickel

Н

SHELL TYPE : Square Flange Receptacle

CONTACT TYPE : Standard Crimp Contact

ယ

-Standard : Based on MIL-DTL-38999 Series III

	-Shell Material	: Aluminium			
	-Shell Plating	: Nickel			
	-Insulator	: Thermoplastic			
	-Contacts	: Copper Alloy			
	-Seals & Grommet	: Silicon Elastomer			
N	-Contact Plating	: Gold over copper Alloy 0.8µm minimum			
	-Durability	: 500 Mating cycles			
	-Delivered with Souriau contacts and Accessories				
	-Temperature Range	: -65°C to +200°C			
	-Salt Spray	: 48 hours			
_	-Mass	: 16.09 g ± 10%			

8D 0

G

13

F

08

А

F

D

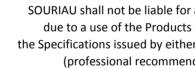
Р	3.25±0.2
	0.2020.2
PP	4.93±0.2
R1	23.01
R2	20.62
S	28.6±0.3
V	20.83+0/-1.25
W	2.1/2.5
Z	31.5 Max
VV THREAD	M18x1-6g


ORIENTATION : D

CONTACT TYPE : PIN(500 Matings)

Е

CONTACT LAYOUT : 13-08





ar NPRDS / PROJECT ar NPRDS / PROJECT Brown of the series ar NPRDS / PROJECT Brown of the series Brown of the series						
Image: Sexample 3 Sexample 3 <td>σ</td> <td></td> <td>Þ</td> <td></td> <td></td>	σ		Þ			
SEXAMPLE * any non-conformity or damage which does not comply with er of the Parties or by a third party idation, technical notice.) untry Jurisdiction & Control List FR Not Listed 3F08AD MOD N° CUSTOMER DRAWING um Receptacle 8D series ar NPRDS / PROJECT 859 J.COM This document is the property of SOURIAU it must not be reproduced or communicated without permission AU DRG N° SHEET F08AD-C 1/2					4	
s which does not comply with er of the Parties or by a third party indation, technical notice.) <u>untry Jurisdiction & Control List FR Not Listed</u> 3F08AD <u>MOD N°</u> <u>CUSTOMER DRAWING</u> um Receptacle 8D series ar NPRDS / PROJECT 859 J.COM This document is the property of SOURIAU it must not be reproduced or communicated without permission AU DRG N° SHEET 1/2 1	AS EXAMPLE				3	
CUSTOMER DRAWING um Receptacle 8D series ar NPRDS / PROJECT ars SSOURIAU This document is the property of SOURIAU SOURIAU it must not be reproduced or communicated without permission SHEET AU DRG N° SHEET 1/2	s which does not co er of the Parties or b idation, technical n untry Jurisd	mply with by a third part otice.) liction & Cont			2	
CUSTOMER DRAWING um Receptacle 8D series ar NPRDS / PROJECT ars SSOURIAU This document is the property of SOURIAU SOURIAU It must not be reproduced or communicated without permission SHEET AU DRG N° SHEET SF08AD-C						
	I.COM	Receptacle 8D series NPRDS / PROJECT 859 OM This document is the property of SOURIAU it must not be reproduced or communicated without permission DRG N° SHEET				
			A	1/2	J	

		۵	۳	m		0
		Contact Layout				Panel Cutout
4		$ \begin{array}{c} & & & \\ & & & \\ & & & \\ & & & \\ & $			٨	SQUARE FLANGE RECEPTACLE (TYPE 0) REAR MOUNTING
	Con posi II A E CC C C C E F G G C C	Uion D X-axis (mm) Y-axis (mm) A +.065 (1.65) +.157 (3.99) B +.170 (4.32) +.000 (0.00) C +.120 (3.05) 120 (3.05) D .000 (0.00) 170 (4.32) E 120 (3.05) 120 (3.05) 170 (4.32) +.000 (0.00) B 065 (1.65) +.157 (3.99)			~ _	
ى ك		mber of Size Service Contact Superseden ntacts contacts rating location 8 8 20 I All MS20051-8				Dim ØA ØAA R1 ØT
						SOURIAU shall not be liable for any due to a use of the Products whi the Specifications issued by either of (professional recommendati
22						Country FR PN: 8D013F
					A 14-10-20 ISS DATE Designed By:	16 First Release
_					TITLE SCALE NA	Aluminium General linear Tolerances:
					SOURIA	
		T	Ι		FORMAT A3	SOURIAU 8D013F0
	Н	G	F	E	D	C

