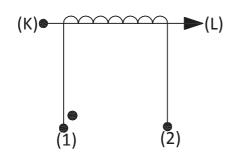


Product Type	Current Transformer
AMGIS Part Number	CT1010

### **SCHEMATIC:**





### **ELECTRICAL SPECIFICATION:**

Rated input current = 10Amps Primary to Secondary isolation = 2500VAC Operating Frequency = 50 / 60 HzTurns Ratio = 1:1000DC Resistance =  $41.80 \Omega$ 

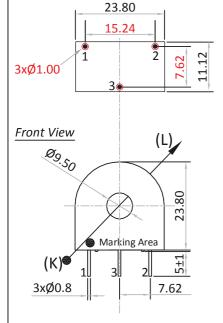
Output Voltage =  $1.0V @ 10A / 100\Omega, 0.0100W$ 

Io @ Vrms : 1.32V =  $386\mu$ Arms

Ratio Correction factor (RCF\*) = 1.01 @ 10% (Multiply current reading by this factor to compensate for transformer losses)

# <u>MECHANICAL SPECIFICATION</u>:

### Top View (Suggested Pad Layout)



All dimensions are in mm Linear dimensional tolerance ±0.2mm

Note : Un-Used pin  $\rightarrow$  #3

## OUTPUT RESPONSE vs INPUT CURRENT @ RATED BURDEN:

100Ω

0.10

Volt/Amp at rated Ip for different loads

500Ω

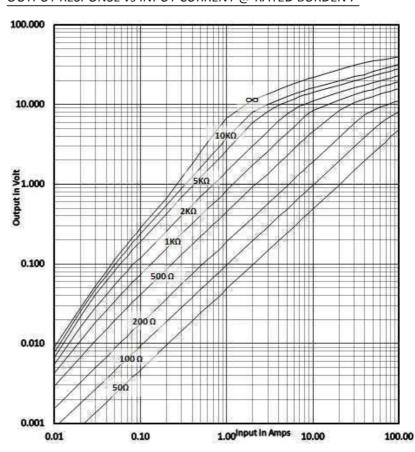
0.45

2000Ω

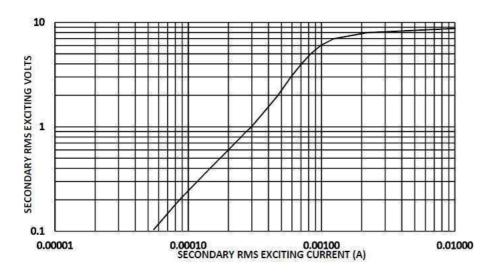
1.10

5000Ω

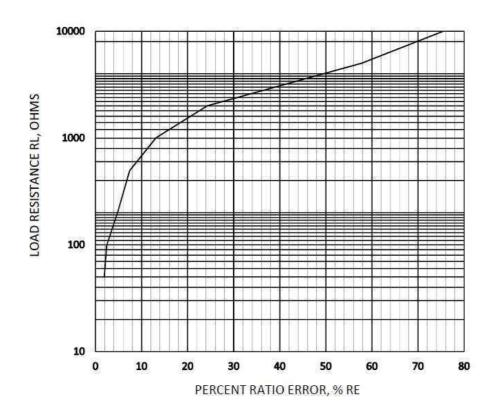
1.42



### TYPICAL EXCITATION CURVE:



# RATIO ERROR (%) vs RATED BURDEN @ INPUT CURRENT:



## TRAFO WEIGHT:

Approx. Weight = 0.0163 kg / pc

### MARKING INFORMATION:



Initial Issue	1	0	Balaji. R	18-Nov'2015
Changes	Issue	Rev	Initial	Date