TE Internal #: 2170359-1

RJ45 Connectors, RJ45, Multiple Ports, 1 x 4, RJ Type Jacks &


Plugs, Standard Connector Contact Density, Jack, Shielded, Cat 5,

Inverted - Latch Up

View on TE.com >



Connectors > Modular Jacks & Plugs > RJ45 Connectors



Modular Jack & Plug Interface Type: RJ45

Port Configuration: Multiple Ports

Port Matrix Configuration: 1 x 4

Modular Jacks & Plugs Products: RJ Type Jacks & Plugs

Connector Contact Density: Standard

Features

Product Type Features

Connector Product Type	Connector Assembly
Modular Jack & Plug Interface Type	RJ45
Modular Jacks & Plugs Products	RJ Type Jacks & Plugs
Modular Connector Style	Jack
Grounding Options	PCB and Panel Ground
Connector & Contact Terminates To	Printed Circuit Board

Configuration Features

Status Indicator Type	None
Number of PCB Ground Tabs	2
Number of Panel Ground Tabs	12
Multiple Port Configuration	Ganged
Port Configuration	Multiple Ports
Port Matrix Configuration	1 x 4
Connector Contact Density	Standard
Number of Positions	8
Number of Loaded Positions	8
PCB Mount Orientation	Right Angle

Body Features

PCB Ground Tab Location	-3.43 mm[135 in]
-------------------------	------------------



Shield Plating Material	Tin over Copper
Shield Material	Copper Zinc Alloy
Modular Jack Latch Orientation	Inverted - Latch Up
Connector Profile	Standard
Contact Features	
Contact Underplating Material	Nickel
PCB Contact Termination Area Plating Material	Tin
Contact Current Rating (Max)	1.5 A
Contact Mating Area Plating Material	Gold
Contact Base Material	Phosphor Bronze
Contact Mating Area Plating Material Thickness	1.27 μm[50 μin]
Termination Features	
Termination Method to Printed Circuit Board	Through Hole - Solder
Termination Post & Tail Length	2.54 mm[.1 in]
Mechanical Attachment	
Panel Mount Feature	Without
Connector Mounting Type	Panel Mount
Connector Mounting Type Housing Features	Panel Mount
	Panel Mount Side
Housing Features	
Housing Features Mating Entry Location	Side
Housing Features Mating Entry Location Centerline (Pitch)	Side 1.02 mm[.04 in]
Housing Features Mating Entry Location Centerline (Pitch) Housing Color	Side 1.02 mm[.04 in] Black
Housing Features Mating Entry Location Centerline (Pitch) Housing Color Housing Material	Side 1.02 mm[.04 in] Black
Housing Features Mating Entry Location Centerline (Pitch) Housing Color Housing Material Dimensions	Side 1.02 mm[.04 in] Black High Temperature Thermoplastic
Housing Features Mating Entry Location Centerline (Pitch) Housing Color Housing Material Dimensions Connector Height	Side 1.02 mm[.04 in] Black High Temperature Thermoplastic
Housing Features Mating Entry Location Centerline (Pitch) Housing Color Housing Material Dimensions Connector Height Usage Conditions	Side 1.02 mm[.04 in] Black High Temperature Thermoplastic 13.35 mm[.525 in]
Housing Features Mating Entry Location Centerline (Pitch) Housing Color Housing Material Dimensions Connector Height Usage Conditions Operating Temperature Range	Side 1.02 mm[.04 in] Black High Temperature Thermoplastic 13.35 mm[.525 in]
Housing Features Mating Entry Location Centerline (Pitch) Housing Color Housing Material Dimensions Connector Height Usage Conditions Operating Temperature Range Operation/Application	Side 1.02 mm[.04 in] Black High Temperature Thermoplastic 13.35 mm[.525 in] -40 - 85 °C[-40 - 185 °F]
Housing Features Mating Entry Location Centerline (Pitch) Housing Color Housing Material Dimensions Connector Height Usage Conditions Operating Temperature Range Operation/Application Shielded	Side 1.02 mm[.04 in] Black High Temperature Thermoplastic 13.35 mm[.525 in] -40 - 85 °C[-40 - 185 °F] Yes
Housing Features Mating Entry Location Centerline (Pitch) Housing Color Housing Material Dimensions Connector Height Usage Conditions Operating Temperature Range Operation/Application Shielded Circuit Application	Side 1.02 mm[.04 in] Black High Temperature Thermoplastic 13.35 mm[.525 in] -40 - 85 °C[-40 - 185 °F] Yes



Packaging Features

Packaging Quantity	128
Packaging Method	Box & Tray, Tray
Other	
Modular Jacks & Plugs Comment	Recommended applications: Fast Ethernet, 10Base-T Ethernet, and 10/100 Base-T Ethernet (Cat 5 on two pair 1/2, 3/6).

Product Compliance

For compliance documentation, visit the product page on TE.com>

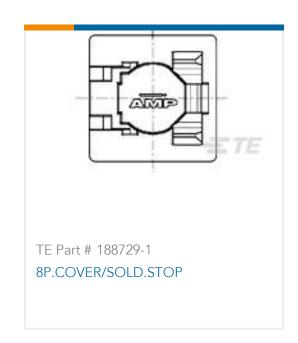
EU RoHS Directive 2011/65/EU	Compliant
EU ELV Directive 2000/53/EC	Compliant
China RoHS 2 Directive MIIT Order No 32, 2016	No Restricted Materials Above Threshold
EU REACH Regulation (EC) No. 1907/2006	Current ECHA Candidate List: JUNE 2023 (235) Candidate List Declared Against: JAN 2023 (233) Does not contain REACH SVHC
Halogen Content	Low Halogen - Br, Cl, F, I < 900 ppm per homogenous material. Also BFR/CFR/PVC Free
Solder Process Capability	Reflow solder capable to 260°C

Product Compliance Disclaimer

This information is provided based on reasonable inquiry of our suppliers and represents our current actual knowledge based on the information they provided. This information is subject to change. The part numbers that TE has identified as EU RoHS compliant have a maximum concentration of 0.1% by weight in homogenous materials for lead, hexavalent chromium, mercury, PBB, PBDE, DBP, BBP, DEHP, DIBP, and 0.01% for cadmium, or qualify for an exemption to these limits as defined in the Annexes of Directive 2011/65/EU (RoHS2). Finished electrical and electronic equipment products will be CE marked as required by Directive 2011/65/EU. Components may not be CE marked. Additionally, the part numbers that TE has identified as EU ELV compliant have a maximum concentration of 0.1% by weight in homogenous materials for lead, hexavalent chromium, and mercury, and 0.01% for cadmium, or qualify for an exemption to these limits as defined in the Annexes of Directive 2000/53/EC (ELV). Regarding the REACH Regulation, the information TE provides on SVHC in articles for this part number is based on the latest European Chemicals Agency (ECHA) 'Guidance on requirements for substances in articles' posted at this URL: https://echa.europa.eu/guidance-documents/guidance-on-reach

Compatible Parts

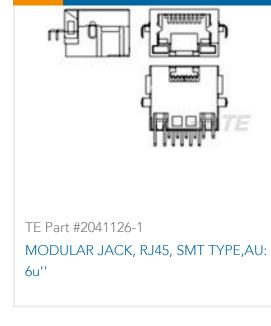




Customers Also Bought


















Documents

Product Drawings

INV MJ,1X4,PNL GRD

English

CAD Files

3D PDF

3D

Customer View Model

ENG_CVM_CVM_2170359-1_1.2d_dxf.zip

English

Customer View Model

ENG_CVM_CVM_2170359-1_1.3d_igs.zip

English

Customer View Model

ENG_CVM_CVM_2170359-1_1.3d_stp.zip

English

By downloading the CAD file I accept and agree to the **Terms and Conditions** of use

RJ45 Connectors, RJ45, Multiple Ports, 1 x 4, RJ Type Jacks & Plugs, Standard Connector Contact Density, Jack, Shielded, Cat 5, Inverted - Latch Up



Product Specifications

Application Specification

English

Product Environmental Compliance

Product Compliance

English

Product Compliance

English