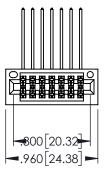
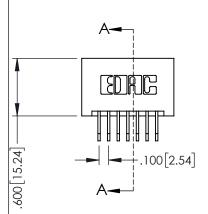
Contact Dimensions: 558-90 Degree Bend (Code 541 Contacts) See Sheet 2 for Contact Code 555, 556, 558, 559, 560 Dimensions



1





345/395 SERIES CARD EDGE CONNECTOR PART NUMBER: 395-014-558-201

YOUR CONNECTION TO QUALITY & SERVICE

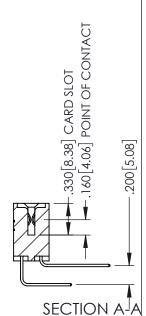
| | CHECKED: | DATE: | |
|---|--------------------------------|---------|-------|
| | SCALE: 1:1 | SHEET 1 | OF 2 |
|) | DRAWING NUMBER 345-ENG-MASTER | | ISSUE |
| | | | 1 |
| | | | |

ACAD REFERENCE NO. 345-ENG-MASTER

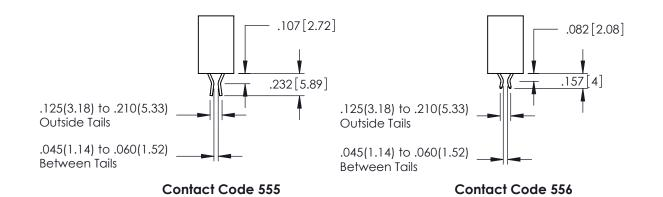
DRAWN: R.STA.MONICA DATE:MAY.16/2017

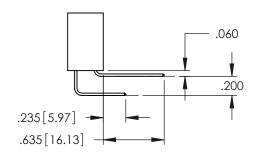
INSULATOR MATERIAL: THERMOPLASTIC PBT BLACK, UL 94V-0 CONTACT MATERIAL; COPPER TIN ALLOY

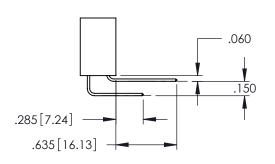
CONTACT PLATING: GOLD ON THE MATING AREA, TIN PLATING ON THE CONTACT TAILS, NICKEL UNDERPLATE

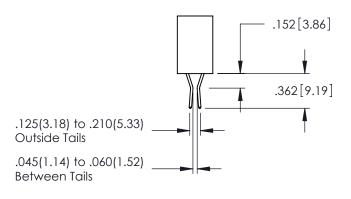












Contact Code 558

Contact Code 559

Contact Code 560

INSULATOR MATERIAL: THERMOPLASTIC POLYESTER, UL 94V-0

DAP MATERIAL AVAILABLE UPON REQUEST

CONTACT MATERIAL; COPPER ALLOY CONTACT PLATING: GOLD ON THE MATING AREA, TIN PLATING ON THE CONTACT TAILS, NICKEL UNDERPLATE

345/395 SERIES CARD EDGE CONNECTOR CONTACT CODE 555,556,558,559,560 DIMENSIONS

YOUR CONNECTION TO QUALITY & SERVICE

| | ACAD REFERENCE NO. 345-ENG-MASTER | | | |
|---|-----------------------------------|--------------------------|--|--|
| | DRAWN: R.STA.MONICA | DATE: MAY.16/2017 | | |
| | CHECKED: | DATE: | | |
| | SCALE: 1:1 | SHEET 2 OF 2 | | |
| D | DRAWING NUMBER | ISSUE | | |

345-ENG-MASTER