## **SMT Power Inductors**

Molded Power Inductor - PA5448.XXXNLT and PM5448.XXXNLT



















**Prootprint:** 9.2mm x 8.5mm Max **@ Current Rating:** up to 30A

Inductance Range: 0.22uH to 15uH

## High current, low DCR, and high efficiency

High reliability

Minimized acoustic noise and minimized leakage flux noise

Available in Commercial (PA5448) and automotive

(PM5448) grades

Electrical Specifications @ 25°C – Operating Temperature –per below							
Part Number <sup>6,7</sup>		☐ Inductance	Rated³ Current	D Resis	Saturation <sup>2</sup> Current		
Commerical	Automotive	100KHz, 1.0V	TYP.	TYP. MAX.		TYP.	
(-40°C to 125°C)	(-55°C to 155°C)	uH±20%	Α	$m\Omega$	$m\Omega$	A	
PA5448.221NLT	PM5448.221NLT	0.22	30.0	1.6	1.84	35	
PA5448.331NLT	PM5448.331NLT	0.33	28.0	2.2	2.53	28	
PA5448.471NLT	PM5448.471NLT	0.47	25.0	2.7	3.1	24	
PA5448.681NLT	PM5448.681NLT	0.68	22.0	3.9	4.5	20	
PA5448.821NLT	PM5448.821NLT	0.82	20.0	4.8	5.5	18	
PA5448.102NLT	PM5448.102NLT	1.00	18.0	5.9	6.8	16	
PA5448.152NLT	PM5448.152NLT	1.50	15.5	7.5	8.6	14.5	
PA5448.222NLT	PM5448.222NLT	2.20	13.0	12.5	14.4	12	
PA5448.332NLT	PM5448.332NLT	3.30	11.0	18.5	21.3	11.5	
PA5448.472NLT	PM5448.472NLT	4.70	9.0	27	31	8	
PA5448.562NLT	PM5448.562NLT	5.60	7.5	31	35.7	7.5	
PA5448.682NLT	PM5448.682NLT	6.80	7.0	34	39.1	7	
PA5448.822NLT	PM5448.822NLT	8.20	6.2	45	51.8	6.4	
PA5448.103NLT	PM5448.103NLT	10.0	5.7	51	58.7	5.9	
PA5448.153NLT	PM5448.153NLT	15.0	4.7	87	100	4.9	

## **SMT Power Inductors**

Molded Power Inductor - PA5448.XXXNLT and PM5448.XXXNLT



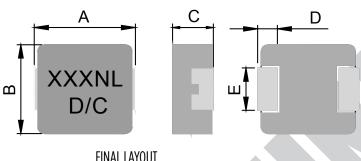
#### Notes:

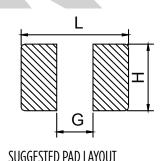
- Actual temperature of the component during system operation (ambient plus 1. temperature rise) must be within the standard operating range.
- 2. The saturation current is the current at which the initial inductance drops by approximately 30% at the stated ambient temperature. The maximum allowable drop at this stated current is 40% of the initial inductance. This current is determined by placing the component in the specified ambient environment and applying a short duration pulse current (to eliminate self-heating effect) to the component.
- 3. The rated current is the DC current required to raise the component temperature by approximately 40°C. Take note that the components' performanc varies depending on the system condition. It is suggested that the component be tested at the system level, to verify the temperature rise of the component during system operation.
- The part temperature (ambient+temp rise) should not exceed the maximum

- temperature under worst case operating conditions. Circuit design, PCB trace size and thickness, airflow and other cooling provisions all affect the part temperature. Part temperature should be verified in the end application.
- 5. Parts shown in bold are standard catalog parts and are available through sample stock and distribution. Parts in lighter font are available but are not necessarily held in sample stock or distribution and lead times may be longer. Please contact Pulse for availablity.
- 6. The PM5448.XXXNLT is AEC-Q200 qualified and has full automotive IATF16949 certification. The PM5448.XXXNLT mechanical dimensions are 100% tested in production but do not necessarily meet a product capability index (Cpk) >1.33 and therefore may not strictly conform to PPAP.
- 7. Special Characteristics 🔘

## **Mechanical**

### PA5448/PM5448



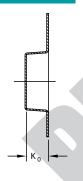


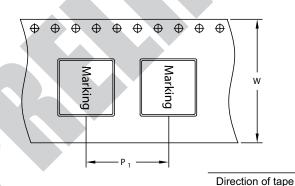
	FINAL LAYUU

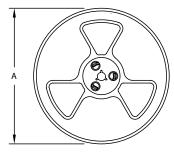
Series	A	В	C	D	E	L	G	Н
PA5448/PM5448	8.8±0.4	8.2±0.3	2.8±0.2	1.4±0.3	5.0±0.3	9.5	4.0	5.5

All Dimensions in mm.

### **TAPE & REEL INFO**







	Н	
L	ļ	J
_	G	_

SURFACE MOUNTING TYPE, REEL/TAPE LIST								
	REEL SIZE (mm) TAPE SIZE (mm)					QTY		
	А	G	P <sub>1</sub>	W	K <sub>o</sub>	PCS/REEL		
PA5448/PM5448	Ø330	16.4	16	24	3.5	800		

# **SMT Power Inductors**

Molded Power Inductor - PA5448.XXXNLT and PM5448.XXXNLT





For More Information	1)				
Pulse Worldwide Headquarters 15255 Innovation Drive Ste 100 San Diego, CA 92128 U.S.A.	Pulse Europe Pulse Electronics GmbH Am Rottland 12 58540 Meinerzhagen Germany	Pulse China Headquarters Pulse Electronics (ShenZhen) CO., LTD D708, Shenzhen Academy of Aerospace Technology, The 10th Keji South Road, Nanshan District, Shenzhen, P.R. China 518057	Pulse North China Room 2704/2705 Super Ocean Finance Ctr. 2067 Yan An Road West Shanghai 200336 China	Pulse South Asia 3 Fraser Street 0428 DUO Tower Singapore 189352	Pulse North Asia 1F., No.111 Xiyuan Rd Zhongli City Taoyuan City 32057 Taiwan (R.O.C)
Tel: 858 674 8100 Fax: 858 674 8262	Tel: 49 2354 777 100 Fax: 49 2354 777 168	Tel: 86 755 33966678 Fax: 86 755 33966700	Tel: 86 21 62787060 Fax: 86 2162786973	Tel: 65 6287 8998 Fax: 65 6280 0080	Tel: 886 3 4356768 Fax: 886 3 4356820

Performance warranty of products offered on this data sheet is limited to the parameters specified. Data is subject to change without notice. Other brand and product names mentioned herein may be trademarks or registered trademarks of their respective owners. © Copyright, 2019. Pulse Electronics, Inc. All rights reserved.