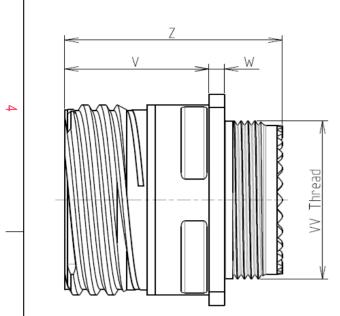
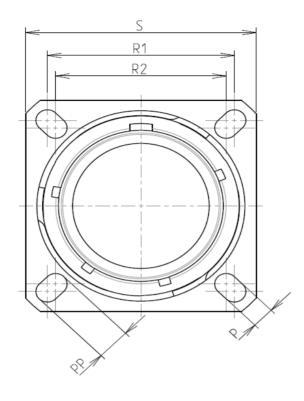
<b> </b>	G	П	m	D	0







Keying Shown as example

## CHARACTERISTICS

ω

 $\sim$ 


-Mass

-Standard : Based on MIL-DTL-38999 Series III

_	
-Shell Material	: Stainless Steel
-Shell Plating	: Nickel
-Insulator	: Thermoplastic
-Contacts	: Copper Alloy
-Seals & Grommet	: Silicon Elastomer
-Contact Plating	: Gold over copper Alloy $0.8 \mu m$ minimum
-Durability	: 500 Mating cycles
-Delivered with Souriau	contacts and Accessories
-Temperature Range	- 65°C to +200°C
-Salt Spray	: 500 hours

: 29.44 g ± 10%

Connector dimension						
Dim	Nominal					
Р	3.25±0.2					
PP	4.93±0.2					
R1	20.62					
R2	18.26					
S	26.2±0.3					
V	20.83+0/-1.25					
W	2.1/2.5					
Z	31.5 Max					
VV THREAD	M15x1-6g					



BASIC SERIES:	8D 0	-	11	S	99	A	E		SCALE	-	$\square \oplus$	Genera Tolera	ances:
SHELL TYPE : Square Flange CONTACT TYPE : Standard	Crimp Contact							ORIENTATION : E	SOURI	ΔΠ	vww		
SHELL SIZE : 11								CONTACT TYPE : PIN(500 Matings)	5001			.5001	
PLATING : S = Nickel								CONTACT LAYOUT : 11-99	FORMAT A3			SOU 8D0	RIAU )11S9
Н	G					F		E	D		С		

0		σ		A			
					4		
LAY	YOUT SHOWN AS EX	AMPLE			3		
due to a use the Specifications (professi	not be liable for any of the Products which issued by either of t onal recommendation Country FR	ch does not co che Parties or on, technical r Juris	omply with by a third party		2		
F	PN: 8D011S	99AE					
rst Release							
Latest modificatio Date:	on - by			MOD N°			
Stainless Steel Receptacle 8D series							
$] \bigoplus$	General linear Tolerances: ±		NPRDS / PROJECT <b>859</b>		1		
WWW.SOURIAU.COM This document is the property of SOURIAU   it must not be reproduced or communicated without permission							
	SOURIAU 8D011S9		1	SHEET			
С		B B		A			

		۵	н п	m		0
		Contact Layout				Panel Cutout
4	-×	$ \begin{array}{c} & & & \\ & & & & \\ & & & \\ & & & & \\ & & & & \\ & & & & \\ & & & & \\ & & & & \\ & & & & \\ & & & & \\ & & & & \\ & & & & \\ & & & & \\ & & & & \\ & & & & \\ & & & & \\ & & & & \\ & & & & \\ & & & & \\ & & $			Å	SQUARE FLANGE RECEPTACLE (TYPE 0) REAR MOUNTING
	Conte positi ID A B C C C C C C D E F G Shell Arrangement Numb size no.	(mm)   (mm)     +.065 (1.65)   +.113 (2.87)     +.130 (3.30)   +.000 (0.00)     +.065 (1.65)  113 (2.87)    065 (1.65)  113 (2.87)    065 (1.65)   +.113 (2.87)    065 (1.65)   +.113 (2.87)    065 (1.65)   +.000 (0.00)    065 (1.65)   +.000 (0.00)    065 (1.65)   +.000 (0.00)    065 (1.65)   Supersedes	]		~ ~	
ω	11 -99 7		]			Dim ØA ØAA R1 ØT
	9					SOURIAU shall not be liable for any due to a use of the Products whi the Specifications issued by either of (professional recommendati
N						Country FR
					A 07-10-20	PN: 8D011S
					ISS DATE Designed By:	
					TITLE	Stainless Ste
<b>_</b>					SCALE NA	General linear Tolerances: ±
					SOURIA	
					FORMAT A3	SOURIAU 8D011S9
	Н	G	F	E	D	C

