

CKB.015.NLMA

SUMMARY

Wires

Low voltage 10 Fluidic 1

Series 2P

Termination type Female crimp

IP rating 50

AWG wire size 0.00 - 0.00

Cable Ø 0.00 - 0.00 mm

Status Active

Matching parts CAB.015.NLC.C92A



Image is for illustrative purpose only

Download

Request a quote

Catalog

TECHNICAL DETAILS

Mechanics

Shell Style/Model CK*: Fixed receptacle with two nuts (back panel mounting)

Keying 3 keys (alpha=0, gamma=60; Plug: male contacts; Receptacle: female contacts)

Housing Material PSU (Polysulfone), black

Weight 8.65 g

Performance

Configuration 2P.015: 1 Fluidic, 10 Low V.
Insulator L: PEEK for solder contacts

Rated Current 5 Amps

Specifications

Test voltage (kV rms) Contact-contact: 1.15

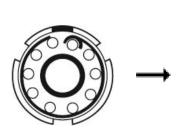
Air clearance min.: 0.9 mm Creepage distance min.: 0.9 mm

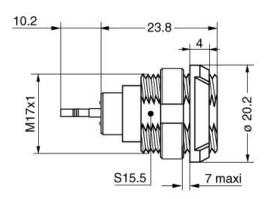
Others

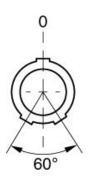
Endurance (Shell): >1000 mating cycles Temp (min / max): -50°C / +150°C

LEMO products and services are provided "as is". LEMO makes no warranties or representations with regard to LEMO product & services or use of them, express, implied or statutory, including for accuracy, completeness, or security. The user is fully responsible for his products and applications using LEMO components.

DRAWINGS







Dimensions

	N	a
mm.	23.8	10.2
in.	0,94	0,40

RECOMMENDED BY LEMO

Tools

Crimp Tool: DPC.91.701.V

Crimp settings: AWG/Selector = 22-24-26/6-5-5

Positionner: DCE.91.072.BVM
Extractor: DCC.07.04B.LAG
Replacement contact: EGG.2B.655.ZZM

LEMO products and services are provided "as is". LEMO makes no warranties or representations with regard to LEMO product & services or use of them, express, implied or statutory, including for accuracy, completeness, or security. The user is fully responsible for his products and applications using LEMO components.