3SU1100-0AB40-3FA0

Data sheet



Pushbutton, 22 mm, round, plastic, green, pushbutton, flat, momentary contact type, with holder 1 NO+1 NC, spring-type terminal,

product brand name	SIRIUS ACT
product designation	Pushbuttons
design of the product	Complete unit
product type designation	3SU1
product line	Plastic, black, 22 mm
manufacturer's article number	
 of supplied contact module at position 1 	3SU1400-1AA10-3FA0
of the supplied holder	3SU1550-0AA10-0AA0
of the supplied actuator	3SU1000-0AB40-0AA0
number of command points	1
Actuator	
design of the actuating element	Button, flat
principle of operation of the actuating element	momentary contact type
product extension optional light source	No
color of the actuating element	green
material of the actuating element	plastic
shape of the actuating element	round
outer diameter of the actuating element	29.45 mm
number of contact modules	1
Front ring	
product component front ring	Yes
design of the front ring	Standard
material of the front ring	plastic
color of the front ring	black
Holder	
material of the holder	Plastic
Display	
number of LED modules	0
General technical data	
product function positive opening	Yes
product component light source	No
insulation voltage rated value	500 V
degree of pollution	3
type of voltage of the operating voltage	AC/DC
surge voltage resistance rated value	6 kV
protection class IP	IP66, IP67, IP69(IP69K)
of the terminal	IP20
degree of protection NEMA rating	1, 2, 3, 3R, 4, 4X, 12, 13
shock resistance	

according to IEC 60068-2-27	sinusoidal half-wave 15g / 11 ms		
 for railway applications according to EN 61373 	Category 1, Class B		
vibration resistance			
according to IEC 60068-2-6	10 500 Hz: 5g		
 for railway applications according to EN 61373 	Category 1, Class B		
operating frequency maximum	3 600 1/h		
mechanical service life (switching cycles) typical	10 000 000		
electrical endurance (switching cycles) typical	10 000 000		
thermal current	10 A		
reference code according to IEC 81346-2	S		
continuous current of the C characteristic MCB	10 A; for a short-circuit current smaller than 400 A		
continuous current of the quick DIAZED fuse link	10 A		
continuous current of the DIAZED fuse link gG	10 A		
Substance Prohibitance (Date)	10/01/2014		
operating voltage			
• at AC			
— at 50 Hz rated value	5 500 V		
— at 60 Hz rated value	5 500 V		
at DC rated value	5 500 V		
Power Electronics			
contact reliability	One maloperation per 100 million (17 V, 5 mA), one	maloneration per 10	
Contact Tollability	million (5 V, 1 mA)	maioperation per 10	
Auxiliary circuit			
design of the contact of auxiliary contacts	Silver alloy		
number of NC contacts for auxiliary contacts	1		
number of NO contacts for auxiliary contacts	1		
Connections/ Terminals		_	
	anring loaded terminals		
type of electrical connection	spring-loaded terminals		
of modules and accessories	Spring-type terminal		
type of connectable conductor cross-sections	0x (0.0F 4.F mm²)		
solid without core end processing finally stranged with core and processing	2x (0.25 1.5 mm²)		
finely stranded with core end processing	2x (0.25 0.75 mm²)		
finely stranded without core end processing	2x (0.25 1.5 mm²)		
at AWG cables	2x (24 16)		
tightening torque of the screws in the bracket	1 1.2 N·m		
Ambient conditions			
ambient temperature			
 during operation 	-25 +70 °C		
during storage	-40 +80 °C		
environmental category during operation according to IEC 60721	3M6, 3S2, 3B2, 3C3, 3K6 (with relative air humidity of 10 95%, no condensation in operation permitted for all devices behind front panel)		
	condensation in operation permitted for all devices	bening from paner)	
Installation/ mounting/ dimensions			
fastening method	front plate mounting		
of modules and accessories	Front plate mounting		
height	40 mm		
width	30 mm		
shape of the installation opening	round		
mounting diameter	22.3 mm		
positive tolerance of installation diameter	0.4 mm		
mounting height	11 mm		
installation width	29.5 mm		
installation depth	71.7 mm		
Certificates/ approvals			
General Product Approval		Declaration of Conformity	



Confirmation







Declaration of Conformity

Test Certificates

Marine / Shipping



Special Test Certificate

Type Test Certificates/Test Report







Marine / Shipping

other





Confirmation

Environmental Confirmations

Further information

Information- and Downloadcenter (Catalogs, Brochures,...)

https://www.siemens.com/ic10

Industry Mall (Online ordering system)

https://mall.industry.siemens.com/mall/en/en/Catalog/product?mlfb=3SU1100-0AB40-3FA0

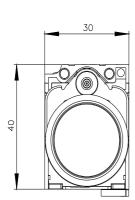
Cax online generator

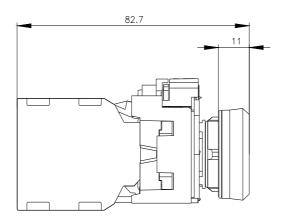
http://support.automation.siemens.com/WW/CAXorder/default.aspx?lang=en&mlfb=3SU1100-0AB40-3FA0

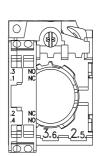
Service&Support (Manuals, Certificates, Characteristics, FAQs,...)

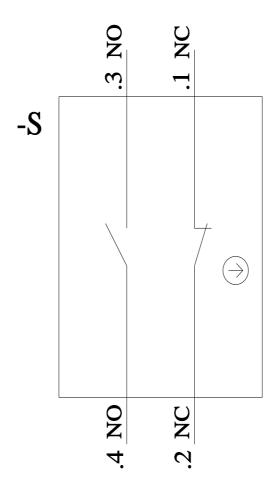
https://support.industry.siemens.com/cs/ww/en/ps/3SU1100-0AB40-3FA0

Image database (product images, 2D dimension drawings, 3D models, device circuit diagrams, EPLAN macros, ...) http://www.automation.siemens.com/bilddb/cax de.aspx?mlfb=3SU1100-0AB40-3FA0&lang=en









last modified: 1/26/2022 🖸