1-stage filter for 3-phase systems







Case 4C-50

See below:

Approvals and Compliances

Description

- Terminals for three phases and ground
- 1 stage
- Very high attenuation
- Industrial or low leakage current versions

Unique Selling Proposition

- Compact design with small footprint
- Single-stage filter for high efficiency
- Light weight design
- Wide temperature range

Applications

- Voltage rating 520 VAC for world wide acceptance
- Protection against interference voltage from the mains
- Especially designed for industrial applications such as: Frequency Converters, Stepper Motor Drives, UPS-Systems, Inverters
- Variants Machine Safety suitable for machine applications according to IEC 60204-1
- Suitable for use in equipment according to IEC/UL 62368-1

Weblinks

pdf data sheet, html datasheet, General Product Information, Approvals, Distributor-Stock-Check, Detailed request for product, Microsite

Technical Data
Rated Current

Rated Current	16 - 230A
Rated voltage	300/520 VAC, 50/60 Hz
Approval for	16 - 230 A @ 50 °C / 300/520 VAC; 50/60 Hz
Overload Current	1.5 x Ir for 1 minute, per hour
Dielectric Strength	> 2.25 kVDC between L-L > 2.75 kVDC between L-PE
	Test voltage 2 sec
	between > 2.75 kVDC L-PE Test voltage 2 sec/50 Hz
Number of Filter Stages	1-stage
Weight	0.9 - 4 kg
Material: Housing	Metal
Sealing Compound	UL 94V-0

Mounting	Screw-on mounting on chassis
Terminal	Screw clamps
Operating Temperature	-40 °C to 100 °C
Climatic Category	40/100/21 acc. to IEC 60068-1
Degree of Protection	IP20 acc. to IEC 60529
Protection Class	Suitable for appliances with protection class I acc. to IEC 61140
MTBF	> 200'000h acc. to MIL-HB-217 F

Approvals and Compliances

Detailed information on product approvals, code requirements, usage instructions and detailed test conditions can be looked up in Details about Approvals

SCHURTER products are designed for use in industrial environments. They have approvals from independent testing bodies according to national and international standards. Products with specific characteristics and requirements such as required in the automotive sector according to IATF 16949, medical technology according to ISO 13485 or in the aerospace industry can be offered exclusively with customer-specific, individual agreements by SCHURTER.

Approvals

The approval mark is used by the testing authorities to certify compliance with the safety requirements placed on electronic products. Approval Reference Type: FMAC NEO

Approval Logo	Certificates	Certification Body	Description
1 0	VDE Approvals	VDE	Certificate Number: 40049000
c FU °us	UL Approvals	UL	UR File Number: E72928

Product standards

Product standards that are referenced

Organization	Design	Standard	Description
<u>IEC</u>	Designed according to	IEC 60939	Passive filters for suppressing electromagnetic interference
(I)	Designed according to	UL 1283	Electromagnetic interference filters

Application standards

Application standards where the product can be used

Organization	Design	Standard	Description
<u>IEC</u>	Suitable for applications acc.	IEC/UL 62368-1	Audio/video, information and communication technology equipment - Part 1: Safety requirements

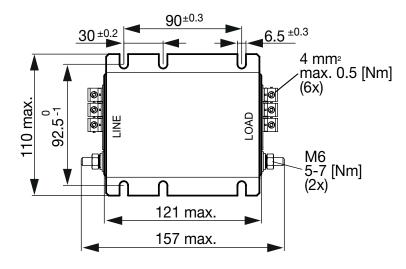
Compliances

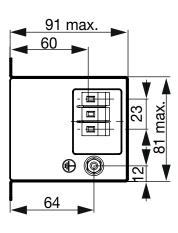
The product complies with following Guide Lines

Identification	Details	Initiator	Description
C€	CE declaration of conformity	SCHURTER AG	The CE marking declares that the product complies with the applicable requirements laid down in the harmonisation of Community legislation on its affixing in accordance with EU Regulation 765/2008.
UK CA	UKCA declaration of conformity	SCHURTER AG	The UKCA marking declares that the product complies with the applicable requirements laid down in the British Amendment of Regulation (EC) 765/2008.
RoHS	RoHS	SCHURTER AG	Directive RoHS 2011/65/EU, Amendment (EU) 2015/863
©	China RoHS	SCHURTER AG	The law SJ / T 11363-2006 (China RoHS) has been in force since 1 March 2007. It is similar to the EU directive RoHS.
REACH	REACH	SCHURTER AG	On 1 June 2007, Regulation (EC) No 1907/2006 on the Registration, Evaluation, Authorization and Restriction of Chemicals 1 (abbreviated as "REACH") entered into force.

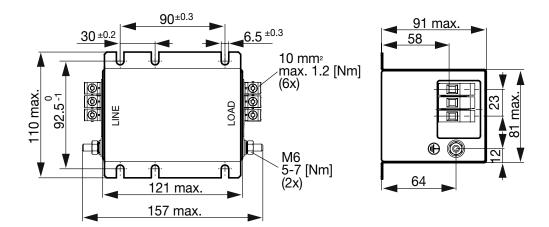
Dimension [mm]

Case 5A-4

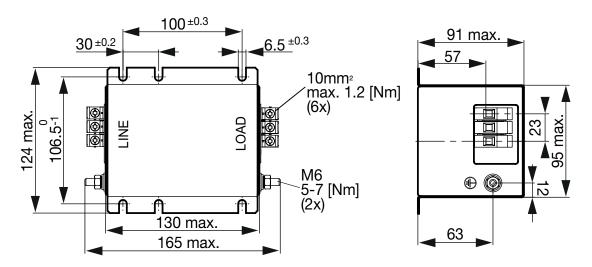




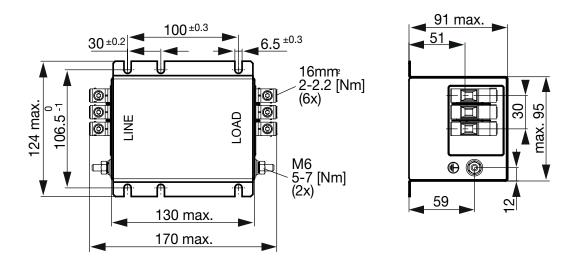
Case 5A-10



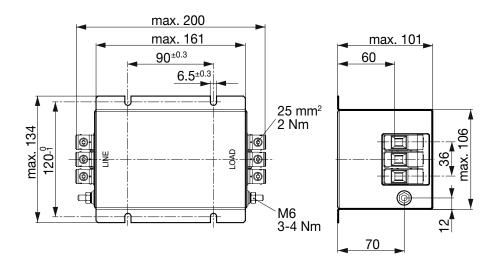
Case 5B-10



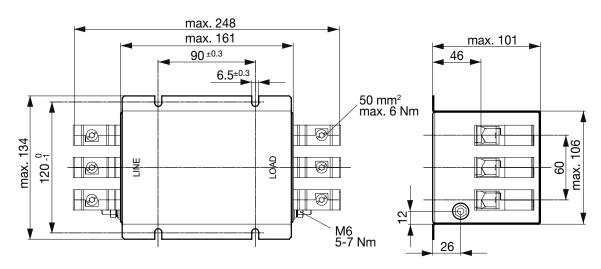
Case 5B-16



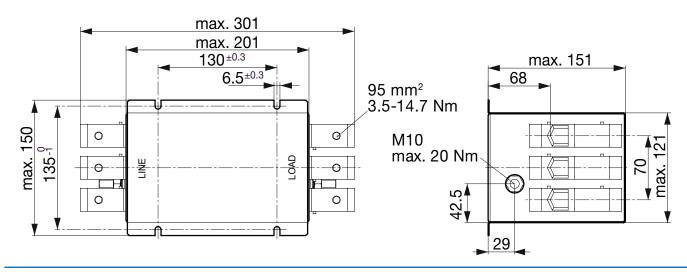
Case 4C-25



Case 4C-50

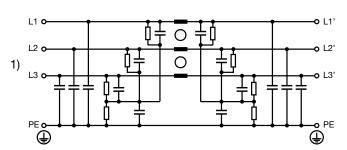


Case 4D

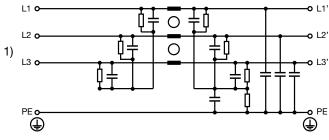


Diagrams

Industrial version



Low leakage current version



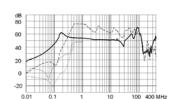
- - - - 50Ω differential mode ____

1) Line 1) Line

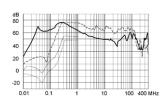
Attenuation Loss

Industrial version

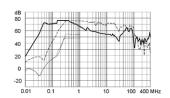
16 A



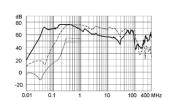
25 A



36 A

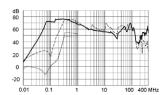


50 A

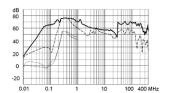


 50Ω common mode

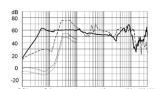
64 A



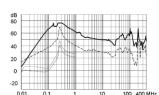
80 A



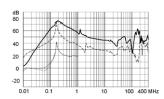
110 A



180 A

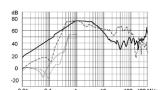


230 A

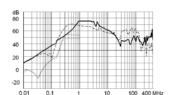


Low leakage current version

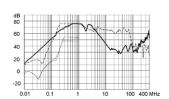
16 A



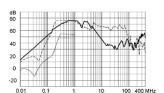
25 A



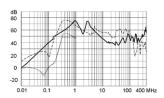
36 A



50 A



64 A



All Variants

Rated Current @ Ta 50°C [A]	Filter Type	Machine Safety	Tripped Power Dissipation [W]	Contact Resistance [mΩ]	Leakage Cur- rent [mA] @ 440V, 60Hz 1)	Weight [kg]	Screw clamps [mm2] 2)	Housing	Order Number	
16	Industrial version		1.6	6.2	10.5	0.9 kg	4	5A-4	3-104-580	
25	Industrial version		1.9	3	10.7	1.1 kg	10	5A-10	3-104-581	
36	Industrial version		3.2	2.4	10.7	1.2 kg	10	5B-10	3-104-582	
50	Industrial version		6	2.4	11.4	1.2 kg	10	5B-10	3-104-583	
64	Industrial version		3.7	0.9	11.4	1.3 kg	16	5B-16	3-104-584	
80	Industrial version		4	0.6	12.2	1.4 kg	25	4C-25	3-104-585	
110	Industrial version		4.9	0.4	12.2	2.5 kg	50	4C-50	3-104-586	
180	Industrial version		4.4	0.1	12.2	3 kg	95	4D	3-104-587	
230	Industrial version		5.8	0.1	13.1	4 kg	95	4D	3-104-588	
16	Low leakage current version		1.6	6.2	1.4	0.9 kg	4	5A-4	3-104-862	
25	Low leakage current version		1.9	3	3	1.1 kg	10	5A-10	3-104-841	
36	Low leakage current version		3.2	2.4	3	1.2 kg	10	5B-10	3-104-872	
50	Low leakage current version		6	2.4	3	1.2 kg	10	5B-10	3-104-873	
64	Low leakage current version		3.7	0.9	3	1.3 kg	16	5B-16	3-104-874	
16	Industrial version	•	1.6	6.2	10.5	0.9 kg	4	5A-4	3-138-283	
25	Industrial version	•	1.9	3	10.7	1.1 kg	10	5A-10	3-138-284	
36	Industrial version	•	3.2	2.4	10.7	1.2 kg	10	5B-10	3-138-285	
50	Industrial version	•	6	2.4	11.4	1.2 kg	10	5B-10	3-138-286	
64	Industrial version	•	3.7	0.9	11.4	1.3 kg	16	5B-16	3-138-287	
80	Industrial version	•	4	0.6	12.2	1.4 kg	25	4C-25	3-138-288	
110	Industrial version	•	4.9	0.4	12.2	2.5 kg	50	4C-50	3-138-289	
180	Industrial version	•	4.4	0.1	12.2	3 kg	95	4D	3-138-290	
230	Industrial version	•	5.8	0.1	13.1	4 kg	95	4D	3-138-291	
25	Low leakage current version	•	1.9	3	3	1.1 kg	10	5A-10	3-138-292	
16	Low leakage current version	•	1.6	6.2	1.4	0.9 kg	4	5A-4	3-138-293	
36	Low leakage current version	•	3.2	2.4	3	1.2 kg	10	5B-10	3-138-294	
50	Low leakage current version	•	6	2.4	3	1.2 kg	10	5B-10	3-138-296	
64	Low leakage current version	•	3.7	0.9	3	1.3 kg	16	5B-16	3-138-297	

Most Popular.

Rated Current @ Ta 50°C [A]	Filter Type	Machine Safety	Tripped Power Dissipation [W]	Contact Resistance [mΩ]	Leakage Cur- rent [mA] @ 440V,	Weight [kg]	Screw clamps [mm2] 2)	Housing	Order Number
					60Hz 1)				

A vailability for all products can be searched real-time: https://www.schurter.com/en/Stock-Check/Stock-Check-SCHURTER

- 1) Leakage current according IEC 60939-1
- 2) Maximum conductor cross section (wire gauge) to be used; a comparative table for AWG and mm² values can be found in the general product information https://www.schurter.com/en/FAQ#10

Packaging unit

1 Pcs