

www.lemo.com

CRB.M10.GLL.C92GZ

SUMMARY

Wires

Low voltage 10



Image is for illustrative purpose only

Series 2P

Termination type Female solder

IP rating 50

AWG wire size 30.00 - 22.00

Cable Ø 7.30 - 9.20 mm

Status active

Download

Request a quote

Catalog

TECHNICAL DETAILS

Mechanics

Shell Style/Model CR*: Free receptacle with cable collet and nut for fitting a bend relief

Keying 3 keys (alpha=0, gamma=60; Plug: male contacts; Receptacle: female contacts)

Housing Material PSU (Polysulfone), gray

Weight 11.39 g

Performance

Configuration 2P.M10: 10 Low V.

Insulator L: PEEK for solder contacts

Rated Current 8 Amps

Specifications

Contact Type: Solder

Contact Dia.: 0.9 mm (0.035in) Bucket Dia.: 0.8 mm (0.031in)

Test voltage (kV rms) Contact-contact: 1.45

Air clearance min.: 0.7 mm Creepage distance min.: 0.7 mm

Others

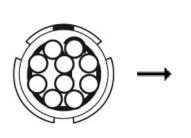
LEMO products and services are provided "as is". LEMO makes no warranties or representations with regard to LEMO product & services or use of them, express, implied or statutory, including for accuracy, completeness, or security. The user is fully responsible for his products and applications using LEMO components.

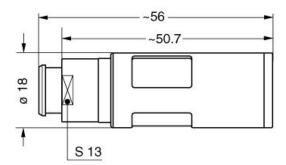
Endurance (Shell): >1000 mating cycles Temp (min / max): -50°C / +150°C

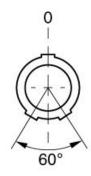
F ret (min): 150 N F ret (max): 250 N

Steam sterilization: 20 times

DRAWINGS







Dimensions

	A	L
mm.	18	56
in.	0,71	2,20

RECOMMENDED BY LEMO

Tools

Cables

110220	PVC	Black	

LEMO products and services are provided "as is". LEMO makes no warranties or representations with regard to LEMO product & services or use of them, express, implied or statutory, including for accuracy, completeness, or security. The user is fully responsible for his products and applications using LEMO components.